Kentucky High School Athletic Association

~Z.X.V.

To: Superintendent, Principal, and Athletic Director

From: Louis Stout, Commissioner Brigid L. DeVries, Executive Assistant Commission

Date: June 19, 2001

Subject: Review of 2000-2001 Title IX Forms

Enclosed please find a copy of a review of the 2000-2001 Title IX Forms, submitted by your school. A copy of this information must be included in your permanent Title IX file at your school. In addition, you may find an attachment with corrected copies of the forms submitted by your school personnel. Please review this information so the forms can be completed accurately in the future.

Also, KHSAA Audit Staff may have requested a re-submission of some of the 2000-200I Title IX forms or need additional information on your athletic programs. Please submit this information by the date requested if this is applicable.

Remember your permanent Title IX file at the school must be kept current with information pertaining to your athletics program. Copies of all KHSAA required documents should be part of this file and are subject to Open Records requests.

Should you need any further information, please do not hesitate to call anytime.

2280 Executive Drive Lexington, Kentucky 40505 (859) 299-5472 Fax (859) 293-5999

÷.,

KHSAA Form No. T65 4/23/01

Memo

To: KHSAA Member School Superintendents, Principals, and Athletic Directors

From: Louis Stout, Commissioner Brigid L. Devries, Executive Assistant Commissionner Junule Date: May ___, 2001

RE: 2001 Title IX Forms Submission

Reviewed By DAMAY C. REEVES 859-2884664 North Hardin School

The following is a status report regarding the required 2000 - 2001 Title IX submission of forms due in to the KHSAA office by April 15, 2001. Appropriate audit personnel have reviewed these forms and the following is a summary of this review.

1. Checklist of Forms properly submitted in a satisfactory manner:

Æ GE 19 (Annual Verification)
 Æ T-1 (Summary Program Chart 1)
 Æ T-2 (Summary Program Chart 2)
 Æ T-3 (Summary Program Chart 3)

☑ T-4 (Summary Program Chart 4)
 ☑ T-41 (Checklist – Overall Interscholastic Program)
 ☑ T-60 (Corrective Action Plan)
 ☑ T-63 (Interscholastic Survey Results)

II. Status

A. 12 2000 – 2001 Forms are satisfactory and no further information or action is necessary at this time.

B.
Errors have been noted with respect to the following forms and corrected copies are being returned to you for placement in your Title IX file to ensure proper submission in the future.

C. D The following forms were omitted and must be submitted by school representatives.

D. X Other Recommendation and Comments:


APR 1 6 2001



Title IX 2000-2001-

Athletics Audit

North Hardin High School





KENTUCKY HIGH SCHOOL ATHLETIC ASSOCIATION ANNUAL VERIFICATION OF TITLE IX PROCEDURES

(To be submitted by April 15, 2001 along with other required forms)

The Morth Harden High School, Godcliff (Name of High School) (City) _____, Kentucky

certifies to the Kentucky High School Athletic Association that the following is an accurate and true representation of the facts surrounding compliance with Title 20, U.S.C. Titles 1681-1688, et. Seq. (also known as Title IX)

I certify the following provisions in accordance with records at the school contained in the permanent Title IX file, and to the best of my knowledge have completed the following tasks. (All boxes must be checked)

Established a gender equity committee at the high school. (list committee personnel provide attachment if necessary)

II nocessary)		DI	Title
Name	Address	Phone	Inte
ERIC VOWLLS	801 J. Logsdon Pur	-y 270-351-3167	Principal
BULL DENNISON	V 4	/ *	Attletic Director
HAROLD TUCKER	ı	*4	Boy: Coaching Ref.
RENATA KUCHOL	AllCF U	Ą	Girls Coaching Rep
FRAID LOWERN	Central Office	270-769-8802	District Title 14 Resauce person
Judy Comple	4 SOI S. LOGSDON.	Plling 270-351-3/67	Courselor
Lobin Greanter		/ 1	Teacher - Parent

Scheduled a minimum of three meetings during the 2000-2001 school year on the following dates:

Sept. 19. 20		an	Conselvis.	offici	Conference	rom
 ARC 19 20.	00 7:70	am	4	4	۵ <u>ـ</u>	<u> </u>
 April 10 20	01 7:30	am.				

Designated the following person as the Title IX coordinator for the school:

Bic Dennison	Athletic	Orcetur	801 5. Logsdon	Plany, 270-752-3116
Name	Title		Address "	Phone

School personnel is continuing to make periodic reviews of the boys and girls athletics program reflected in the Corrective Action Plan.

In addition to the above information, the above referenced school maintains a complete permanent file relative to Title IX records including copies of the self-assessment audit, all corrective action plans, and other related materials.

Eric Vouela	Principal	410	, 20 <u>0]</u>
(School Authorized Signature)	Position (Principal, Designated Rep)	(Date)	
Lin Il Gran	(School Goard Chairperson)		
(Superintendent Signature)	(School Board Chairperson)		

(Send original copy to KHSAA - Maintain duplicate in Title IX school folder)

ACCOMMODATION OF INTERESTS AND ABILITIES

SUMMARY PROGRAM CHART 1

Participation Opportunities Test One

Program	Enrollment (1)	Percentage of Total Enrollment (3)	Number of Interscholastic Participants (double and triple count) (4)	Percent of Total Participation (5)
GIRLS	1047	52%	258	38%
BOYS	952	48 %	422	62%
Totals (2)	1999	100%	680	100 %

Instructions:

- Determine the total number of girls enrolled. Determine the total number of boys enrolled.
- 2) Add the total number of girls and boys enrolled to determine total enrollment.
- 3) Calculate the percentage of total enrollment that is female. Calculate the percentage of total enrollment that is male.
- 4) Ask the head coaches to review the most updated eligibility or squad lists for their teams. Ask coaches to confirm the names of those individuals who are on the team as of the first date of competition, and cross out the names of those who were cut from the team or quit the team prior to the first competitive event. Determine the total number of interscholastic athletics participants that are girls. In order to determine the total number of athletics participants an individual should be counted each time he or she participates on a team. For example, if Jane Doe competes on the varsity volleyball team, the junior varsity volleyball team, the junior varsity basketball team, and the varsity softball team, she should be counted as four participants (do not include club or intramural sports participants or cheerleaders). Calculate the same way for boys and girls.
- 5) Calculate the percentage of female participation (column 1) based on information from (column 4).

Calculate the percentage of male enrollment (column 1) based on information from (column 4).

Note: While being within three percent is <u>not</u> a formal compliance standard; if the percent listed in column 5 is within 3% of column 3 then it provides a good target within which compliance is likely.

Signature: Buillennin

Copyright 1999, Good Sports, Inc., Title 1X and Gender Equity Specialists. All rights reserved.

ACCOMMODATION OF INTERESTS AND ABILITIES SUMMARY PROGRAM CHART 2

Participation Opportunities Test Two

Program	Number of Teams Currently Offered (1)	Number of Teams Added in Last Five Years (2)	Number of Participants Added in Last Five Years (3)	Percent of Total Participation By Sex (4)
GIRLS	varsity: 9	/	15	620
	j.v.: 6	1	12	57.
	frosh: Z			
	other:			
	total: 17			
BOYS	varsity: 10			
	j.v.: 7			
	frosh: 3			
	other:			
	total: 20			

1) Calculate the number of interscholastic teams offered for girls at each competitive level (for example, varsity, junior varsity, and freshman levels).

2) Calculate the number of interscholastic teams that have been added in the last five years at each competitive level.

3) Determine the total number of participants that are currently on the teams that were added in the last five years.

4) Calculate the percentage of participants that have been added in the last five years. For example, if girls' varsity soccer (22 participants), junior varsity soccer (18 participants), junior varsity golf (8 participants), and freshman softball (15 participants) have been added in the last five years, then 63 participation opportunities have been added for girls. If the total number of female participants in the program is 300, taken from form T-1, column 4 then 21% of the current opportunities (63 of 300) have been added in the last five years. Note: The total number of male/female participants should be the same as item 4 on Summary Program Chart 1 on form T-1.

Note: If the percentage of current female participants added in the last five years is 25% or greater, compliance with test two may be possible. If less than 25%, then compliance with test three should be analyzed. CAUTION: 25% is <u>not</u> a formal compliance standard. The count shall be taken on the first day of competition for students that are officially members of the team.

Ril Jennson Date: 4/2/01 Signature:

ACCOMMODATION OF INTERESTS AND ABILITIES

SUMMARY PROGRAM CHART 3

Participation Opportunities Test Three

•

progra under	s are underrepresented in the interscholastic athletics am, answer the following questions for girls only. If boys are represented in the interscholastic athletics program, answer llowing questions for boys only.	GIRLS	BOYS
1.	Is there an intramural team offered in a sport not now available in the interscholastic athletics program? (YES or NO)	No	
2.	For a sport <u>not</u> currently offered, is there sufficient interest to form a viable interscholastic team based on participation on an intramural team or community recreation teams? (YES or NO)	No	
3.	For a sport currently offered, is there enough interest to form a viable team for a junior varsity, freshman, or other interscholastic level that is not currently offered? (YES or NO)	No	
4.	If you answered yes to question one, two, <u>or</u> three, are there enough other high schools in your school's normal competitive region offering the sport and competitive level of sport to constitute enough competition for a reasonable competitive schedule? (YES or NO)		

Signature: Buil Deression Date: 4/9/01

ACCOMMODATION OF INTERESTS AND ABILITIES SUMMARY PROGRAM CHART 4

Levels of Competition Test One

VIANTINOUNAIM	
Equivalently Opportunities	Advanced Competitive for Male + Female Athletes

Team Levels		
Total Number of Athletics Participants in All Levels	GIRLS	BOYS
1. Number of Varsity Teams Offered	9	10
2. Number of Participants on all Varsity Teams	132	223
3. Percentage of Total Varsity Participants By Sex	51 %	53%
4. Total Number of Male Participants At All Levels	258	422
5. Number of Junior Varsity Teams Offered	6	7
6. Number of Participants on all Junior Varsity Teams	94	128
7. Percentage of Total Junior Varsity Participants By Sex	36 20	3120
8. Number of Freshman Teams Offered	Z	3
9. Numbers of Participants on all Freshman Teams	32	71
10. Percentage of Total Freshman Participants By Sex	12 %	1720

1) Determine the number of teams at the varsity, junior varsity, and freshman levels for boys and girls. (#1, 5, 8)

2) Determine the total number of participants for boys and girls at each competitive level. (#2, 6, 9)

3) Calculate the percentage of female and male participants at each level. (3, 6, 9) Example: Take the total number of female participants from the Summary Program Chart 1 (form T-1) and divide it into the number of total participants for each level, varsity, junior varsity and freshman levels. Perform the same calculation for male participants. For example, if there are a total of 300 female participants, and 180 girls are on varsity teams, 80 girls on junior varsity teams, and 40 girls on freshman teams, then 60% of girls' participation opportunities are at the varsity level (180 divided by 300), 27% are at the junior varsity level (80 divided by 300), and 13% are at the freshman level (40 divided by 300). If there are a total of 400 male participants, and 50 participate at the varsity level, 100 boys participate on junior varsity teams, and 50 boys participate on freshman teams, then 63% of boys participate at the varsity level (250 divided by 400), 25% compete at the junior varsity level (100 divided by 400), and 13% compete at the freshman level (50 divided by 400).

Theil Jennesm Date: 4/19/01 Signature: (

Copyright 1999. Good Sports. Inc., Title IX and Gender Equity Specialists. All rights reserved. At each level of participation we were within 5% (5%, or less is generally acceptable). This test shuld validate our compliance.

2000-2001 KHSAA TITLE IX ATHLETICS AUDIT

Checklist - Overall Interscholastic Athletics Program

Areas of Compliance	ADVANTAGE TO			
	GIRLS' PROGRAM	BOYS' PROGRAM	NEITHER PROGRAM (Compliance)	
Opportunities			\checkmark	
Equipment and Supplies			V	
Scheduling of Games and Practice Time				
Travel and Per Diem Allowances			1	
Coaching	:		V	
Locker Rooms, Practice and Competitive Facilities			~	
Medical and Training Facilities and Services			~	
Publicity			~	
Support Services				
Athletic Scholarships**				
Tutoring**	, t	IA		
Housing and Dining Facilities and Services**	N			
Recruitment of Student Athletes**				

** Athletic scholarships, tutoring specifically for athletes, housing and dining facilities and services, and recruitment of student athletes are usually not relevant at the high school level.

enrem Date: Signature

You may copy this form as needed. Please attach corrective action plans along with audit forms and submit by April 15, 2001. To utilize this form indicate the intended area which needs corrective action and the suggested change time table for implementation. Scheduling of Samus and practice Locker Rome Publicity (Soccer (Sorthald ITEM FOR CORRECTION Locker wer penwed fun Days Socier locker some. Preper board proposal preper board proposal preper board proposal preper board for locker some. - Continin to reveris/ update making changes to aller for prine time "exported as contracts come open" Construin to perceis game + practice sekulut CORRECTIVE ACTION PLAN SUGGESTED CHANGE **TITLE IX** 2001-202-TIME TABLE FOR CORRECTIVE ACTION yearly Seam Nerin win anneal

KHSAA Form No. T-60 Rev. 12/00

Date:

School Year: 10-70/ Signature Jul Olmon





INTERSCHOLASTIC ATHLETICS SURVEY Summary Of Student Responses

Instructions:

- 1. Summarize the Student Athletics Interest Surveys by listing the total number of responses on the line next to each sport.
- 2. Under the other category please provide a listing of the sports as well as the number of students who are interested in participating.
- 3. Please sign and date the Summary Form (T-64) and mail the Summary Form only to the KHSAA by April 15, 2001. Do not mail the original.

Date: <u>4-9-01</u> Completed By: <u>/</u>JUL

Fall Sports (List Total Number of Participation Responses)

- 346 Football
- **Z55** Girls' Volleyball
- 58 Boys' Volleyball
- 72 Boys' Cross-Country
- **Fy** Girls' Cross-Country
- 35 Girls' Field Hockey
- 76 Boys' Golf
- 42 Girls' Golf
- /or Boys' Soccer
- 124 Girls' Soccer

Winter Sport (List Total Number of Responses)

- 223 Boys' Basketball
- 155 Girls' Basketball
- 47 Boys' Swimming & Diving
- 136 Girls' Swimming & Diving
- /44 Boys' Wrestling
- 174 Girls' Gymnastics
- ¥ 176 Boys' Indoor Track
- ₩ 176 Girls' Indoor Track


(* listed together on Survey 176 total responses)

Spring Sport (List Total Number of Responses)

- /59 Boys' Track
- 107 Girls' Track
- 13F Girls' Tennis
- 70 Boys' Tennis
- //1 Girls' Slow Pitch Softball
- Girls' Fast Pitch Softball 111
- 215 Boys' Baseball

Other Sports (From Survey Question 10)

12



Number of Students Interested In Participating 5 5 2 2 2

Number of Students who participate in Intramural Sports. (From Survey Question 5)


Sport	Number
Baskethall	12
Soccer	5
Softhall Barling	3
Barling	2
Baschall	

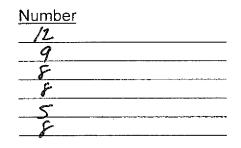
List Intramural Sports students are interested in adding: (From Survey Question 6)

Sport Parder putt Forthall arting Wrear

<u>Number</u>	
10	
15	
<u><u></u><u></u><u></u><u></u><u></u><u></u><u></u><u></u><u></u><u></u><u></u><u></u><u></u><u></u><u></u><u></u><u></u><u></u><u></u></u>	
4	
4	
4	
_4	

Participation in Non-School Sports Activities (From Survey Question 7)





Reasons for not participating in interscholastic athletics. (From Survey Question 8)

Number Response /22 | prefer other activities such as band, chorus, etc. 354 I don't have time **F7** The practice schedules and game times are inconvenient _______ The sport I like isn't offered 39 It's too expensive 47 I prefer to participate in club or intramural sports 170 Working /92 Other Misseid try-outs, Mjuries, grades, lach of parental permission

Student Suggestions to encourage participation

rewards for participation more convienient practice schedules testin no drug less ex, Announce tryouts earlier

Signature

4/9/01 Date

Summary Page No. 3

North Hardin High School Athletics Uniform replacement schedule

(last revised April 2001)

2000-2001

 $\cdots = \underline{e}_{1}$

Volleyball F Boys Cross Country F Girls Track S Boys Track S

2001-2002

Girls Soccer F Girls Cross Country F Girls Basketball W Softball S

2002-2003

Football F Boys Soccer F Wrestling W Boys Basketball W Baseball S

SEASONS: F - Fall W - Winter S - Spring

*Golf (F), Swimming (W) and Tennis (S) purchase new shirts and swimsuits yearly.