# 2016 Russell Athletic/ KHSAA Commonwealth Gridiron Bowl

Ø

AROOMS



TT!

Riddell &


G

KASAA

JL

WESTERN KENTUCKY UNIVERSITY · DEC. 2-4

# THIS IS THE BIRTHPLACE OF TEAM













#### TABLE OF CONTENTS

#### GENERAL INFORMATION..... ....3-5

- Table of Contents / Schedule of Events
- KHSAA Board of Control
- KHSAA Staff

#### 2016 SEASON REVIEW......7-9

- 2016 Russell Athletic/KFCA Award Winners
- 2016 District Standings
- 2016 Overall Statistical Leaders

#### 

- 2016 Class 1A Playoff Bracket
- Beechwood info/roster/team photo
- Hazard info/roster/team photo
- 2015 1A State Championship review
- 1A State Championship history

#### 

- 2016 Class 2A Playoff Bracket • Christian Acad.-Lou. info/roster/team photo
- Danville info/roster/team photo
- 2015 2A State Championship review
- 2A State Championship history

#### 

- 2016 Class 3A Playoff Bracket
- Central info/roster/team photo
- Belfry info/roster/team photo
- 2015 3A State Championship review
  3A State Championship history

#### 

- 2016 Class 4A Playoff Bracket
- Franklin-Simpson info/roster/team photo
- Johnson Central info/roster/team photo
- 2015 4A State Championship review
- 4A State Championship history

#### 2016 CLASS 5A CHAMPIONSHIP.......53-59

- 2016 Class 5A Playoff Bracket
- Bowling Green info/roster/team photo
- Pulaski County info/roster/team photo
- 2015 5A State Championship review
- 5A State Championship history

#### 2016 CLASS 6A CHAMPIONSHIP...........63-69

- 2016 Class 6A Playoff Bracket
- Trinity (Lou.) info/roster/team photo
- Lafayette info/roster/team photo
- 2015 6A State Championship review
- 6A State Championship history

#### RECORDS SECTION ......75-83

- State Championship Game Linescores
- State Championship Game Attendance

#### 2016 Russell Athletic/KHSAA Commonwealth Gridiron Bowl

This program is published by the Kentucky High School Athletic Association, Julian Tackett, Commissioner. The publication is available for download at: www.khsaa.org

#### **Program Credits**

Design & Editor: Joe Angolia Asst. Editor: Julian Tackett Photography: Photos courtesy of Tim Webb, Jim Osborn and the KHSAA.



#### 2016 Russell Athletic/KHSAA **Commonwealth Gridiron Bowl**

Friday, December 2 7 p.m. - Class 1A Championship - Beechwood vs. Hazard

#### Saturday, December 3

5 p.m. - Class 3A Championship - Central vs. Belfry 8 p.m. - Class 6A Championship - Trinity (Lou.) vs. Lafayette

#### Sunday, December 4

12:30 p.m. - Class 2A Championship - Christian Acad.-Lou. vs. Danville 3:45 p.m. - Class 4A Championship - Franklin-Simpson vs. Johnson Central 7 p.m. - Class 5A Championship - Bowling Green vs. Pulaski County

#### **Championship Officials**

The following officials were chosen to work the 2016 Russell Athletic/KHSAA Commonwealth Gridiron Bowl: Tommy Newton, Bill Townsend, Mojo Poore, Paul Richwalsky, Mike Blevins, Joe Tamme, Kyle Adams, Dwight Scalf, Jeff Akins, Danny Brown, Brian Taylor, Dave Henson, Brian Sandlin, Mark Foster, Andy Mays, Paul Mitchell, Derrick Laswell, David Smithmier, Jonny Byrd, Bobby Mefford, Glenn "Tony" Willman, Paul Dunn, Jeff Henry, Jordan Adkins, Darren Brey, Joseph Ammerman, Robert Staggs, Bailey Brewer, Derrick Wright, Tyrone Fields

#### Special Thanks

The KHSAA would like to recognize and thank the following for their support in hosting the 2016 Russell Athletic/KHSAA Commonwealth Gridiron Bowl: Skip Nickle, Executive VP, Russell Brands Gary Ransdell, President, Western Kentucky Univ. Rachel Goodman, Director, Office of Campus & Community Events, WKU Staff of Bowling Green Area Convention & Visitors Bureau



Live Webcasts of All Six Championship Games of the 2016 Russell Athletic/ **KHSAA** Commonwealth Gridiron Bowl will be available at KHSAA.tv

Watch the Championship Games live at KHSAA.tv



# KHSAA Corporate Sponsors

*The KHSAA would like to recognize and thank its coporate sponsors for their support throughout the year.* 



### 2016 Russell Athletic/KHSAA Commonwealth Gridiron Bowl Houchens/L.T. Smith Stadium • Bowling Green • Dec. 2-4





Russell Athletic and the Kentucky Football Coaches Association would like to recognize the following players and coaches as District Player and Coach of the Year for the 2016 season. For more information on the KFCA, contact President Kevin Wallace (Bowling Green) at kevin.wallace@ bgreen.kyschools.us or Executive Director Jimmie Reed at jreed@bardstown.com.

#### RUSSELL ATHLETIC/KFCA DISTRICT PLAYERS OF THE YEAR

Class 1A				Class 3A		Class 5A			
District 1	Devon Nesbett	Crittenden County	District 1	Shane Burns	Caldwell County	District 1	Keyron Catlett	Christian County	
District 2	Matthew Hagan	Bethlehem	District 2	Daniel Caudill	Edmonson County	District 2	Dalan Cofer	Bowling Green	
District 3	Hunter Conway	Frankfort	District 3	Corey Johnson	Central	District 3	Hunter Perdue	Bullitt East	
District 4	Justin Blackburn	Ludlow	District 4	WanDale Robinson	Western Hills	District 4	Kyree Hawkins	Fern Creek	
District 5	Zach Richardson	Nicholas County	District 5	Nick Conley	Russell	District 5	A J Meyer	Covington Catholic	
District 6	Kent Phelps	Paintsville	District 6	Cameron Catron	Belfry	District 6	Carter Smith	Madison Southern	
District 7	Tucker Woolum	Pineville	District 7	Dawson Bingham	Estill County	District 7	Jake Johnson	Pulaski County	
District 8	Cory Smith	Hazard	District 8	Camron Sizemore	Corbin	District 8	Dylan Wilson	Whitley County	
	Class 2A			Class 4A			Class 6/	4	
District 1	Class 2A Trajon Bright	Mayfield	District 1	Class 4A Jalen Johnson	Hopkinsville	District 1	Class 6/ Hunter Combs	A Muhlenberg County	
District 1 District 2		Mayfield Butler County	District 1 District 2		Hopkinsville Franklin-Simpson	District 1			
	Trajon Bright	,		Jalen Johnson		District 1 District 2	Hunter Combs	Muhlenberg County	
District 2	Trajon Bright Rex Henderson	Butler County	District 2	Jalen Johnson Josiah Robey	Franklin-Simpson		Hunter Combs Marquel Tinsley	Muhlenberg County Daviess County	
District 2 District 3	Trajon Bright Rex Henderson Ben Hughes	Butler County Glasgow	District 2 District 3	Jalen Johnson Josiah Robey Brayden Campos	Franklin-Simpson Valley	District 2	Hunter Combs Marquel Tinsley Darius Barbour	Muhlenberg County Daviess County Central Hardin	
District 2 District 3 District 4	Trajon Bright Rex Henderson Ben Hughes Jacob Paulson	Butler County Glasgow Christian AcadLou.	District 2 District 3 District 4	Jalen Johnson Josiah Robey Brayden Campos Brandon Leff	Franklin-Simpson Valley Spencer County	District 2 District 3	Hunter Combs Marquel Tinsley Darius Barbour Jaelin Carter	Muhlenberg County Daviess County Central Hardin Manual	
District 2 District 3 District 4 District 5	Trajon Bright Rex Henderson Ben Hughes Jacob Paulson Hunter Ruber	Butler County Glasgow Christian AcadLou. Walton-Verona	District 2 District 3 District 4 District 5	Jalen Johnson Josiah Robey Brayden Campos Brandon Leff Kyle Gann	Franklin-Simpson Valley Spencer County East Jessamine	District 2 District 3 District 4	Hunter Combs Marquel Tinsley Darius Barbour Jaelin Carter Sugar Ray Wyche	Muhlenberg County Daviess County Central Hardin Manual Eastern	
District 2 District 3 District 4 District 5 District 6	Trajon Bright Rex Henderson Ben Hughes Jacob Paulson Hunter Ruber Derick Barnes	Butler County Glasgow Christian AcadLou. Walton-Verona Holy Cross (Cov.)	District 2 District 3 District 4 District 5 District 6	Jalen Johnson Josiah Robey Brayden Campos Brandon Leff Kyle Gann Chayse McClure	Franklin-Simpson Valley Spencer County East Jessamine Rockcastle County	District 2 District 3 District 4 District 5	Hunter Combs Marquel Tinsley Darius Barbour Jaelin Carter Sugar Ray Wyche Dante Hendrix	Muhlenberg County Daviess County Central Hardin Manual Eastern Cooper	

#### **RUSSELL ATHLETIC/KFCA DISTRICT COACHES OF THE YEAR**

Class 1A				Class 3A		Class 5A		
District 1	John Meyers	Russellville	District 1	David Barnes	Caldwell County	District 1	Evan Merrick	Marshall County
District 2	Dale Estes	Campbellsville	District 2	Mark Brown	Elizabethtown	District 2	Kevin Wallace	Bowling Green
District 3	Craig Foley	Frankfort	District 3	David Clark	Bardstown	District 3	Jamie Reed	South Oldham
District 4	Rick Hornsby	Ludlow	District 4	Mark Perry	Lexington Catholic	District 4	Mike Gossett	Southen
District 5	Brian Washington	Paris	District 5	T J Maynard	Russell	District 5	Eddie Eviston	Covington Catholic
District 6	Joe Chirico	Paintsville	District 6	Philip Haywood	Belfry	District 6	Mark Peach	Anderson County
District 7	Bart Elam	Pineville	District 7	Mike Jones	Estill County	District 7	Larry French	Southwestern
District 8	Chris McNamee	Pikeville	District 8	Justin Haddix	Corbin	District 8	Jason Chappell	Whitley County
Class 2A								
	Class	2A		Class 4A			Class	6A
District 1	Class Joe Morris	2A Mayfield	District 1	Class 4A Marc Clark	Hopkinsville	District 1	Class Jody Ashby	6A Ohio County
District 1 District 2			District 1 District 2		Hopkinsville Franklin-Simpson	District 1 District 2		
	Joe Morris	Mayfield		Marc Clark			Jody Ashby	Ohio County
District 2	Joe Morris Ryan Emmick	Mayfield Butler County	District 2	Marc Clark Doug Preston	Franklin-Simpson	District 2	Jody Ashby Tim Mattingly	Ohio County Central Hardin
District 2 District 3	Joe Morris Ryan Emmick Jeff Garmon	Mayfield Butler County Glasgow	District 2 District 3	Marc Clark Doug Preston Alan Campos	Franklin-Simpson Valley	District 2 District 3	Jody Ashby Tim Mattingly Will Wolford	Ohio County Central Hardin St. Xavier
District 2 District 3 District 4	Joe Morris Ryan Emmick Jeff Garmon Stefan Lefors	Mayfield Butler County Glasgow Christain AcadLou.	District 2 District 3 District 4	Marc Clark Doug Preston Alan Campos Mike Marksberry	Franklin-Simpson Valley Spencer County	District 2 District 3 District 4	Jody Ashby Tim Mattingly Will Wolford Shaun Davis	Ohio County Central Hardin St. Xavier Eastern
District 2 District 3 District 4 District 5	Joe Morris Ryan Emmick Jeff Garmon Stefan Lefors Jeff Barth	Mayfield Butler County Glasgow Christain AcadLou. Walton-Verona	District 2 District 3 District 4 District 5	Marc Clark Doug Preston Alan Campos Mike Marksberry Mike Bowlin	Franklin-Simpson Valley Spencer County East Jessamine	District 2 District 3 District 4 District 5	Jody Ashby Tim Mattingly Will Wolford Shaun Davis Mike Engler	Ohio County Central Hardin St. Xavier Eastern Ryle

Congratulations to the following coaches who enjoyed an undefeated regular season:

Joe Chirico (Paintsville HS), Ethan Atchely (Lexington Christian), Joe Morris (Mayfield), Doug Preston (Franklin-Simpson),

Kevin Wallace (Bowling Green), Bob Beatty (Trinity (Lou.)), Mike Engler (Ryle)

Congratulations to the following coaches who reached coaching milestones:

100th Career Win - T.J. Maynard (Russell), Mike Jones (Estill County), Shawn Thompson (Wayne County); 150th Career Win - David Barnes (Caldwell County), Johnny Hines (Pulaski County); 200th Career Win - Joe Morris (Mayfield); 250th Career Win - Jim Matney (Johnson Central); 300th Career Win - Mark Brown (Elizabethtown), Larry French (Southwestern); 350th Career Win - Dudley Hilton (Taylor County)

Watch the Championship Games live at KHSAA.tv



# 2016 FINAL DISTRICT STANDINGS

	• "										
Class 1A, District 1		District	Class 2A, District 7	Overall	District	Class 4A, District 3	Overall	District	Class 5A, District 7		District
(1)Russellville (2)Crittenden County	9 - 1 4 - 6	2 - 0 1 - 1	(1)Lexington Christian	10 - 0 8 - 2	3 - 0 2 - 1	(1)John Hardin	6 - 4 4 - 6	3 - 0 2 - 1	(1)Southwestern	7 - 3 8 - 2	3 - 0 2 - 1
(3)Fulton City	4 - 6 1 - 8	0 - 2	(2)Danville (3)Somerset	o - 2 6 - 4	2 - 1 1 - 2	(2)Western (3)Valley	4 - 6 5 - 5	1 - 2	(2)Pulaski County (3)South Laurel	o - 2 5 - 5	2 - 1 1 - 2
(S)Fulton City	1-0	0 - 2	(4)Middlesboro	6-4 1-9	0-3	(4)Breckinridge County	2 - 8	0 - 3	(4)Lincoln County	5-5 1-9	0 - 3
Class 1A, District 2	Overall	District	(4)1411001030010	1 5	0 5	(4)Dicekininge county	2 0	0 5	(4)Encon county	1.5	0 5
(1)Bethlehem	6 - 4	3 - 0	Class 2A, District 8	Overall	District	Class 4A, District 4	Overall	District	Class 5A, District 8	Overall	District
(2)Campbellsville	3 - 7	2 - 1	(1)Leslie County	9 - 1	5 - 0	(1)Shelby County	9 - 1	4 - 0	(1)Whitley County	8 - 2	4 - 0
(3)Fort Knox	2 - 8	1 - 2	(2)Prestonsburg	6 - 4	4 - 1	(2)Spencer County	7 - 3	2 - 2	(2)North Laurel	6 - 4	3 - 1
(4)Caverna	0 -10	0 - 3	(3)Allen Central	8 - 2	3 - 2	(3)Collins	6 - 4	2 - 2	(3)Harlan County	4 - 6	2 - 2
			(4)Shelby Valley	3 - 7	2 - 3	(4)Franklin County	4 - 6	2 - 2	(4)Letcher County Central	4 - 6	1 - 3
Class 1A, District 3	Overall	District	East Ridge	4 - 6	1 - 4	North Oldham	0 -10	0 - 4	Perry County Central	2 - 8	0 - 4
(1)Kentucky Country Day	8 - 2	3 - 0	Betsy Layne	1 - 9	0 - 5						
(2)Holy Cross (Louisville)	6 - 4	2 - 1				Class 4A, District 5	Overall	District	Class 6A, District 1	Overall	District
(3)Frankfort	3 - 7	1 - 2	Class 3A, District 1	Overall	District	(1)East Jessamine	7 - 3	4 - 0	(1)McCracken County	7 - 3	4 - 0
(4)Eminence	4 - 6	0 - 3	(1)Caldwell County	6 - 4	4 - 0	(2)Mercer County	6 - 4	3 - 1	(2)Henderson County	3 - 7	3 - 1
			(2)Paducah Tilghman	5 - 5	3 - 1	(3)Taylor County	7 - 3	2 - 2	(3)Daviess County	6 - 4	2 - 2
Class 1A, District 4	Overall		(3)Union County	6 - 4	1 - 3	(4)West Jessamine	3 - 7	1 - 3	(4)Muhlenberg County	7 - 3	1 - 3
(1)Beechwood	9 - 1	3 - 0	(4)Fort Campbell	2 - 8	1-3	Marion County	2 - 8	0 - 4	(5)Ohio County	2 - 8	0 - 4
(2)Bellevue	3 - 7	2 - 2	Trigg County	3 - 7	1 - 3	Class 44 District C	0	District	Class CA District 2	0	District
(3)Ludlow	3 - 7	1 - 2	Class 24 District 2	0	District	Class 4A, District 6	Overall	<b>District</b> 4 - 0 - 0	Class 6A, District 2	Overall 7 - 3	District 2 - 0
(4)Dayton	2 - 8	1 - 3	Class 3A, District 2 (1)Elizabethtown	<b>Overall</b> 7 - 3	District 4 - 0	(1)Rockcastle County	9 - 1 - 0 8 - 2 - 0		(1)Central Hardin	7-3 6-4 1-1	
Class 1A, District 5	Overall	District	(2)Adair County	7 - 3 7 - 3	4 - 0 2 - 2	(2)Wayne County (3)Knox Central	8 - 2 - 0 4 - 5 - 1		(2)North Hardin (3)Meade County	2-8 0-	
(1)Nicholas County	9 - 1	3 - 1	(3)LaRue County	7 - 3 5 - 5	2 - 2	(4)Russell County	4 - 5 - 1		(S)Weade County	2-0 0-	2
(2)Bracken County	8 - 2	3 - 1	(4)Hart County	3 - 7	2 - 2 1 - 3	Clay County	4 - 0 - 0 1 - 9 - 0	0 - 4 - 0	Class 6A, District 3	Overall	District
(3)Bishop Brossart	8 - 2	3 - 1	Edmonson County	4 - 6	1-3	Clay County	1-9-0	0 - 4 - 0	(1)St. Xavier	7 - 3	4 - 0
(4)Paris	5 - 5	1-3	Editionson County	4 0	15	Class 4A, District 7	Overall	District	(2)Male	8 - 2	3 - 1
Berea	0 -10	0 - 4	Class 3A, District 3	Overall	District	(1)Bourbon County	5 - 5	4 - 0	(3)DuPont Manual	8 - 2	2 - 2
bereu	0 10	0 4	(1)Central	5 - 5	5 - 0	(2)Harrison County	5 - 5	3 - 1	(4)Pleasure Ridge Park	6 - 4	1-3
Class 1A, District 6	Overall	District	(2)Bardstown	9 - 1	4 - 1	(3)Mason County	4 - 6	2 - 2	(5)Butler	4 - 6	0 - 4
(1)Paintsville	10 - 0	2 - 0	(3)Moore	7 - 3	3 - 2	(4)Scott	2 - 8	1-3	(-)		
(2)Raceland	8 - 2	1 - 1	(4)Waggener	6 - 4	2 - 3	Holmes	3 - 7	0 - 4	Class 6A, District 4	Overall	District
(3)Fairview	4 - 5	0 - 2	Thomas Nelson	4 - 6	1 - 4				(1)Trinity (Louisville)	10 - 0	4 - 0
			Henry County	2 - 8	0 - 5	Class 4A, District 8	Overall	District	(2)Ballard	7 - 3	3 - 1
Class 1A, District 7	Overall	District	, ,			(1)Johnson Central	9 - 1	5 - 0	(3)Eastern	4 - 6	2 - 2
(1) Williamsburg	6 - 4	3 - 0	Class 3A, District 4	Overall	District	(2)Ashland Blazer	7 - 3	4 - 1	(4)Seneca	1 - 9	1 - 3
(2)Pineville	5 - 5	2 - 1	(1)Lexington Catholic	5 - 5	3 - 0	(3)Greenup County	6 - 4	3 - 2	(5)Jeffersontown	1 - 9	0 - 4
(3)Harlan	7 - 3	1 - 2	(2)Boyle County	6 - 4	2 - 1	(4)Rowan County	2 - 8	2 - 3			
(4)Lynn Camp	6 - 4	0 - 3	(3)Western Hills	7 - 3	1 - 2	Boyd County	4 - 6	1 - 4	Class 6A, District 5	Overall	District
			(4)Garrard County	5 - 5	0 - 3	East Carter	2 - 8	0 - 5	(1)Ryle	10 - 0	2 - 0
Class 1A, District 8	Overall								(2)Conner	8 - 2	1 - 1
(1)Pikeville	8 - 2	3 - 0	Class 3A, District 5	Overall	District	Class 5A, District 1	Overall	District	(3)Cooper	6 - 4	0 - 2
(2)Hazard	8 - 2	2 - 1	(1)Russell	9 - 1	5 - 0	(1)Owensboro	8 - 2	4 - 0			
(3)Jenkins	1 - 9	1 - 2	(2)Fleming County	7 - 3	4 - 1	(2)Christian County	8 - 2	3 - 1	Class 6A, District 6	Overall	
(4)South Floyd	0 -10	0 - 3	(3)West Carter	6 - 4	3 - 2	(3)Graves County	6 - 4	2 - 2	(1)Simon Kenton	9 - 1	2 - 0
			(4)Bath County	4 - 6	2 - 3	(4)Marshall County	5 - 5	1 - 3	(2)Boone County	1 - 9	1 - 1
Class 2A, District 1	Overall		Lewis County	1 - 9	1 - 4	Apollo	2 - 8	0 - 4	(3)Campbell County	3 - 7	0 - 2
(1)Mayfield	10 - 0	3 - 0	Pendleton County	2 - 8	0 - 5						
(2)Murray	3 - 7	2 - 1			<b>B</b> <sup>1</sup> <b>C C</b>	Class 5A, District 2	Overall	District	Class 6A, District 7		District
(3)Ballard Memorial	5 - 5	1 - 2	Class 3A, District 6	Overall	District	(1)Bowling Green	10-0	3-0	(1)Scott County	8 - 2 - 0	3-0-0
(4)Webster County	2 - 8	0 - 3	(1)Belfry (2)Bike County Control	9 - 1 4 - 6	2 - 0 1 - 1	(2)Greenwood	8 - 2 1 - 9	2 - 1 1 - 2	(2)Bryan Station		1 - 2 - 0
Class 24 District 2	Overall	District	(2)Pike County Central	4 - 6 4 - 6	0 - 2	(3)Barren County	1 - 9	0 - 3	(3)Paul Laurence Dunbar		1 - 2 - 0 1 - 2 - 0
Class 2A, District 2 (1)Owensboro Catholic	<b>Overall</b> 9 - 1	District 4 - 0	(3)Lawrence County	4 - 6	0 - 2	(4)Grayson County	1-9	0 - 3	(4)Henry Clay	3-0-1	1 - 2 - 0
(2)Butler County	9 - 1 7 - 3	4 - 0 3 - 1	Class 3A, District 7	Overall	District	Class 5A, District 3	Overall	District	Class 6A, District 8	Overall	District
(3)McLean County	7 - 3	2 - 2	(1)Estill County	8 - 2	5 - 0	(1)South Oldham	9 - 1	5 - 0	(1)Lafayette	9 - 1	
(4)Hancock County	3 - 7	1 - 3	(2)Breathitt County	4 - 6	4 - 1	(2)North Bullitt	7 - 3	3 - 2	(2)Madison Central	8 - 2	2 - 1
Todd County Central	0-10	0 - 4	(3)Powell County	4 - 6	3 - 2	(3)Bullitt Central	7 - 3	3 - 2	(3)Tates Creek	5 - 5	1 - 2
load county central	0.0	• •	(4)Knott County Central	5 - 5	2 - 3	(4)Bullitt East	3 - 7	3 - 2	(4)George Rogers Clark	1 - 9	0 - 3
Class 2A, District 3	Overall	District	Magoffin County	2 - 8	1 - 4	Oldham County	3 - 7	1 - 4	(,,		
(1)Glasgow	7 - 2	3 - 0	Morgan County	1 - 9	0 - 5	Nelson County	0 -10	0 - 5	Teams not eligible for o	district titl	e-
(2)Metcalfe County	7 - 3	2 - 1							McCreary Central	7 - 3	0 - 0
(3)Monroe County	3 - 7	1 - 2	Class 3A, District 8	Overall	District	Class 5A, District 4	Overall	District	Clinton County	5 - 5	0 - 0
(4)Green County	1 - 9	0 - 3	(1)Corbin	9 - 1	3 - 0	(1)Fern Creek	8 - 2	5 - 0	Phelps	4 - 6	0 - 0
			(2)Casey County	8 - 1	2 - 1	(2)Doss	5 - 5	4 - 1	Sheldon Clark	2 - 6	0 - 0
Class 2A, District 4	Overall	District	(3)Bell County	3 - 7	1 - 2	(3)Southern	4 - 6	3 - 2	Fulton County	0 - 9	0 - 0
(1)Christian AcadLou.	9 - 1	3 - 0	(4)Jackson County	2 - 8	0 - 3	(4)Fairdale	3 - 7	2 - 3			
(2)DeSales	8 - 2	2 - 1				Atherton	3 - 7	1 - 4			
(3)Washington County	2 - 8	1 - 2	Class 4A, District 1	Overall	District	Iroquois	1 - 9	0 - 5			
(4)Shawnee	0 - 9	0 - 3	(1)Hopkinsville	9-1	4 - 0		• ··				
Class DA D'st 1 - T	o	District	(2)Calloway County	7 - 3	3 - 1	Class 5A, District 5	Overall	District			
Class 2A, District 5	Overall	District	(3)Madisonville-N. Hopkins		2 - 2	(1)Covington Catholic	7-3	3-0			
(1)Walton-Verona	6 - 4	4 - 0	(4)Hopkins Co. Central	4 - 6	1-3	(2)Dixie Heights	5 - 5	2 - 1			
(2)Gallatin County	6-4	3 - 1	Logan County	1 - 9	0 - 4	(3)Highlands	3 - 7	1 - 2			
(3)Owen County (4)Carroll County	5 - 5 4 - 6	2 - 2 1 - 3	Class 4A, District 2	Overall	District	(4)Grant County	3 - 7	0 - 3			
(4)Carroll County Trimble County	4 - 6 1 - 9	1 - 3 0 - 4	(1)Franklin-Simpson	10 - 0	4 - 0	Class 5A, District 6	Overall	District			
minute county	1-2	0-4	(2)South Warren	7 - 3	4 - 0 3 - 1	(1)Madison Southern	7 - 3	3 - 0			
Class 2A, District 6	Overall	District	(3)Allen CoScottsville	7 - 3 4 - 6	2 - 2	(2)Anderson County	4 - 6	2 - 1			
(1)Newport Central Cath.	5 - 5	3 - 0	(4)Warren East	4 - 0 3 - 7	2 - 2 1 - 3	(3)Montgomery County	4 - 0 3 - 7	1 - 2			
(2)Holy Cross (Covington)	7 - 3	2 - 1	Warren Central	0 -10	0-4	(4)Woodford County	3 - 7	0 - 3			
(3)Lloyd Memorial	, s 5 - 5	1 - 2		2.0	~ .	(.,	5 /				
(4)Newport	1 - 9	0 - 3									
57 · 1 · 7	-	-	-								



# 2016 KHSAA OVERALL STATISTICAL LEADERS (AS OF 11/25)

TOP 15 RUSHING LEADERS							
	(ranked by net	yards r	ushing a	verage)			
Player	School	Gms	Att	Yds	TD	Avg	
Brandon Troxell	McCreary Central	10	170	2194	25	219	
Cory Smith	Hazard	13	263	2561	36	197	
WanDale Robinson	Western Hills	11	165	2015	28	183	
Myles Hurst	Jackson County	11	217	1927	18	175	
Brody Johnson	East Ridge	10	188	1746	27	175	
Hunter Perdue	Bullitt East	11	197	1918	20	174	
Trajon Bright	Mayfield	10	172	1635	23	164	
Seth Johnson	Shelby Valley	9	132	1467	17	163	
Jayden Neace	Perry Central	10	290	1614	16	161	
Kent Phelps	Paintsville	12	168	1922	31	160	
Jordan Hampton	Shelby Valley	10	215	1548	20	155	
Daniel Caudill	Edmonson County	10	225	1544	27	154	
Jacob Foley	Garrard County	11	269	1674	21	152	
Brandon Leff	Spencer County	12	191	1812	18	151	
Vonn Williams	Owensboro Catholic	12	235	1772	19	148	
Dalton Cook	Lynn Camp	10	148	1469	14	147	
Joe Jackson	Johnson Central	13	143	1872	29	144	
Demond Johnson	Muhlenberg County	9	150	1260	10	140	
Landon Board	Owensboro	13	196	1805	25	139	
Dillon Wheatley	Lex. Christian	13	250	1791	28	138	

TOP 15 PASSING LEADERS (ranked by net yards passing average)								
Player School Gms Att Cmp Int Yds TD P-GM								
Jarod Lonaker	Cooper	12	352	203	7	3222	32	269
JR Lucas	Collin	12	299	167	16	3130	41	261
Clark Payne	Bowling Green	13	263	184	4	3329	39	256
Brady Gosney	Highlands	11	339	200	13	2681	27	244
Zack Dampier	Danville	13	291	204	6	3151	38	242
Alec Poore	Williamsburg	12	347	180	9	2896	29	241
Shane Burns	Caldwell County	12	329	212	8	2863	36	239
Terrance May	Ballard	13	371	219	9	3075	30	237
Cameron Stacy	Breathitt County	11	319	155	15	2569	26	234
Nathaniel Davidson	Raceland	13	399	241	12	3013	27	232
Jones Cameron	Knott Co. Central	11	280	167	5	2549	27	232
Landon Arnett	Mayfield	13	262	165	8	2952	38	227
Brayden Campos	Valley	10	220	139	5	2238	26	224
Adam Bouchard	Daviess County	11	273	153	10	2439	27	222
Dessi Austin	Glasgow	11	247	152	4	2447	34	222
Cash Jones	McCracken County	11	280	171	8	2433	37	221
Heath Simmons	Ohio County	11	344	212	14	2397	19	218
Breece Hayes	Casey County	12	250	169	10	2594	27	216
Dalton Ferrell	Paducah Tilghman	12	294	151	7	2565	27	214
Tanner Morgan	Ryle	13	276	179	8	2747	27	211

TOP 15 RECEIVING LEADERS								
(ranked by yards gained receiving per game)								
Player	School	Gms	Rec	Yds	TD	YD/GM	TD/GM	
Marquel Tinsley	Daviess County	11	73	1368	21	124	1.9	
Jordan Gunter	Ballard	13	90	1589	15	122	1.2	
Dante Hendrix	Cooper	12	71	1405	20	117	1.7	
Dalton Maggard	Collins	12	63	1289	17	107	1.4	
Tyler Kidd	Knott Co. Central	11	69	1154	16	105	1.5	
Jake Johnson	Pulaski County	13	110	1324	14	102	1.1	
Zach Gaither	Caldwell County	11	81	1125	13	102	1.2	
Peyton Peters	Apollo	10	69	1022	9	102	0.9	
Ethan Little	Breathitt County	10	55	1010	10	101	1.0	
JP Vaught	Southwestern	12	46	1144	13	95	1.1	
Nick Veneman	Highlands	11	46	1026	12	93	1.1	
Jason Anderson	Washington County	12	72	1097	9	91	0.8	
John Cherry	Raceland	13	83	1163	10	89	0.8	
Jekobi Wells	Paris	11	50	973	8	88	0.7	
Tanner Lucas	Letcher Central	9	36	794	9	88	1.0	
Deangelo Wilson	Bowling Green	13	59	1118	14	86	1.1	
Anthony Duffy	Murray	11	52	941	8	86	0.7	
Nic Mayer	Campbell County	12	59	1020	4	85	0.3	
Collin Miller	Casey County	12	49	1020	14	85	1.2	
Griffin Murphy	Glasgow	11	42	920	15	84	1.4	

TOP 15 SCORING LEADERS (ranked by total points per game)										
Player										
Brody Johnson	East Ridge	10	27	0	1	0	0	17	198	19.8
Daniel Caudill	Edmonson County	10	27	2	2	0	0	6	198	19.8
WanDale Robinson	Western Hills	11	28	3	3	0	0	5	213	19.4
Kent Phelps	Paintsville	12	31	3	0	0	0	1	206	17.2
Cory Smith	Hazard	13	36	0	0	0	0	0	216	16.6
Dillon Wheatley	Lex. Christian	13	28	5	0	0	0	4	206	15.8
Brandon Troxell	McCreary Central	10	25	0	0	0	0	4	158	15.8
Hunter Combs	Muhlenberg County	11	20	0	1	1	31	4	168	15.3
Jacob Foley	Garrard County	11	21	2	0	0	0	12	162	14.7
Dawson Bingham	Estill County	12	20	0	2	0	24	9	174	14.5
Nathan Skidmore	Powell County	11	21	0	1	0	1	13	159	14.5
Trevor Turley	McLean County	11	24	0	0	0	0	8	160	14.5
Trajon Bright	Mayfield	10	23	1	0	0	0	0	144	14.4
Kendal Brock	Harlan	10	22	0	0	0	0	6	144	14.4
Jamale Carothers	Bowling Green	13	21	9	0	0	0	2	184	14.2
Rex Henderson	Butler County	12	27	0	0	0	0	1	170	14.2
Peyton Brown	West Carter	11	20	1	0	3	15	2	154	14.0
Joe Jackson	Johnson Central	13	29	0	0	0	0	3	180	13.8
Wesley Hager	Prestonsburg	9	18	0	0	0	1	6	121	13.4
Dontae Smith	Union County	9	20	0	0	0	0	0	120	13.3

TOP 15 TEAM SCORING LEADERS									
(ranked	by point	s aver	age)						
School	Gms	Pts	Avg						
Lex. Christian	13	629	48.4						
Bowling Green	13	623	47.9						
Mayfield	13	617	47.5						
Simon Kenton	13	616	47.4						
Lou. Trinity	13	615	47.3						
Russellville	13	611	47.0						
Johnson Central	13	583	44.8						
Owensboro Cath.	12	525	43.8						
Belfry	12	524	43.7						
McCreary Central	10	433	43.3						
Hopkinsville	12	517	43.1						
Lafayette	13	558	42.9						
Scott County	13	556	42.8						
Beechwood	13	547	42.1						
South Oldham	13	546	42.0						

TOP 15 TEAM	SCORING DEFENSIVE LEADERS	
(and a loss of loss		

(ranked by net points allowed average)								
School	Gms	Pts	Avg					
Franklin-Simpson	13	110	8.5					
Corbin	13	110	8.5					
Lou. Trinity	13	112	8.6					
DeSales	13	114	8.8					
Hopkinsville	12	110	9.2					
Johnson Central	13	121	9.3					
Russell	11	106	9.6					
Christian Academy	12	126	10.5					
Bowling Green	13	139	10.7					
Belfry	12	128	10.7					
Russellville	13	142	10.9					
Paintsville	13	148	11.4					
Holy Cross (Cov)	13	150	11.5					
Beechwood	13	166	12.8					
Mayfield	13	175	13.5					

TOP 15 TEAM SCORING MARGIN LEADERS (ranked by net margin average)

(ranked by net margin average)									
School	Gms	Av-PF	Av-PA	+/-					
Lou. Trinity	13	47.3	8.6	38.7					
Bowling Green	13	47.9	10.7	37.2					
Russellville	13	47.0	10.9	36.1					
Johnson Central	13	44.8	9.3	35.5					
Mayfield	13	47.5	13.5	34.0					
Hopkinsville	12	43.1	9.2	33.9					
Belfry	12	43.7	10.7	33.0					
Franklin-Simpson	13	39.5	8.5	31.0					
Corbin	13	39.2	8.5	30.7					
Beechwood	13	42.1	12.8	29.3					
Christian Academy	12	39.6	10.5	29.1					
Paintsville	13	39.7	11.4	28.3					
Lex. Christian	13	48.4	20.2	28.2					
Pikeville	12	41.3	14.9	26.4					
Simon Kenton	13	47.4	21.3	26.1					

TOP 15 TEAM RUSHING LEADERS (ranked by rushing yards average)								
(ranked by ru School	Gms	ards ave Yds	rage) Avg					
Spencer County	12	4225	352					
Belfry	12	4086	341					
Bracken County	11	3696	336					
Estill County	12	3982	332					
Shelby Valley	11	3626	330					
Johnson Central	13	4149	319					
McLean County	11	3503	318					
Russellville	13	4055	312					
Lynn Camp	10	2979	298					
Central Hardin	12	3540	295					
Shelby County	12	3520	293					
Muhlenberg Co.	11	3202	291					
Franklin-Simpson	13	3744	288					
Hazard	13	3738	288					
Scott County	13	3739	288					

TOP 15 TEA			
(ranked by p			<i>J</i> ,
<u>School</u>	Gms	Yds	Avg
Bowling Green	13	3555	273
Cooper	12	3159	263
Collins	12	3125	260
McCracken County	11	2826	257
Williamsburg	12	3009	251
Danville	13	3238	249
Caldwell County	12	2934	245
Highlands	11	2692	245
Ballard	13	3153	243
Simon Kenton	13	3148	242
Raceland	13	3066	236
Casey County	12	2800	233
Tates Creek	12	2771	231
Daviess County	11	2526	230
Paducah Tilghman	12	2735	228



#### About KHSAA Statistical Rankings

Stats are compiled weekly throughout the regular season. Member schools are solely responsible for submitting information. If a school or individual is omitted or information is not updated, that means the KHSAA did not receive an updated report prior to the deadline. A final season ranking (including all postseason games) will be compiled and posted on the KHSAA website at www.khsaa.org following the conclusion of the playoffs. All inquiries should be directed to Joe Angolia, KHSAA Communications Director at (859)299-5472 or jangolia@khsaa.org.

# AWARD-WINNING AWARD-WINNING JOINT CARE





St. Elizabeth is home to extraordinary joint care. **Recognized for excellence in knee** and hip replacements by U.S. News & World Report, our specialists will develop a customized care plan to help you live without the limitations of joint pain. Learn more about our nationally recognized orthopaedics program at stelizabeth.com/totaljoint.

Extraordinary St. E

# BEECHWOOD (13-1) vs. HAZARD (12-2)



BOWL \*



### BEECHWOOD (13-1) vs. HAZARD (12-2)




**OUICK FACTS** NAME: Beechwood CITY: Ft. Mitchell COUNTY: Kenton ENROLLMENT: 416 NICKNAME: Tigers COLORS: Red & White SUPERINTENDENT: Mike Stacy PRINCIPAL: Alissa Ayres ATHLETIC DIRECTOR: Justin Kaiser **HEAD COACH:** Noel Rash LAST YEAR'S PLAYOFFS: State Runner-up Pikeville 42, Beechwood 28 **STATE TITLES** (LAST): 11 (2008) **RECORD IN STATE FINALS:** 11-5

#### 2016 SCHEDULE (13-1)

Date	Opponent	Result
Aug 26	Lloyd Memorial	W, 12-0
Sep 2	Somerset	W, 29-7
Sep 9	Franklin County	W, 57-21
Sep 16	at Covington Catholic	L, 10-44
Sep 23	at Holy Cross (Covington)	W, 40-33
Sep 30	at Newport	W, 62-15
Oct 7	Bellevue	W, 55-13
Oct 13	at Ludlow	W, 48-6
Oct 21	at Dayton	W, 50-0
Oct 28	at Newport Central Catholic	W, 42-14
Nov 4	Eminence	W, 56-6
Nov 11	Holy Cross (Louisville)	W, 44-0
Nov 18	Kentucky Country Day	W, 42-7
Nov 25	Russellville	W, 35-0

#### TEAM STATS

13 - 1	Record (wins - losses)
582	Points Scored this Season
166	Points Allowed this Season
2488	Rushing Yards
1619	Rushing Yards Allowed
2270	Passing Yards
1208	Passing Yards Allowed



**2016 BEECHWOOD TIGERS** (pictured left to right) — FRONT ROW: Jake Sherron, Noah Howard, Elijah McKenney, Aiden Justice, John Odom, Matthew Morehead, Logan Castleman, Blake Soete, Rob Wind, Jake Massie, Miles Laird. SECOND ROW: Josh Dietz, Hank Birindelli, Eddie Erdman, Dylan Doverspike, Gannon Huff, Steven Snelbaker, Robbie Cottingham, Trevor Soward. THIRD ROW: Kyli Moore, James Davis, Daniel Mescher, Jake Moore, Luke Boldger. Brayden Burch, Harrison Heist, Noah Fischer, Riley Burns, Collin Kozubal. FOURTH ROW: Chris Campbell, Sam Talley, Garrett Ratliff, Dalton Everett, Dayton Baugh, Duncan Baugh, Lucas Benson, Adam Derry, Jackson Brown, John Willis. BACK ROW: Coach Bob Burnett, Coach Brandon Berger, Coach Greg Hergott, Athletic Trainer Brandon Slusher, Head Coach Noel Rash, Coach Randy Tomlinson, Coach Ryan Baugh, Coach Bob Bruno, Coach Jeremy Fischer.

#### INDIVIDUAL LEADERS

RUSHING	AttsYar	ds Y	ds/Gm	TD
2 Justice, Aiden	156-107	74	77	17
23 Davis, James	112-82	27	59	12
12 Odom, John	9-15	50	11	1
7 Sherron, Jacob	18-13	30	9	1
5 Doverspike, Dylan	15-8	33	6	2
PASSING	Com-Att-Int	Pct.	Yds	TD
10 Burch, Brayden	135-210-6	64.3	2245	26
12 Odom, John	3-6-0	50.0	25	0
32 Castleman, Loga	n 1-1-0	1-1-0 100.0		0
RECEIVING	RecYar	ds Y	ds/Gm	TD
2 Justice, Aiden	29-58	32	41.6	7
8 Mescher, Daniel	23-45	23-458		3
34 Ratliff, Garrett	25-34	25-348		
32 Castleman, Loga	n 20-32	20-324		
23 Davis, James	8-10	)3	7.4	0
SCORING	TDs	FGs	PATs	<u>Pts</u>
2 Justice, Aiden	26	0	0	156
8 Mescher, Daniel	4	3	63	96
23 Davis, James	16	0	0	96
32 Castleman, Loga	n 12	0	0	72
44 Soward, Trevor	7	0	0	42

#### TITLE GAME HISTORY

Year	Class	W/L	Score			
1974	1A	L	Murray 14, Beechwood 0			
1984	1A	W	Beechwood 35, Paris 26			
1991	1A	W	Beechwood 34, Pikeville 6			
1992	1A	W	Beechwood 21, Bardstown 14			
1993	1A	W	Beechwood 13, Bardstown 12			
1994	1A	W	Beechwood 18, Murray 16			
1995	1A	L	Mayfield 28, Beechwood 27			
1996	1A	W	Beechwood 21, Harrodsburg 14 (ot)			
1997	1A	W	Beechwood 26, Harrodsburg 0			
1999	1A	W	Beechwood 45, Hancock Co. 22			
2002	1A	L	Mayfield 14, Beechwood 7			
2003	1A	L	Danville 42, Beechwood 7			
2004	1A	W	Beechwood 23, Danville 7			
2007	1A	W	Beechwood 38, LCA 35			
2008	1A	W	Beechwood 14, Hazard 7			
2015	1A	L	Pikeville 42, Beechwood 28			

# BEECHWOOD (13-1) vs. HAZARD (12-2)



BEECHWOOD Thgjars ((13-1))

#### Head Coach: Noel Rash

Assistant Coaches: Ryan Baugh, Brandon Berger, Bob Bruno, Bob Burnett, Jeremy Fisher, Greg Hergott, Randy Tomlinson

No.	Name	Ht.	Wt.	Pos.	Yr.	No.	Name	Ht.	Wt.	Pos.	Yr.
2	Aiden Justice	5' 9	182	RB/DB	SR	50	Duncan Baugh	6′ 2	190	OL/DL	SO
4	Josh Dietz	5′ 11	180	TE/DE	SR	51	Jackson Brown	6′ 2	200	OL/DL	SO
4	Gage Dollenmeyer	5′ 10	166	WR/DE	FR	52	Alex Blom	5′ 10	140	OL/DL	FR
5	Dylan Doverspike	5′ 10	180	FB/LB	SO	52	Noah Fisher	6' 0	210	OL/DL	SO
6	Jake Moore	6′ 2	180	WR/DB	JR	53	Robert Wind	5′ 10	200	OL/DL	JR
7	Jacob Sherron	5′9	165	RB/LB	SO	54	Sam Talley	6′ 2	206	OL/DL	SR
8	Miles Laird	5′4	144	RB/LB	SR	56	Adam Derry	6′ 3	215	OL/DL	SO
8	Daniel Mescher	5′ 11	184	WR/DB	JR	57	Blake Soete	5′ 10	195	OL/DL	JR
9	Gannon Huff	5′9	140	WR/DB	SR	58	Chris Campbell	6′ 1	215	OL/DL	SR
10	Brayden Burch	6′ 1	185	QB	JR	61	John Willis	6′ 2	199	OL/DL	SO
10	Christopher Layton	5′ 10	155	QB/DB	FR	62	Noah Hale	5' 9	170	OL/DL	SO
11	Elijah McKenney	5' 8	175	WR/DB	JR	63	Riley Burns	5' 9	185	OL/LB	SR
12	John Odom	5′ 11	165	WR/DB	SO	64	Kiley Moore	6′ 4	225	OL/DL	SO
13	Luke Bolger	5′ 11	173	WR/DB	SO	65	Colin Kozubal	6′ 2	223	OL/DL	SR
14	Steven Snelbaker	5′ 10	170	WR/DB	SO	70	Dayton Baugh	6′ 2	190	OL/DL	SO
14	Mason Williams	5' 8	160	WR/DB	FR	74	Quinton Carr	5' 11	190	OL/DL	FR
16	Tyler Donoho	5′ 11	168	WR/DB	SO	79	Colby Nuttall	5′7	180	OL/DL	FR
17	Noah Howard	5′ 10	155	RB/LB	SO	88	Michael Moore	6′ 2	220	OL/DL	FR
18	Dalton Everett	6′3	212	TE/DE	SR		Brady Quirk	5′7			FR
18	Tristen Richards	5′ 10	158	WR/DB	FR		Briggs Schlagbaum	5' 8			FR
19	Lucas Benson	6' 0		TE/DE	SR						
20	Isaiah Hudson	6′ 1	166	WR/DB	SO						
20	Blake Shepherd	5′ 10	166	OL/LB	FR						
21	Harrison Heist	6′ 1	198	RB/LB	JR						
22	Robbie Cottingham	5′ 11	172	WR/LB	JR						
23	James Davis	5' 11	185	RB/DB	JR						
24	Mitchell Corts	5' 9	180	RB/LB	FR						
24	Eddie Erdman	5' 8	195	FB/LB	JR						
25	Hank Birindelli	5′ 10	177	WR/DB	SO						
26	Jake Massie	5′ 10	170	WR/DB	JR						
27	Jackson Noll	5' 10	180	OL/DL	FR						
28	Joshua Derry	5′ 10	185	RB/LB	FR						
30	Preston Hamilton	5' 8	142		FR						
32	Stephen Bushelman	5' 9		OL/DL	FR						
32	Logan Castleman	5′ 10	182	RB/DB	SO						
34	Garrett Ratliff	6′ 2	185	WR/DE	SR						
37	Audrey Pelster	5' 5	135	K/P	FR						
42	Matthew Morehead	5' 10	182	RB/LB	SR						
42	Carter Noah	5' 10	183	OL/DL	FR						
44	Beau Sawyer	5′7	165	WR/DB	FR						
	<b>T C I</b>	<i>c</i>   <i>A</i>	205	<b>FD // D</b>	<b>C</b> D	1					

205

FB/LB

SR

6' 1

44

Trevor Soward

ROWL



## BEECHWOOD (13-1) vs. HAZARD (12-2)



**QUICK FACTS** NAME: Hazard CITY: Hazard COUNTY: Perry ENROLLMENT: 303 NICKNAME: Bulldogs COLORS: Navy & Old Gold SUPERINTENDENT: Sandra Johnson PRINCIPAL: Happy Mobelini ATHLETIC DIRECTOR: Al Holland **HEAD COACH:** Mark Dixon LAST YEAR'S PLAYOFFS: Lost in 3rd Round Pikeville 50, Hazard 6 **STATE TITLES (LAST):** 1 (2011) **RECORD IN STATE FINALS:** 1-2

#### 2016 SCHEDULE (12-2)

Date	Opponent	Result
Aug 19	at Pineville	W, 42-21
Aug 26	Fairview	W, 41-28
Sep 2	at Letcher County Central	W, 23-19
Sep 9	at Somerset	L, 15-33
Sep 16	Prestonsburg	W, 41-6
Sep 23	at Jenkins	W, 48-14
Sep 30	at Pikeville	L, 21-29
Oct 6	at Pike County Central	W, 45-18
Oct 13	South Floyd	W, 56-0
Oct 28	Breathitt County	W, 56-33
Nov 4	Harlan	W, 55-24
Nov 11	at Williamsburg	W, 56-31
Nov 18	at Pikeville	W, 42-19
Nov 25	Paintsville	W, 20-7

#### TEAM STATS

12 - 2	Record (wins - losses)
561	Points Scored this Season
282	Points Allowed this Season
3963	Rushing Yards
1365	Rushing Yards Allowed
2371	Passing Yards
1841	Passing Yards Allowed



**2016 HAZARD BULLDOGS** (pictured left to right) — Dakota Sharpey, Xzavier Caudill, Hunter Brashear, Mckenzie Caudill, Spencer Robinson, Dalton Strong, Benjamin Adams, Jordan Hill, Jacob Brashear, Trevor Coots, Hagan Hall, Bryce Spencer, Cameron Carey, Bennett Quillen, Nate Smith, Matthew Couch, Draven Goins, Cory Smith, Cory Colwell, Will Epperson, Gage May, Dawson Hill, Austin Combs, Austin Smith, Alec Taylor, Chase Rose, Bryson Sayers, Matthew Francis, Jason Johnson, Brittany Minard, Reese Fletcher, Jacob Johnson, Braxton Whitaker, Robbie Davidson, Daniel Grigsby, Tyler Collins, Andy Baker, Kade Holland, Bailey Blair, Ethan Caldwell, Logan Hall, Skylar Pelfrey, Isaiah Stupart, Isaiah Bentley, Trajon Campbell, Cheikh Ndiaye.

#### INDIVIDUAL LEADERS

RUSHING	AttsYard	ds Yo	ds/Gm	TD
34 Smith, Cory	301-277	301-2777		
3 Blair, Bailey	70-33	6	24	3
12 Francis, Mathew	28-21	3	15	5
21 Fletcher, Reese	27-20	)5	16	4
33 Collins, Mason	16-16	6	21	2
PASSING	Com-Att-Int	Pct.	Yds	TD
3 Blair, Bailey	131-205-8	63.9	2253	20
4 Caldwell, Ethan	2-6-0	33.3	59	1
22 Johnson, Jacob	4-7-0	57.1	49	2
RECEIVING	RecYard	ds Yo	ds/Gm	TD
14 Johnson, Jason	67-111	67-1119		
24 Whitaker, Braxto	n 19-44	19-446		6
7 Pelfrey, Skylar	18-37	'1	26.5	2
21 Fletcher, Reese	12-16	68	1	
1 Baker, Andy	5-6	54	4.6	2
6 Hall, Logan	5-3	5	2.7	1
SCORING	TDs	FGs	PATs	<u>Pts</u>
34 Smith, Cory	38	0	0	228
32 Collins, Tyler	0	2	60	68
12 Francis, Mathew	7	0	0	42
24 Whitaker, Braxto	n 6	0	0	36
21 Fletcher, Reese	5	0	0	30

#### TITLE GAME HISTORY

Year	Class	W/L	Score
2008	1A	L	Beechwood 14, Hazard 7
2010	1A	L	Mayfield 47, Hazard 6
2011	1A	W	Hazard 24, Mayfield 6

# BEECHWOOD (13-1) vs. HAZARD (12-2)



Pos.

OL/DL

OL/DL

OL/DL

OL/DL

OL/DL

OL/DL

OL/DL

OL/DL

Yr.

FR

SR

SR

SO

SR

FR

SO

SR





Head Coach: Mark Dixon Assistant Coaches: Ralph Asher, James Baker, Bradley Bolen, Gregory Fields, Chuck Fugate, Daniel Howard, David Jones, Tim Koogler, Wade Lindon, Jeffery Norman, Gary Roll, Jacob Roll, Aster Sizemore, Gene Smith


Wt. No. Name Ht. Wt. Pos. Yr. No. Name Ht. 5'5 6'2 1 Andy Baker 140 WR/DB SO 67 Dakota Sharpey 360 2 6' 2 5' 8 Kade Holland 180 TE/DL 70 Xzavier Caudill 225 JR 3 5'8 71 6'0 **Bailey Blair** 140 QB/WR/DB S0 Hunter Brashear 180 4 Ethan Caldwell 5'10 QB/LB SR 72 6'3 250 205 McKenzie Caudill 5 Gary Stewart 5'6 WR/DB SR 73 Spencer Robinson 6' 3 135 285 Logan Hall 6'2 WR/DB 74 6' 3 270 6 170 FR Dalton Strong 7 **Skylar Pelfrey** 6′ 1 160 WR/DB SO 75 **Benjamin Adams** 6' 2 260 8 **Isaiah Stupart** 5'9 150 **RB/WR/DB** SO 77 Jordan Hill 5'8 270 9 Isaiah Bentley 5'11 205 QB/LB JR 10 Trajon Campbell 5'7 120 WR/DB FR Cheikh Ndiave 6'1 170 WR/DB SR 11 12 Mathew Francis 5'10 148 RB/DB JR 5'6 13 Hunter Gross 130 WR/DB SO 14 Jason Johnson 6'1 160 WR/DB SR 20 Brittany Emily Minard 5'7 130 K/P FR 6'0 21 **Reese Fletcher** 160 **RB/WR/LB** FR 6' 3 22 QB/DB FR Jacob Johnson 200 6′ 1 24 **Braxton Whitaker** WR/DB JR 155 25 5'9 JR Robbie Davidson 165 FB/LB 5'8 27 Daniel Grigsby 150 WR/DB SR 32 Tyler Collins 5'11 152 K/P JR Mason Collins 6'0 33 160 **RB/WR/DB** FR 34 Cory Smith 6'0 205 FB/LB JR 40 Corey Caldwell 5'10 210 OL/DL JR 40 Cory Colwell 6'0 175 OL/DL JR 41 Will Epperson 5'6 110 WR/DB SR 42 Gage May 6'0 160 OL/DL JR Dawson Hill 5'8 195 OL/DL JR 44 6' 3 50 Austin Combs 220 OL/DL JR 5'10 250 OL/DL JR 51 Austin Smith 52 Alec Taylor 6'1 170 OL/DL SR 275 53 Chase Rose 6′ 1 OL/DL JR 55 5'10 215 OL/DL SO Jacob Brashear 57 **Trevor Coots** 5'10 165 TE/DL SR 60 Hagan Hall 6'0 200 OL/DL S0 5'7 OL/DL 61 Bryce Spencer 215 JR Cameron Carey 6'2 255 OL/DL SR 62 **Bennett Quillen** 5'6 125 OL/DL SR 63 6'3 64 Nate Smith 260 OL/DL FR 65 Matthew Couch 5'6 230 OL/DL FR 6'0 205 OL/DL 66 Draven Goins SO

Watch the Championship Games live at KHSAA.tv




## BEECHWOOD (13-1) vs. HAZARD (12-2)

# 2015 CLASS 1A CHAMPIONSHIP REVIEW



State Champion - Pikeville Panthers


Player of the Game Presented by Russell Athletic



Daric Pugh Pikeville



Riherds.com Above and Beyond Award Brett Slusher, Beechwood



Kentucky National Guard Best & Brightest Award Logan Coleman, Pikeville



#### 2015 RUSSELL ATHLETIC/KHSAA COMMONWEALTH GRIDIRON BOWL Beechwood (13-2) vs. Pikeville (13-2)

DEC. 3, 2015 at BOWLING GREEN, KY

Stadium: HOUCHENS-L.T. SMITH STADIUM Attendance: 5,726

Sco	re by Q	uarters	1	2	3	4		Score
BEE	CHWOOI	D	0	7	14	7		28
			14	0	7	21		42
Scori	ng Summ	ary						
1st	06:12	PVILLE - CHATLIN JARRELL 18 yd pass from C	ODY DIAL	S (D HEFF	INGTON	kick) [6-6	9; 1:48; PI	(E 7, BEE 0]
	02:30	PVILLE - CODY CHARLES 25 yd pass from WY	ATT BATTA	AILE (D HE	EFFINGTO	N kick) [7	7-88; 2:36;	PIKE 14, BEE 0]
2nd	80:00	BEE - BRETT SLUSHER 4 yd pass from KYLE Fl	EGER (MA	ARIO GER	MAN kic	() [7-51; (	):50; PIKE 1	4, BEE 7]
3rd	08:09	BEE - BRETT SLUSHER 1 yd run (MARIO GERM						
	00:59	BEE - BRETT SLUSHER 3 yd run (MARIO GERM	/AN kick)	[10-77; 4	4:39; PIKI	E 14, BEE 3	21]	
	00:00	PVILLE - BLAKE CHARLES 67 yd pass from W	ATT BATT	AILE (D H	EFFINGT	ON kick) [	3-71; 0:51;	PIKE 21, BEE 21]
4th	08:57	PVILLE - DARIC PUGH 54 yd run (D HEFFINGT						
03:26 PVILLE - BLAKE CHARLES 29 yd run (D HEFFINGTON kick) [8-64; 3:04, PIKE 35, BEE 21]								
	03:02	PVILLE - DARIC PUGH 49 yd run (D HEFFINGT						
	01:39	BEE - AIDEN JUSTICE 7 yd pass from KYLE FIE	GER (MA	RIO GERN	/IAN kick)	[5-47; 1:	15; PIKE 42	2, BEE 28]

Kickoff time: 7:04 PM End of Game: 9:48 PM Total elapsed time: 2:44 Officials: Referee: JOE LEWIS; Umpire: JOHN TRAVIS; Linesman: STACY MOORE; Line judge: RICK COTHERN; Back judge: JOSH OWENS; Temperature: 39/FL 39; Wind: CALM; Weather: CLEAR

# BEECHWOOD (13-1) vs. HAZARD (12-2) <u>1A STATE CHAMPIONSHIP HISTORY</u>



Year	Champion	Coach	Score	Runner-Up	Coach	Site
2015	Pikeville	Chris McNamee	42-28	Beechwood	Noel Rash	Houchens-LT Smith Stadium, Bowling Green
2014	Mayfield	Joe Morris	28-27 OT	Williamsburg	Jerry Herron	Houchens-L.T. Smith Stadium, Bowling Green
2013	Mayfield	Joe Morris	42-0	Williamsburg	Jerry Herron	Houchens-L.T. Smith Stadium, Bowling Green
2012	Mayfield	Joe Morris	55-8	VACATED (Fairview)	Nathan McPeek	Houchens-L.T. Smith Stadium, Bowling Green
2011	Hazard	Mark Dixon	24-6	Mayfield	Joe Morris	Houchens-L.T. Smith Stadium, Bowling Green
2010	Mayfield	Joe Morris	47-6	Hazard	Mark Dixon	Houchens-L.T. Smith Stadium, Bowling Green
2009	Lexington Christian	Paul Rains	55-19	Mayfield	Joe Morris	Houchens-L.T. Smith Stadium, Bowling Green
2008	Beechwood	Noel Rash	14-7	Hazard	Mark Dixon	Papa John's Cardinal Stadium, Louisville
2007	Beechwood	Noel Rash	38-35	Lexington Christian	Paul Rains	Papa John's Cardinal Stadium, Louisville
2006	Newport C. Catholic	Bob Schneider	37-34	Danville	Sam Harp	Papa John's Cardinal Stadium, Louisville
2005	Newport C. Catholic	Bob Schneider	42-7	Mayfield	Joe Morris	Papa John's Cardinal Stadium, Louisville
2004	Beechwood	Mike Yeagle	23-7	Danville	Sam Harp	Papa John's Cardinal Stadium, Louisville
2003	Danville	Sam Harp	42-7	Beechwood	Mike Yeagle	Papa John's Cardinal Stadium, Louisville
2002	Mayfield	Joe Morris	14-7	Beechwood	Bob Burnett	KFEC Cardinal Stadium, Louisville
2001	Danville	Sam Harp	14-13	Newport Central Catholic	Bob Schneider	KFEC Cardinal Stadium, Louisville
2000	Danville	Sam Harp	23-9	Newport Central Catholic	Bob Schneider	KFEC Cardinal Stadium, Louisville
1999	Beechwood	Mike Yeagle	45-22	Hancock County	Mark Peach	KFEC Cardinal Stadium, Louisville
1998	Middlesboro	Ken Roark	27-6	Mayfield	Paul Leahy	KFEC Cardinal Stadium, Louisville
1997	Beechwood	Mike Yeagle	26-0	Harrodsburg	Alvis Johnson	KFEC Cardinal Stadium, Louisville
1996	Beechwood	Mike Yeagle	21-14 OT	Harrodsburg	Alvis Johnson	KFEC Cardinal Stadium, Louisville
1995	Mayfield	Paul Leahy	28-27	Beechwood	Mike Yeagle	KFEC Cardinal Stadium, Louisville
1994	Beechwood	Mike Yeagle	18-16	Murray	Rick Fisher	KFEC Cardinal Stadium, Louisville
1993	Beechwood	Mike Yeagle	13-12	Bardstown	Joey Downs	KFEC Cardinal Stadium, Louisville
1992	Beechwood	Mike Yeagle	21-14	Bardstown	Joey Downs	KFEC Cardinal Stadium, Louisville
1991	Beechwood	Mike Yeagle	34-6	Pikeville	Bill Allara	KFEC Cardinal Stadium, Louisville
1990	Russellville	Ken Barrett	21-7	Bellevue	Charles Coleman	KFEC Cardinal Stadium, Louisville
1989	Pikeville	Hillard Howard	20-7	Trigg County	Dixie Jones	KFEC Cardinal Stadium, Louisville
1988	Pikeville	Hillard Howard	28-10	Harrodsburg	Alvis Johnson	KFEC Cardinal Stadium, Louisville
1987	Pikeville	Hillard Howard	28-6	Russellville	Ken Barrett	KFEC Cardinal Stadium, Louisville
1986	Heath	Rodney Bushong	27-12	Cumberland	Ron Cain	KFEC Cardinal Stadium, Louisville
1985	Crittenden County	Pat Gates	14-6	Paintsville	Walter Brugh	KFEC Cardinal Stadium, Louisville
1984	Beechwood	Bernie Barre	35-26	Paris	Randy Reese	KFEC Cardinal Stadium, Louisville
1983	Russellville	Ken Barrett	42-13	Cumberland	Jim Saylor	KFEC Cardinal Stadium, Louisville
1982	Paris	Randy Reese	35-6	Cumberland	Jim Saylor	KFEC Cardinal Stadium, Louisville
1981	Paris	Randy Reese	19-7	Bellevue	Fred Bernier	KFEC Cardinal Stadium, Louisville
1980	Russellville	Ken Barrett	16-0	Bellevue	Fred Bernier	KFEC Cardinal Stadium, Louisville
1979	Bellevue	Fred Bernier	7-0	Madison	Monty Jo Lovell	KFEC Cardinal Stadium, Louisville
1978	Fort Campbell	Marshall Patterson	15-13	Paintsville	Walter Brugh	Hanger Field, EKU, Richmond
1977	Bellevue	Bill Baldridge	21-0	Frankfort	Raymond Webb	Hanger Field, EKU, Richmond
1976	Fort Campbell	Marshall Patterson	22-0	Bellevue	Bill Baldridge	Commonwealth Stadium, Lexington
1975	Ludlow	Randy Reese	7-6	Heath	Jack Haskins	WKU, Bowling Green
1974	Murray	John Hina	14-0	Beechwood	Fred Mariani	Hanger Field, EKU, Richmond
1973	Paris	Homer Goins	21-12	Elkhorn City	Delano Thomas	Hanger Field, EKU, Richmond
1972	Trigg County	Joe Jaggers	22-0	Pikeville	Hillard Howard	Stoll Field, UK, Lexington
1971	Trigg County	Joe Jaggers	30-23	Lynch East Main	Ed Miracle	Stoll Field, UK, Lexington
1970	Bardstown	Garnis Martin	13-6	Lynch East Main	Ed Miracle	Stoll Field, UK, Lexington
1969	Mount Sterling	Charles Chili Ishmael	21-13	Bardstown	Garnis Martin	Stoll Field, UK, Lexington
1968	Lynch East Main	Ed Miracle	14-6	Frankfort	Ollie Leathers	Stoll Field, UK, Lexington
1967	Bardstown	Garnis Martin	20-13	Mt. Sterling	Charles Ishmael	KFEC Cardinal Stadium, Louisville
1966	Dayton	Ray King	6-2	Russellville	Clarence Baker	Stoll Field, UK, Lexington
1965	Lloyd Memorial	Jack Turner	27-0	Old Kentucky Home	Milton Graham	Stoll Field, UK, Lexington
1964	Elkhorn City	Jack Hall	33-7	Russellville	Waymond Morris	Stoll Field, UK, Lexington
1963	Lynch East Main	Ed Miracle	13-6	Shelbyville	Russ Greenwell	Stoll Field, UK, Lexington
1962	Versailles	John Snowden	21-0	Lynch East Main	Ed Miracle	Stoll Field, UK, Lexington
1961	Murray	Ty Holland	14-13	Lynch East Main	Ed Miracle	Stoll Field, UK, Lexington
1960	Lynch East Main	Ed Miracle	39-0	Murray	Ty Holland	Stoll Field, UK, Lexington
1959	Lynch East Main	Ed Miracle	40-0	Henderson Douglas	Pete Rembert	Stoll Field, UK, Lexington
ענבו	Lynch East Midill	EU WIIIdCIE	40-0	nenuerson Douglas	rete nembert	Stoll Field, OK, LEXILIGION

#Cardinal Stadium refers to the Kentucky Fair and Exposition Center



# MAKE US PART OF YOUR GAME PLAN. WE CATER.

# CALL 1.877.360.CATER (2283)

PROUD SPONSOR OF THE KENTUCKY HIGH SCHOOL ATHLETIC ASSOCIATION

# CHRISTIAN ACADEMY-LOU. (13-1) vs. DANVILLE (12-2)





# 2016 Class 2A Russell Athletic/KHSAA Commonwealth Gridiron Bowl





# CHRISTIAN ACADEMY-LOU. (13-1) vs. DANVILLE (12-2)




**OUICK FACTS** NAME: Christian Academy-Louisville CITY: Louisville COUNTY: Jefferson ENROLLMENT: 669 NICKNAME: Centurions COLORS: Royal Blue, Red & White SUPERINTENDENT: Tim Greener **PRINCIPAL:** Larry Wooldridge ATHLETIC DIRECTOR: Brad Morgan **HEAD COACH:** Stefan LeFors LAST YEAR'S PLAYOFFS: Lost in 3rd Round DeSales 37, CAL 18 **STATE TITLES (LAST):** 0 **RECORD IN STATE FINALS:** 0-0

#### 2016 SCHEDULE (13-1)

Date	Opponent	Result
Aug 19	Simon Kenton	L, 14-41
Aug 26	at Eastern	W, 34-11
Sep 2	Central	W, 44-14
Sep 9	at Oldham County	W, 43-7
Sep 16	North Oldham	W, 39-13
Sep 30	Meade County	W, 38-7
Oct 7	at DeSales	W, 12-7
Oct 14	Shawnee	W, 65-6
Oct 21	at Washington County	W, 50-13
Oct 28	at Franklin County	W, 44-7
Nov 4	Green County	W, 50- 0
Nov 11	Washington County	W, 42-0
Nov 18	DeSales	W, 21-14
Nov 25	Mayfield	W, 48-24

#### TEAM STATS

13 - 1	Record (wins - losses)
544	Points Scored this Season
164	Points Allowed this Season
2151	Rushing Yards
949	Rushing Yards Allowed
1674	Passing Yards
1505	Passing Yards Allowed



**2016 CHRISTIAN ACADEMY-LOU. CENTURIONS** (pictured left to right) — John Young, KC Purvis, Jake Paulson, Nic Olsofka, Nick Weaver, Austin Carr, Jared Dupps; Stingray Miller, Luke Greene, Milton Wright, Nathan Green, Eric Quinton, Luke Paulson, Will Marshall, Jacob Sutherland, Ian Ice, Michael Lagestee; Logan Young, Trent Wilburn, Lukas Felty, Tanner Reiser, Seth Miller, Justin Howes, Jacob Graham, Trent Thompson, Jacob Aaron, Paxton Tucker, John Harvie; Tyler Harris, Austin Coleman, Jaylan Baskin, Jake Taylor, Anthony Sabatino, Harrison Zimmerer, Grant Russell, Amir Nasr, Carter Adams, Daniel Smith, Henry Fetter, Asa Clay; Tanner Palin, Luke Leeper, Jack Payne, Braden Hafling, Jack Griffin, Ryan Lagestee, Anteneh Thompson, Cade Sparrow, Wes Crane, Elijah Smith, Crosse Wolfe; Christian Babin, Austin Carter, Kevin Bonura, Luke Purvis, Luke Chambers, Nate Clark, Assad Nasr, Jacob Burrows, Marcos Welch, Kevin King, Nate Dobbs, Seth Harrington.

#### INDIVIDUAL LEADERS

RUSHING	AttsYard	ds Yo	ds/Gm	TD
6 Thompson, Anteneh	101-74	57	14	
23 Palin, Tanner	120-67	52	10	
3 Wright, Milton	25-19	90	14	1
26 Zimmerer, Harrison	51-25	53	21	3
33 Babin, Christian	20-13	88	11	2
PASSING Co	m-Att-Int	Pct.	Yds	TD
	08-192-7	<u> </u>		19
3 Wright, Milton	8-11-0	72.7	105	1
35 Sabatino, Anthony	6-19-1	31.6	70	1
RECEIVING	RecYard	ds Yo	ds/Gm	TD
3 Wright, Milton	42-73	80	52.1	15
80 Paulson, Jacob	24-31	9	22.8	3
17 Weaver, Nicholas	18-26	18.6	1	
7 Dupps, Jared	13-19	14.2	1	
6 Thompson, Anteneh	8-3	2.8	0	
CCODING	TD	50	DAT	<b>D</b> .
SCORING	TDs	FGs	PATs	Pts
3 Wright, Milton	25	0	0	150
13 Quinton, Eric	0	7	66	87
6 Thompson, Anteneh	14	0	0	84
23 Palin, Tanner	11	0	0	66
15 Carr, Austin	4	0	0	24

#### TITLE GAME HISTORY

Year Class W/L Score first appearance

# CHRISTIAN ACADE MY-LOU. (13-1) vs. DANVILLE (12-2)





# CHRISTIAN ACADEMY-LOU. Ganturfons ((13-1))

Head Coach: Stefan LeFors Assistant Coaches: Jason Hilliard, Lance Hoeltke, Earl Jones, Kent McNally, Patrick Riley, Andrew Risher, Nick Ross

No.	Name	Ht.	Wt.	Pos.	Yr.	<u>No.</u>	Name	Ht.	Wt.	Pos.	Yr.
2	Ryan Lagestee	5' 10	157	WR/DB	JR	51	Nathan Green	6′ 2	218	OL/LB	SO
3	Milton Wright	6′ 2	175	WR/DB	SO	55	Logan Young	5′ 11	189	OL/LB	SR
4	Luke Paulson	6′ 1	165	WR/LB	SO	57	Nicholas Olsofka	6′ 3	270	OL/DL	JR
5	Jackson Sparrow	5' 10	165	WR/DB	SR	61	Michael Lagestee	6′ 2	220	OL/DL	SR
6	Anteneh Thompson	5' 9	180	RB/DB	SR	65	James Adams	5' 9	165	OL/DL	FR
7	Jared Dupps	6′ 3	182	WR/DB	SR	68	Stingray Miller	6′ 7	230	OL/DL	FR
8	Wesley Crane	5' 9	160	WR/DB	SR	70	Daniel Smith	5' 8	201	OL/DL	FR
9	Elijah Smith	5′ 10	151	WR/DB	SO	71	Jack Griffin	6' 0	208	OL/DL	SO
10	Grant Russell	5′ 10	154	QB	FR	74	Seth Miller	6' 0	235	OL/DL	SO
11	Nathaniel Clark	5' 9	126	WR/DB	SO	75	John Young	6' 3	230	OL/DL	FR
12	Jacob Graham	5′ 10	151	WR/DB	SO	76	Luke Greene	6′ 1	204	OL/DL	JR
13	Eric Quinton	6' 0	163	Κ	SR	77	Paxton Tucker	5′ 11	223	OL/DL	SR
14	Luke Chambers	5' 8	150	WR/DB	SO	78	Jacob Aaron	5′ 11	185	OL/DL	FR
15	Austin Carr	6′ 2	200	QB	SO	79	Asa Clay	5′7	228	OL/DL	FR
16	Lucas Purvis	5' 8	152	WR/DB	SO	80	Jacob Paulson	6' 5	250	TE/DL	SR
17	Nicholas Weaver	6′ 3	195	WR/DB	SR	81	Trent Thompson	5' 9	155	WR/DB	FR
19	Lukas Felty	6′ 1	195	TE/LB	JR	82	Kenneth Purvis	6' 5	215	TE/DL	SR
20	lan Ice	5' 9	173	WR/DB	SR	83	Kevin King	5' 8	139	WR/DB	FR
21	Trenton Wilburn	5′ 10	170	LB	SO	84	Justin Howes	5′ 11	159	WR/DB	SO
22	Assad Nasr	5' 9	161	WR/DB	SO	85	Amir Nasr	5′ 10	140	WR/DB	FR
23	Tanner Palin	5' 8	161	RB/DB	SR	87	Seth Harrington	5′7	115	WR/DB	FR
24	Jack Payne	5' 8	180	LB	SO	88	James Leeper	5' 8	152	WR/DB	FR
25	Tanner Reiser	6' 0	180	TE/DL	JR	89	Justin McDonnell	5' 8	151	WR/DB	FR
26	Harrison Zimmerer	5′ 10	170	RB/LB	FR						
27	Jake Taylor	5' 9	164	RB/LB	FR						
28	Braden Hafling	5' 8	165	LB	SO						
30	Jacob Sutherland	6′ 1	165	WR/DB	FR						
31	William Marshall	5′ 11	180	WR/DB	JR						
32	Jacob Burrows	5' 9	145	WR/DB	FR						
33	Christian Babin	5' 8	150	RB/DB	SR						
34	T Crosse Wolfe	5' 9	180	FB/LB	SR						
35	Anthony Sabatino	5′ 11	165	RB/LB	FR						
37	Austin Coleman	5' 9	170	FB/LB	FR						
38	Marcos Welch	5' 8	145	RB/DB	FR						
41	Nathaniel Dobbs	5' 8	140	WR/DB	FR						
42	Austin Carter	5′7	170	FB/LB	JR						
44	Anthony Harris	5' 9	195	FB/LB	JR						
45	Kevin Bonura	5' 8	168	FB/LB	JR						
48	John Harvie	5' 9	192	FB/LB	JR						
49	Chanse Lanham	6′ 2	190	K/DL	JR						
45 48	Kevin Bonura John Harvie	5' 8 5' 9	168 192	FB/LB FB/LB	JR JR						

170

OL/DL

FR

Armon Henry Fetter IV 5'9

50



# CHRISTIAN ACADEMY-LOU. (13-1) vs. DANVILLE (12-2)



**QUICK FACTS** NAME: Danville CITY: Danville COUNTY: Boyle ENROLLMENT: 511 NICKNAME: Admirals COLORS: Royal Blue & White SUPERINTENDENT: Keith Look **PRINCIPAL:** Haley Ralston ATHLETIC DIRECTOR: Lisa Fisher **HEAD COACH: Clay Clevenger** LAST YEAR'S PLAYOFFS: Lost in 4th Round NCC 15, Danville 7 **STATE TITLES (LAST):** 10 (2003) **RECORD IN STATE FINALS:** 10-3

#### 2016 SCHEDULE (12-2)

Date	Opponent	Result
Aug 19	at LaRue County	W, 47-13
Aug 26	Southwestern	W, 35-34
Sep 2	at Boyle County	W, 43-15
Sep 9	Corbin	L, 7-28
Sep 23	Green County	W, 62-0
Sep 30	at Campbellsville	W, 42-6
Oct 7	Somerset	W, 25-7
Oct 14	at Middlesboro	W, 47-14
Oct 21	Lexington Christian	L, 40-42
Oct 28	at Frankfort	W, 47-0
Nov 4	Allen Central	W, 51-6
Nov 11	at Leslie County	W, 34-10
Nov 18	at Lexington Christian	W, 34-28
Nov 25	Holy Cross (Covington)	W, 42-35

#### TEAM STATS

12 - 2	Record (wins - losses)
556	Points Scored this Season
238	Points Allowed this Season
1671	Rushing Yards
1509	Rushing Yards Allowed
3498	Passing Yards
1763	Passing Yards Allowed



2016 DANVILLE ADMIRALS (pictured left to right) — BACK ROW: Eq. Mgr. William McElroy, Coaches Darius Baughman, J.R. Dean, Clay Clevenger, Kelvin Turner, Kyle Singleton, Kenny Young, Ernest Dunn. FOURTH ROW: Seth Gosser, Ethan Downey, Ryan Jackson, Jaleel Warren, Zach Thorton, Zack Dampier, David Walker, Tyreke Ray, Chase Tandy, Bryce Hill, Tres Walker. THIRD ROW: Isiah Miller, Hayden Graves, James Patton, Shawn Martinez, Tanner Ford, Ellison Stanfield, Noah Israel, Darrian Bell, Pierce Haines, Isiah Singleton, Keshawn Railley, Jaylon Brashear. SECOND ROW: Darian Logan, Brennan McGuire, Damon Jackson, Dmauriae VanCleave, Donlevy Harris, Jeremiah Wheat, Cayson Harlan, Chase Mcqueary, Kishown Bartleson, Jessin Stateman, Jeremy Quinn, Chis DelAngel. FRONT ROW: Hezakyah Thorton, Maurice Watson, Brynan Chappell, Amiya Crawford, Hailey Guest, Lizzie LeDonne, LyndseyBell, Eli Tibbles, Jesse Matthews, Jacob Stringfield.

#### INDIVIDUAL LEADERS

RUSHING	A	ttsYar	rds Y	ds/Gm	TD
23 Harris, Donlevy		165-12	52	89	19
5 Miller, Isiah		23-1	92	14	2
7 VanCleave, Dmau	riae	31-1	76	13	4
13 Stanfield, Ellison		2-	71	5	0
24 Logan, Darian		7-	51	5	0
PASSING	Com-	Att-Int	Pct.	Yds	TD
18 Dampier, Zack	223	-320-6	69.7	3411	42
15 Thornton, Zach		5-7-0	71.4	44	1
3 Walker, David		1-1-0	100.0	39	0
RECEIVING	R	ecYar	ds Y	ds/Gm	TD
7 VanCleave, Dmau	riae	65-9	89	70.6	9
3 Walker, David		55-7	75	55.4	16
13 Stanfield, Ellison		50-8	69	62.1	7
4 Warren, Jaleel		27-4	66	35.8	6
11 Ford, Tanner		13-1	56	11.1	1
SCORING		TDs	FGs	PATs	Pts
13 Stanfield, Ellison		7	0	0	42
7 VanCleave, Dmau	riae	19	0	0	120
3 Walker, David		17	0	0	106
25 Walker, Tres		0	0	60	60
23 Harris, Donlevy		22	0	0	132

#### TITLE GAME HISTORY

Year	Class	W/L	Score
1962	2A	W	Danville 13, Corbin 6
1984	3A	W	Danville 24, Hopkinsville 6
1987	2A	W	Danville 24, Mayfield 23
1989	2A	W	Danville 7, Mayfield 3
1991	2A	W	Danville 17, Mayfield 14
1992	2A	W	Danville 34, Mayfield 7
1994	2A	W	Danville 39, Bullitt East 7
1998	2A	L	Caldwell Co. 38, Danville 28
2000	1A	W	Danville 23, NCC 9
2001	1A	W	Danville 14, NCC 13
2003	1A	W	Danville 42, Beechwood 7
2004	1A	L	Beechwood 23, Danville 7
2006	1A	L	NCC 37, Danville 34

# CHRISTIAN ACADE MY-LOU. (13-1) vs. DANVILLE (12-2)







Head Coach: Clay Clevenger Assistant Coaches: Darius Baughman, Jerrod Dean, Ernest Dunn, Kyle Singleton, Kelvin Turner, Kenny Young

No.	Name	Ht.	Wt.	Pos.	Yr.	<u>No.</u>	Name	Ht.	Wt.	Pos.	Yr.
2	Brennen McGuire	5' 5	140	WR/DB	SO	69	Jeremy Quinn	5′9	220	OL/DL	SO
3	David Walker	6' 0	175	WR/DB	JR	73	Pierce Haines	5′ 10	260	OL/DL	SO
4	Jaleel Warren	6' 0	200	TE/LB	JR	74	Jaylon Brashear	5′ 10	270	OL/DL	SO
5	Isiah Miller	5' 10	160	WR/DB	SO	81	Chase Tandy	6′ 2	175	TE/OLB	JR
6	Damon Jackson	5' 4	130	WR/DB	SO	85	Malique Thornton	6' 0	155		FR
7	Dmauriae VanCleave	5′7	160	RB/DB	JR						
8	Nathan Hazlett	5′7		К	SO						
9	Noah Israel	5′7	180	WR/OLB	JR						
10	Chris DelAngel	5′ 8	145	WR/DB	SO						
11	Tanner Ford	5′ 10		TE/DB	SR						
12	Jessin Stateman	5' 5	135	WR/DB	SO						
13	Ellison Stanfield	5′ 11	175	WR/DB	SR						
14	Ethan Downey	5′ 11	175	TE/OLB	JR						
15	Zach Thornton	6′ 1	160	QB/DB	SO						
18	Zack Dampier	6′ 3	185	QB/DB	SR						
21	Isaiah Scott	5′7	155	К	SR						
22	James Patton	6' 0	195	OL/LB	SO						
23	Donlevy Harris	5' 9	180	RB/LB	JR						
24	Darian Logan	5′7	150	RB/DB	FR						
25	Tres Walker	5′7	140	K/P	SO						
28	Maurice Watson	5′7	155	RB/LB	FR						
31	Jeremiah Wheat	5' 6	155	RB/DB	SR						
32	Jesse Matthews	5′ 8	155	RB/LB	SO						
33	Seth Gosser	5' 9	160	TE/OLB	FR						
34	Darrian Bell	5' 9	200	TE/LB	FR						
42	Jacob Stringfield	5′ 10	165	<b>RB/OLB</b>	SO						
44	Eli Tibbles	5′ 8	155	WR/LB	FR						
50	Keshawn Railley	5′ 11	195	OL/LB	JR						
51	Hayden Graves	5' 9	300	OL/DL	JR						
52	Hezakaya Thornton	5' 9	205	OL/DL	FR						
53	Christian Hill	6′ 1	235	OL/DL	JR						
56	Kishown Bartleson	5′ 10	220	OL/LB	SO						
57	Isiah Singleton	5′ 10	270	OL/DL	SO						
58	Chase Mcqueary	5' 5	180	OL/LB	SO						
59	Shawn Martinez	5' 9	180	OL/DL	JR						
63	Brynan Chappell	5′7	145	OL/LB	FR						
65	Adarius Crumble	5′ 7	210	OL/DL	JR						
67	Trenton Wright	6' 0	285	OL/DL	FR						




# CHRISTIAN ACADEMY-LOU. (13-1) vs. DANVILLE (12-2)

# 2015 CLASS 2A CHAMPIONSHIP REVIEW




State Champion - Mayfield Cardinals


Player of the Game Presented by Russell Athletic



Landon Arnett Mayfield



Riherds.com Above and Beyond Award Lane Kennemore, Mayfield



Kentucky National Guard Best & Brightest Award Keelan Murphy, Mayfield



2015 RUSSELL ATHLETIC/KHSAA COMIMONWEALTH GRIDIRON BOWL Mayfield (14-1) vs. Newport Central Catholic (9-6)

DEC. 6, 2015 at BOWLING GREEN, KY Stadium: HOUCHENS-L.T. SMITH STADIUM Attendance: 6,253

Score by Quarters	1	2	3	4	Score
MAYFIELD	0	7	7	3	17
NEWPORT CENTRAL CATHOLIC	0	0	7	0	7

Scoring Summary

conn	ig sammai	<b>)</b>
nd	00:12	MAY - KEVIN CALDWELL 17 yd pass from LANDON ARNETT (SIDNEY HERNDON kick) [8-57; 1:24; NCC 0, MAY 7]
rd	10:22	MAY - KEELAN MURPHY 0 yd fumble recovery (SIDNEY HERNDON kick) [0-0; 0:00; NCC 0, MAY 14]
	06:27	NCC - TRENT WROBLESKI 46 yd pass from P HENSCHEN (RYAN HANS kick) [4-57; 1:41; NCC 7, MAY 14]
th	05:35	MAY - SIDNEY HERNDON 27 yd field goal [10-62; 3:40; NCC 7, MAY 17]

Kickoff time: 1:03 PM End of Game: 3:29 PM Total elapsed time: 2:26 Officials: Referee: JOE STEPHAN; Umpire: TONY PETERS; Linesman: WILLE RODGERS; Line judge: JEFF VORBECK; Back judge: JIMMIE MILLS. Temperature: 58/FL 56; Wind: SW 10; Weather: CLEAR AND SUNNY

# CHRISTIAN ACADEMY-LOU. (13-1) vs. DANVILLE (12-2) 2A STATE CHAMPIONSHIP HISTORY

Mayfield DeSales DeSales Newport Central Catholic Holy Cross (Cov.) Newport Central Catholic Fort Campbell Fort Campbell Fort Campbell Mercer County Russell Belfry	Joe Morris Harold Davis Harold Davis Eddie Eviston Bruce Kozerski Eddie Eviston Shawn Berner Shawn Berner Shawn Berner Marty Jaggers	17-7 26-0 34-26 30-26 33-14 42-0 29-9 26-23	Newport Central Catholic Newport Central Catholic Newport Central Catholic Caldwell County Glasgow Owensboro Catholic DeSales	Dan Wagner Dan Wagner Dan Wagner David Barnes Rick Wood	Houchens-LT Smith Stadium, Bowling Green Houchens-L.T. Smith Stadium, Bowling Green Houchens-L.T. Smith Stadium, Bowling Green Houchens-L.T. Smith Stadium, Bowling Green Houchens-L.T. Smith Stadium, Bowling Green
DeSales Newport Central Catholic Holy Cross (Cov.) Newport Central Catholic Fort Campbell Fort Campbell Mercer County Russell Belfry	Harold Davis Eddie Eviston Bruce Kozerski Eddie Eviston Shawn Berner Shawn Berner Shawn Berner	34-26 30-26 33-14 42-0 29-9	Newport Central Catholic Caldwell County Glasgow Owensboro Catholic	Dan Wagner David Barnes Rick Wood	Houchens-L.T. Smith Stadium, Bowling Green Houchens-L.T. Smith Stadium, Bowling Green
Newport Central Catholic Holy Cross (Cov.) Newport Central Catholic Fort Campbell Fort Campbell Mercer County Russell Belfry	Eddie Eviston Bruce Kozerski Eddie Eviston Shawn Berner Shawn Berner Shawn Berner	30-26 33-14 42-0 29-9	Caldwell County Glasgow Owensboro Catholic	David Barnes Rick Wood	Houchens-L.T. Smith Stadium, Bowling Green
Holy Cross (Cov.) Newport Central Catholic Fort Campbell Fort Campbell Fort Campbell Mercer County Russell Belfry	Bruce Kozerski Eddie Eviston Shawn Berner Shawn Berner Shawn Berner	33-14 42-0 29-9	Glasgow Owensboro Catholic	Rick Wood	
Newport Central Catholic Fort Campbell Fort Campbell Fort Campbell Mercer County Russell Belfry	Eddie Eviston Shawn Berner Shawn Berner Shawn Berner	42-0 29-9	Owensboro Catholic		Houchens-L.T. Smith Stadium, Bowling Green
Fort Campbell Fort Campbell Fort Campbell Mercer County Russell Belfry	Shawn Berner Shawn Berner Shawn Berner	29-9			
Fort Campbell Fort Campbell Mercer County Russell Belfry	Shawn Berner Shawn Berner		DeSales	John Edge	Houchens-L.T. Smith Stadium, Bowling Green
Fort Campbell Mercer County Russell Belfry	Shawn Berner	26-23		Mark Sander	Houchens-L.T. Smith Stadium, Bowling Green
Mercer County Russell Belfry			Newport Central Catholic	Bob Schneider	Papa John's Cardinal Stadium, Louisville
Russell Belfry	Marty langers	21-7	Newport Central Catholic	Bob Schneider	Papa Jphn's Cardinal Stadium, Louisville
Belfry	many suggers	15-12	Russell	Ivan McGlone	Papa John's Cardinal Stadium, Louisville
,	Ivan McGlone	27-14	Owensboro Catholic	John Edge	Papa John's Cardinal Stadium, Louisville
	Philip Haywood	28-21	Owensboro Catholic	John Edge	Papa John's Cardinal Stadium, Louisville
Belfry	Philip Haywood	33-27 OT	Elizabethtown	Brett Burnett	Papa John's Cardinal Stadium, Louisville
Breathitt County	Mike Holcomb	51-0	Corbin	Steve Jewell	KFEC Cardinal Stadium, Louisville
Bardstown	Joey Downs	47-16	Prestonsburg	John Derosset	KFEC Cardinal Stadium, Louisville
Boyle County	Chuck Smith	38-6	Glasgow	Jerry Eubank	KFEC Cardinal Stadium, Louisville
Boyle County	Chuck Smith	29-6	Glasgow	Jerry Eubank	KFEC Cardinal Stadium, Louisville
Caldwell County	Pat Gates	38-28	Danville	Sam Harp	KFEC Cardinal Stadium, Louisville
Bourbon County	Dudley Hilton	39-28	Owensboro Catholic	Mojo Hollowell	KFEC Cardinal Stadium, Louisville
Breathitt County	Mike Holcomb	25-21	Fort Knox	Brett Burnett	KFEC Cardinal Stadium, Louisville
Breathitt County	Mike Holcomb	42-35 20T	Franklin-Simpson	Jean Rollins	KFEC Cardinal Stadium, Louisville
Danville	Sam Harp	39-7	Bullitt East	Mike Egan	KFEC Cardinal Stadium, Louisville
Mayfield	Paul Leahy	13-12	Prestonsburg	Bill Letton	KFEC Cardinal Stadium, Louisville
Danville	Sam Harp	34-7	Mayfield	Jack Morris	KFEC Cardinal Stadium, Louisville
Danville	Sam Harp	17-14	Mayfield	Jack Morris	KFEC Cardinal Stadium, Louisville
Fort Knox	Joe Jaggers	21-7	Corbin	Larry Adams	KFEC Cardinal Stadium, Louisville
Danville	Sam Harp	7-3	Mayfield	Jack Morris	KFEC Cardinal Stadium, Louisville
Fort Knox	Joe Jaggers	45-21	Somerset	John Cain	KFEC Cardinal Stadium, Louisville
Danville	Tom Duffy	24-23	Mayfield	Jack Morris	KFEC Cardinal Stadium, Louisville
Mayfield	Jack Morris	21-20 OT	Newport Catholic	Bob Schneider	KFEC Cardinal Stadium, Louisville
Mayfield	Jack Morris	18-8	Newport Catholic	Bob Schneider	KFEC Cardinal Stadium, Louisville
Newport Catholic	Bob Schneider	12-7	Fort Knox	Joe Jaggers	KFEC Cardinal Stadium, Louisville
Fort Knox	Joe Jaggers	19-14	Somerset	John Cain	KFEC Cardinal Stadium, Louisville
Corbin	Larry Cotton Adams	18-6	Glasgow	Coy Meadows	KFEC Cardinal Stadium, Louisville
Bardstown	Garnis Martin	20-6	Somerset	John Cain	KFEC Cardinal Stadium, Louisville
Corbin	Archie Powers	16-7	Fort Campbell	Marshall Patterson	KFEC Cardinal Stadium, Louisville
Fort Campbell	Marshall Patterson	26-0	Pikeville	Hillard Howard	KFEC Cardinal Stadium, Louisville
Mayfield	Jack Morris	22-6	Somerset	John Cain	Hanger Field, EKU, Richmond
Mayfield	Jack Morris	14-13	Corbin	Archie Powers	Hanger Field, EKU, Richmond
Corbin	Archie Powers	6-0	Mayfield	Jack Morris	Commonwealth Stadium, Lexington
Scott County	Bill Wilson	22-20	Middlesboro	Tom Stapleton	WKU, Bowling Green
Owensboro	Gerald Poynter	14-7	Middlesboro	Tom Stapleton	Hanger Field, EKU, Richmond
Paducah Tilghman	Dan Haley	27-8	Boyd County	Tom Scott	Hanger Field, EKU, Richmond
Tates Creek	Roy Walton	16-7	Paul Blazer	Herb Conley	Stoll Field, UK, Lexington
Bryan Station	Terry Clark	14-3	Madisonville	Dennis Sexton	Stoll Field, UK, Lexington
Highlands	Mike Murphy	30-13	Madisonville	Dennis Sexton	Stoll Field, UK, Lexington
Elizabethtown	Vince Hancock	21-8	Bryan Station	Dan Haley	Stoll Field, UK, Lexington
Highlands	Mike Murphy	32-7	Elizabethtown	Vince Hancock	Stoll Field, UK, Lexington
Paul Blazer	Jake Hallum	19-14	Elizabethtown	Vince Hancock	KFEC Cardinal Stadium, Louisville
Hopkinsville	Fleming Thornton	27-6	Highlands	Owen Hauck	Stoll Field, UK, Lexington
Hopkinsville	Fleming Thornton	24-6	Middlesboro	Walt Green	Stoll Field, UK, Lexington
Highlands	Owen Hauck	36-0	Madison	Bobby Harville	Stoll Field, UK, Lexington
Caldwell County	Fred Clayton	14-7	Highlands	Owen Hauck	Stoll Field, UK, Lexington
Danville	Ray Callahan	13-6	Corbin	Ledger Howard	Stoll Field, UK, Lexington
Highlands	Homer Rice	12-0	Madison	Roy Kidd	Stoll Field, UK, Lexington
Highlands	Homer Rice	21-13	Lafayette	Roy Walton	Stoll Field, UK, Lexington
Henderson	Don Shelton	12-7	Highlands	Homer Rice	Stoll Field, UK, Lexington
	Boyle County Caldwell County Bourbon County Breathitt County Breathitt County Danville Mayfield Danville Fort Knox Danville Fort Knox Danville Mayfield Mayfield Newport Catholic Fort Knox Corbin Bardstown Corbin Fort Campbell Mayfield Mayfield Mayfield Mayfield Mayfield Mayfield Mayfield Mayfield Mayfield Corbin Scott County Owensboro Paducah Tilghman Tates Creek Bryan Station Highlands Elizabethtown Highlands Paul Blazer Hopkinsville Hopkinsville Highlands Caldwell County Danville Highlands	Boyle CountyChuck SmithCaldwell CountyPat GatesBourbon CountyDudley HiltonBreathitt CountyMike HolcombBreathitt CountyMike HolcombDanvilleSam HarpMayfieldPaul LeahyDanvilleSam HarpDanvilleSam HarpDanvilleSam HarpDanvilleSam HarpFort KnoxJoe JaggersDanvilleSam HarpFort KnoxJoe JaggersDanvilleSam HarpFort KnoxJoe JaggersDanvilleTom DuffyMayfieldJack MorrisMayfieldJack MorrisNewport CatholicBob SchneiderFort KnoxJoe JaggersCorbinLarry Cotton AdamsBardstownGarnis MartinCorbinArchie PowersFort CampbellMarshall PattersonMayfieldJack MorrisMayfieldJack MorrisMayfieldJack MorrisScott CountyBill WilsonOwensboroGerald PoynterPaducah TilghmanDan HaleyTates CreekRoy WaltonBryan StationTerry ClarkHighlandsMike MurphyPaul BlazerJake HallumHopkinsvilleFleming ThorntonHopkinsvilleFleming ThorntonHopkinsvilleFleming ThorntonHighlandsOwen HauckCaldwell CountyFred ClaytonDanvilleRay CallahanHighlandsHomer Rice	Boyle CountyChuck Smith29-6Caldwell CountyPat Gates38-28Bourbon CountyDudley Hilton39-28Breathitt CountyMike Holcomb42-35 20TBreathitt CountyMike Holcomb42-35 20TDanvilleSam Harp39-7MayfieldPaul Leahy13-12DanvilleSam Harp34-7DanvilleSam Harp17-14Fort KnoxJoe Jaggers21-7DanvilleSam Harp7-3Fort KnoxJoe Jaggers45-21DanvilleTom Duffy24-23MayfieldJack Morris18-8Newport CatholicBob Schneider12-7Fort KnoxJoe Jaggers19-14CorbinLarry Cotton Adams18-6BardstownGarnis Martin20-6CorbinArchie Powers16-7Fort CampbellMarshall Patterson22-20MayfieldJack Morris14-13CorbinChie Powers6-0Scott CountyBill Wilson22-20OwensboroGerald Poynter14-7Paducah TilghmanDan Haley27-8Tates CreekRoy Walton16-7Bryan StationTerry Clark14-3HighlandsMike Murphy30-13ElizabethtownVince Hancock21-8HighlandsMike Murphy32-7Paul BlazerJake Hallum19-14HopkinsvilleFleming Thornton24-6HighlandsOwen Hauck<	Boyle CountyChuck Smith29-6GlasgowCaldwell CountyPat Gates38-28DanvilleBourbon CountyDudley Hilton39-28Owensboro CatholicBreathitt CountyMike Holcomb25-21Fort KnoxBreathitt CountyMike Holcomb25-21Fort KnoxDanvilleSam Harp39-7Bullitt EastDanvilleSam Harp34-7MayfieldDanvilleSam Harp34-7MayfieldDanvilleSam Harp17-14MayfieldDanvilleSam Harp7-3MayfieldDanvilleSam Harp7-3MayfieldDanvilleSam Harp7-3MayfieldDanvilleSam Harp7-3MayfieldDanvilleSam Harp7-3MayfieldMayfieldJack Morris21-20 OTNewport CatholicMayfieldJack Morris18-8Newport CatholicNayfieldJack Morris18-6GlasgowBardstownGarnis Martin20-6SomersetCorbinArchie Powers6-0MayfieldMayfieldJack Morris22-6SomersetGorbinArchie Powers6-0MayfieldMayfieldJack Morris22-6SomersetGorbinArchie Powers6-0MayfieldSoutt CountyBill Wilson22-20MiddlesboroOwensboroGerald Poynter14-7MiddlesboroPaducah TighmanDan Haley27-8Bogd County </td <td>Boyle CountyChuck Smith29-6GlasgowJerry EubankCaldwell CountyPat Gates38-28DanvilleSam HarpBourbon CountyDudley Hilton39-28Owensboro CatholicMoje HollowellBreathitt CountyMike Holcomb42-35 20TFranklin-SimpsonJean RollinsBreathitt CountyMike Holcomb42-35 20TFranklin-SimpsonJean RollinsDanvilleSam Harp39-7Bullitt EastMike EganDanvilleSam Harp13-12PrestonsburgBill LettonDanvilleSam Harp17-14MayfieldJack MorrisDanvilleSam Harp7-3MayfieldJack MorrisDanvilleSam Harp7-3MayfieldJack MorrisDanvilleSam Harp7-3MayfieldJack MorrisDanvilleSam Harp7-3MayfieldJack MorrisDanvilleTom Duffy24-23MayfieldJack MorrisDanvilleTom Duffy24-23MayfieldJack MorrisDanvilleTom Duffy24-23MayfieldJack MorrisDarvilleTom Duffy24-23MayfieldJack MorrisDarvilleTom Duffy24-23MayfieldJack MorrisDarvilleTack Morris18-6GlasgowCoy MeadowsBardstownGaris Martin20-6SomersetJohn CainCorbinArchie Powers16-7Fort CampbellMarshall PattersonFort KnoxJack Morris22-6</td>	Boyle CountyChuck Smith29-6GlasgowJerry EubankCaldwell CountyPat Gates38-28DanvilleSam HarpBourbon CountyDudley Hilton39-28Owensboro CatholicMoje HollowellBreathitt CountyMike Holcomb42-35 20TFranklin-SimpsonJean RollinsBreathitt CountyMike Holcomb42-35 20TFranklin-SimpsonJean RollinsDanvilleSam Harp39-7Bullitt EastMike EganDanvilleSam Harp13-12PrestonsburgBill LettonDanvilleSam Harp17-14MayfieldJack MorrisDanvilleSam Harp7-3MayfieldJack MorrisDanvilleSam Harp7-3MayfieldJack MorrisDanvilleSam Harp7-3MayfieldJack MorrisDanvilleSam Harp7-3MayfieldJack MorrisDanvilleTom Duffy24-23MayfieldJack MorrisDanvilleTom Duffy24-23MayfieldJack MorrisDanvilleTom Duffy24-23MayfieldJack MorrisDarvilleTom Duffy24-23MayfieldJack MorrisDarvilleTom Duffy24-23MayfieldJack MorrisDarvilleTack Morris18-6GlasgowCoy MeadowsBardstownGaris Martin20-6SomersetJohn CainCorbinArchie Powers16-7Fort CampbellMarshall PattersonFort KnoxJack Morris22-6

#Cardinal Stadium refers to the Kentucky Fair and Exposition Center





# - FINISH STRONG - WITH CHOCOLATE MILK

Nutrients to Refuel. Protein to Rebuild.


# **BUILD it.** got chocolate milk?



prairiefarms.com

# CHRISTING HRIDIRON - ECUL -

# CENTRAL (9-5) vs. BELFRY (13-1)





# CENTRAL (9-5) vs. BELFRY (13-1)




**OUICK FACTS** NAME: Central CITY: Louisville COUNTY: Jefferson ENROLLMENT: 1,115 NICKNAME: Yellow Jackets COLORS: Black & Gold SUPERINTENDENT: **Donna Hargens** PRINCIPAL: **Raymond Green** ATHLETIC DIRECTOR: **Ryan Bringhurst HEAD COACH:** Tyrran Scroggins LAST YEAR'S PLAYOFFS: Lost in 3rd Round Lex. Catholic 14, Central 13 **STATE TITLES (LAST):** 5 (2012) **RECORD IN STATE FINALS:** 5-1

#### 2016 SCHEDULE (9-5)

Date	Opponent	Result
Aug 19	DuPont Manual	L, 20-21
Aug 26	at Corbin	L, 14-20
Sep 2	at Christian Academy-Lou.	L, 14-44
Sep 9	at St. Xavier	L, 7-51
Sep 23	Waggener	W, 41-21
Sep 29	at Moore	W, 28-0
Oct 7	Thomas Nelson	W, 50-0
Oct 14	at Bardstown	W, 21-19
Oct 21	Henry County	W, 41-3
Oct 28	at Pleasure Ridge Park	L, 3-42
Nov 4	Garrard County	W, 48-26
Nov 11	Boyle County	W, 37-6
Nov 18	at Lexington Catholic	W, 30-7
Nov 25	Elizabethtown	W, 21-14

#### TEAM STATS

9 - 5	Record (wins - losses)
375	Points Scored this Season
274	Points Allowed this Season
2331	Rushing Yards
1414	Rushing Yards Allowed
1696	Passing Yards
1844	Passing Yards Allowed



**2016 CENTRAL YELLOW JACKETS** (pictured left to right) — BACK ROW: Jason Whiting, Marcus McGinnis, William Black, George Black, James Simpson, Ty Scroggins, Lamont Jenkins, John Johnson, William Leach, Louis Dover. SEVENTH ROW: Luther Cherry, James Brown, Gerrod Johnson, Raymond Batts, PJ Jacques Petit, Roscoe Mears III. SIXTH ROW: Kyle Wilson, Jermaine Moore, Jacobe Daugherty, James Nichols, Junior Dablah, Raymond Payne III, Brandon Cheeks, Louis Downs, Deondre Howard, Deon Tutt. FIFTH ROW: Grover Russell, Braxton Young, Johnathan Tucker, Austin Moore, Sermoin Dawson, Jajaun Boone, Ronnall Clark, Isaiah Ricketts, Tyron Bradley, Timothy Hicks. FOURTH ROW: Thomas Cheatam, Anthony Anderson, Luke Bowman Jr., Andreous Miller, Javon Buford, Ruben Padilla, Clark Simpson, Aiden Moore, Quentin Roland, Jordan Tillman. THIRD ROW: U'Kari Baker, Montro Trumbo, Cortez Moore, Corey Johnson, Dujuan Vega, Allan Stafford, Kendrick Talley, Cordan LaPradd, Benjamin Bush. SECOND ROW: Raiden Anderson, Dalquan Beason, Trey Williams, Jocrisse Irakunda, Quintez Payton, Davon Hall, Jaylen Garnett, Rico White, Quincy Baines, Chereioun Jones. FRONT ROW: SeabastianFrancisco, Demonie Crumes, Korey McClain, James Simpson, Jonathon Dooley, Ronald Jackson, Micqael Branch, Michael Fields, Mykah Williams, DurrellHoward.

#### INDIVIDUAL LEADERS

AttsYard	c Vr	ds/Gm	TD
	5 10	15/011	TD
170-109	7	91	19
167-78	1	56	5
21-23	3	33	2
88-10	0	8	4
17-8	2	7	3
om-Att-Int	Pct.	Yds	TD
87-185-7	47.0	1433	13
16-23-1	69.6	144	1
5-10-0	50.0	82	0
RecYard	s Yo	ds/Gm	TD
24-71	5	65.0	7
24-26	1	20.1	2
13-13	9	11.6	0
11-22	0	36.7	1
9-12	9	10.8	1
TDs	FGs	PATs	<u>Pts</u>
20	0	0	120
n 0	4	43	55
7	0	0	42
6	0	0	36
4	0	0	24
4	0	0	24
	167-78 21-23 88-10 17-8 87-185-7 16-23-1 5-10-0 <u>RecYard</u> 24-71 24-26 13-13 11-22 9-12 9-12 20 1 0 7 6 4	167-781         21-233         88-100         17-82         0m-Att-Int       Pct.         87-185-7       47.0         16-23-1       69.6         5-10-0       50.0         RecYards       Yc         24-715       24-261         13-139       11-220         9-129       TDs         FGs       20         0       4         7       0         6       0         4       0	167-781         56           21-233         33           88-100         8           17-82         7           om-Att-Int         Pct.         Yds           87-185-7         47.0         1433           16-23-1         69.6         144           5-10-0         50.0         82           RecYards         Yds/Gm           24-715         65.0           24-261         20.1           13-139         11.6           11-220         36.7           9-129         10.8           TDs         FGs         PATs           20         0         0           1         0         4         43           7         0         0         0           4         0         0         0

#### TITLE GAME HISTORY

Year	Class	W/L	Score
2007	3A	W	Central 27, Belfry 17
2008	3A	W	Central 40, Breathitt Co. 19
2010	3A	W	Central 46, Belfry 7
2011	3A	W	Central 15, Belfry 14
2012	3A	W	Central 12, Belfry 6 (ot)
2014	3A	L	Belfry 14, Central 7

# CENTRAL (9-5) vs. BELFRY (13-1)



# **CENTRAL** Yallow Jackets (9-5)

Head Coach: Tyrran Scroggins

Assistant Coaches: George Black, William Black, Louis Dover, Lamont Jenkins, John Johnson, William Leach, Marcus McGinnis, James Simpson, John Williams, Shawn Williams

No.	Name	Ht.	Wt.	Pos.	Yr.	No.	Name	Ht.	Wt.	Pos.	Yr.
1	Sebastian Francisco	5' 7	155	К	SR	50	Grover Russell	5' 10	195	DL	JR
2	Demonie Crumes	6′ 1		DB	SR	51	Braxton Young	5' 11	185	DL	SO
3	Korey McClain	5' 9	155	QB	JR	52	Johnathan Tucker	6′ 1	330	DL	SO
4	James Simpson	6′ 2	165	QB	SR	53	Austin Moore	5' 11	220	OL	SO
5	Jonathan Dooley	6′ 1	230	LB	SR	55	Sermoin Dawson	6' 0	200	OL	SR
6	Ronald Jackson	5' 10	135	DB	SR	56	Jajuan Boone	6′ 2	215	DL	SO
7	Micqael Branch	6' 0	175	Р	SR	57	Ronnall Clark	6′ 2	220	OL	JR
8	Michael Fields	5' 9	165	LB	SR	58	Isaiah Ricketts	5' 9	245	DL	SR
9	Mykah Williams	5' 9	160	RB	SO	59	Tyron Bradley	5' 9	230		SO
10	Durrell Howard	6′ 1	180	S	SO	61	Timothy Hicks	6' 0	270	OL	JR
11	Raiden Anderson	5' 5	130	WR	SR	62	DeShawn Rankins	6' 0	260		JR
12	Dalquan Beason	5' 6	120	QB	SO	67	Kyle Wilson	6' 0	300	OL	SO
13	Trey Williams	6′ 1	155	WR	JR	68	Jermaine Moore	5' 8	310		SO
14	Jocrisse Irakunda	5' 8	121	DB	SR	69	Jacobe Daugherty	5' 9	290	DL	SO
15	Quintez Payton	5' 10	145	DB	SO	70	James Nichols	5' 7	235		JR
16	Davon Hall	5' 10	150	WR	JR	71	Junior Dablah	5' 9	200		FR
17	Takaius Linton	5' 9	135		SO	77	Raymond Payne	5' 11	345	OL	SR
18	Rico White	5' 10	170	QB	JR	79	Brandon Cheeks	5' 5			FR
19	Quincy Baines	5' 11	160	DB	SR	80	Louis Downs	5' 8	125		SO
20	Keileon Hathaway	5' 11	160		FR	81	Deondre Howard	5' 8	145		FR
21	Chereioun Jones	5′ 11	150	RB	SR	82	Deon Tutt	5′ 11	125		FR
22	Ukrari Baker	5' 7	136	QB	SO	83	Luther Cherry	5' 5			FR
23	Martro Trumbo	5' 6	165		SO	84	James Brown	5' 6			FR
24	Cortez Moore	5′4	125		SO	85	Gerrod Johnson	5' 0	100		FR
25	Corey Johnson	5′ 11	170	RB	SR	88	Jarett Stutenberger	5' 9			FR
27	Ben Johnson	5' 6	130	RB/DB	SO	91	Roscoe Mears	5' 9	270		SO
28	Dujuan Vega	6′ 1	160	LB	SO		Jaylen Garnett	5' 10	160		SR
29	Toree Sims	5′7	140	OL	SR		Alante Kennedy	5' 10	225		SO
30	Allan Stafford	5′ 10	160	LB/DL	SO						
33	Kendrick Talley	6′ 3	235	DL	SR						
34	Cordan LaPradd	5' 8	170		SO						
35	Benjamin Bush	5′ 3			FR						
36	Thomas Cheatam	5' 6			FR						
37	Anthony Anderson	5' 8	140		FR						
38	Rocheny Jacques	5' 6			SO						
39	Luke Bowman	6' 0	190	LB	JR						
40	Andreous Miller	5' 8	160		FR						
41	Javon Buford	5' 9	145	LB	SR						
44	Clark Simpson	5' 7	190		FR						
45	Aiden Moore	6′ 3	240	DL	FR						
		-1 -			. –	1					

JR

----

GRIDIRON • EOUL •

140

6' 0

Jordan Tillman

49



# CENTRAL (9-5) vs. BELFRY (13-1)




**QUICK FACTS** NAME: Belfry CITY: Belfry COUNTY: Pike ENROLLMENT: 634 NICKNAME: Pirates COLORS: Red & White SUPERINTENDENT: **Reed Adkins PRINCIPAL:** Mark Gannon ATHLETIC DIRECTOR: Philip Haywood **HEAD COACH:** Philip Haywood LAST YEAR'S PLAYOFFS: State Champions Belfry 43, Lex. Catholic 0 **STATE TITLES (LAST):** 5 (2015) **RECORD IN STATE FINALS:** 5-7

#### 2016 SCHEDULE (13-1)

Date	Opponent	Result
Aug 26	vs. Tates Creek	W, 48-12
Sep 2	Harlan County	W, 47-13
Sep 9	at Newport Central Cath.	W, 41-8
Sep 16	at Pikeville	W, 56-13
Sep 23	at Knoxville Catholic, TN	L, 20-45
Sep 30	Cabell Midland, WV	W, 35-21
Oct 7	at Lawrence County	W, 49-0
Oct 14	Warrensville Heights, OH	W, 36-0
Oct 21	Pike County Central	W, 60-0
Oct 28	at Johnson Central	W, 21-16
Nov 4	Bath County	W, 50-0
Nov 11	Fleming County	W, 61-0
Nov 18	Russell	W, 43-12
Nov 25	at Corbin	W, 42-17

TEAN	I STATS
13 - 1	Record (wins - losses)
609	Points Scored this Season
157	Points Allowed this Season
4794	Rushing Yards
1471	Rushing Yards Allowed
433	Passing Yards
1213	Passing Yards Allowed



**2016 BELFRY PIRATES** (pictured left to right) — FRONT ROW: Caleb Whitt, Donald Varney, Andrew Fletcher, Austin Hall, Chase Dove, Austin Woolum, Cameron Catron, Brayden Preece, Noah Corbett, Nick Francis, Dalton Lowe, Rayquan Horton, Austin Dotson, Cole Bentley, Jordan Scott. SECOND ROW: Dashaun Siggers, Garrett Spence, Koleston Blankenship, Tyler Preece, Moses Wiedel, Justin Adkins, Derek Wellman, Devin Varney, Taveon Hunter, Ryan Jesse, Cody West, Braxton Miller, Josh Keathley, Chase Runyon, Zack Gibbs. THIRD ROW: Austin Lawson, Cody Bunch, Randall West, Will Lipps, Jared Robinette, Tyler Gannon, Austin Blankenship, Dagen Rash, Austin Fields, Avery Browning, Cameron Maynard, Matt Belcher, Logan Arbogast, Ethan Bailey. FOURTH ROW: Sean Cochran, John Ashurst, Isaac Spears, Joe Chafin, Ethan Williamson, Dylan Goff, Justin Kennedy, Mason Washington, Grayson Cook, Ben Bentley, Jonathan Stepp, Peyton Hensley, Thomas Bond, Ethan Wolford. FIFTH ROW: Clarence Hunt, Shawnalea Lincoln, Isaiah Birchfield, Caleb Young, Jacob Baisden, Daniel Oliver, CJ Stanley, Nathaniel West, Jackie Hatfield, Jonathan Webb. BACK ROW: Ryan Chapman, Anthony Tackett, Jason Cross, Gary Runyon, Philip Haywood, Matt Varney, Nathan Coleman, Andrew Mullins, James Rowe, Todd Cassell.

#### INDIVIDUAL LEADERS

RUSHING	AttsYar	ds Y	ds/Gm	TD
5 Wellman, Derek	86-7		<u>59</u>	9
28 Hunter, Taveon	49-7	06	50	9
1 Fletcher, Andrew	101-6	27	48	7
10 Catron, Cameron	58-6	01	43	8
6 Corbett, Noah	69-5	82	45	10
PASSING C	om-Att-Int	Pct.	Yds	TD
6 Corbett, Noah	14-25-0	56.0	321	9
8 Browning, Kevin	5-7-0	71.4	79	2
RECEIVING	RecYar	ds Y	ds/Gm	TD
10 Catron, Cameron	7-1	67	11.9	3
27 Woolum, Austin	5-1	63	12.5	5
28 Hunter, Taveon	3-	90	6.4	2
14 Jessie, Ryan	2-	33	2.4	1
9 Bentley, Ben	1-	13	1.1	0
SCORING	TDs	FGs	PATs	Pts
10 Catron, Cameron	17	0	0	102
28 Hunter, Taveon	15	0	0	90
27 Woolum, Austin	6	0	32	68
6 Corbett, Noah	10	0	0	60
1 Fletcher, Andrew	9	0	0	60

#### TITLE GAME HISTORY

Year	Class	W/L	Score
1979	ЗA	L	Franklin-Simpson 33, Belfry 0
1985	3A	L	Paducah Tilghman 29 Belfry 14
1986	3A	L	Owensboro 14, Belfry 0
2003	2A	W	Belfry 33, Elizabethtown 27
2004	2A	W	Belfry 28, Owensboro Catholic 21
2007	3A	L	Central 27, Belfry 17
2010	3A	L	Central 46, Belfry 7
2011	3A	L	Central 15, Belfry 14
2012	3A	L	Central 12, Belfry 6 (ot)
2013	3A	W	Belfry 3, Wayne County 0
2014	3A	W	Belfry 14, Central 7
2015	3A	W	Belfry 43, Lex. Catholic 0

# CENTRAL (9-5) vs. BELFRY (13-1)





Head Coach: Philip Haywood Assistant Coaches: Jim Booth, Todd Cassell, Ryan Chapman, Nathan Coleman, Jason Cross, Casey Lequire, James Rowe, Gary Runyon, Anthony Tackett, Matt Varney, Jonathan Wright

<u>No.</u>	Name	Ht.	Wt.	Pos.	Yr.	No.	Name	Ht.	Wt.	Pos.	Yr.
1	Andrew Fletcher	6′ 1	208	RB	SR	53	Justin Barker	6′ 2	211	OL	SO
2	Peyton Hensley	5′9	178	SE	FR	54	Dagen Rash	5' 11	238	OL	FR
3	Devin Varney	6′ 1	173	RB	JR	55	Nick Francis	5' 9	320	OL	SR
5	Derek Wellman	6′ 1	194	RB	JR	56	Brayden Preece	5' 11	217	OL	SR
6	Noah Corbett	5' 10	171	QB	SR	57	Logan Arbogast	6' 0	213	OL	SO
7	Daniel Oliver	5′7	131	SE	FR	58	Thomas Bond	5' 5	182	OL	FR
8	Kevin Browning	5' 9	150	QB	SO	59	Austin Fields	5' 9	235	OL	SO
9	Ben Bentley	5′9	153	RB	FR	61	Austin Dotson	6' 7	320	OL	SR
10	Cameron Catron	5' 9	175	RB	SR	62	Caleb Young	5' 6	212	OL	FR
11	Isaiah Birchfield	5' 8	136	RB	FR	64	Moses Wiedel	5' 5	205	OL	JR
12	Josh Keathley	5' 8	162	TE/DE	JR	65	Dashawn Siggers	6' 3	325	OL	SR
13	Justin Adkins	5′ 11	169	RB	JR	66	Kalob Whitt	5' 10	316	OL	SR
14	Ryan Jessie	6' 5	175	SE	JR	67	Brian Fields	5' 8	300	OL	SO
16	Justin Kennedy	5′9	172	RB	FR	67	Garrett Spence	5' 11	250	OL	JR
17	Austin Blankenship	5' 8	209	OL	SO	68	Tyler Preece	5' 8	260	OL	JR
18	Koleston Blankenship	6' 0	162	SE	JR	70	Chase Runyon	5' 9	259	OL	JR
19	Jonathan Stepp	5′ 8	157	DL	FR	71	Nathaniel West	5' 7	155	OL	FR
20	Chase Dove	5′ 11	178	DL	SR	72	Jacob Taylor	5′ 11	254	OL	FR
21	Mason Washington	5′ 11	174	TE	FR	73	Austin Lawson	6' 3	364	OL	SO
22	Joe Chafin	5' 8	168	RB	FR	74	Sean Cochran	5' 10	214	OL	FR
23	Raquan Horton	6′ 2	316	DL	SR	76	Jordan Scott	6' 3	295	OL	SR
24	Isaac Spears	6' 0	150	TE	FR	77	Donald Varney	5' 11	254	OL	SR
25	Dalton Lowe	5′7	134	SE	SR	78	Keaton Thacker	6′2	305	OL	SO
26	Ethan Williamson	5' 7	149	LB	FR	80	Dylan Goff	6′ 1	147	SE	FR
27	Austin Woolum	5' 9	150	SE	SR	81	Cody Bunch	5' 6	154	SE	SO
28	Taveon Hunter	5' 9	175	RB	JR	82	Jared Robinette	5' 8	218	SE	SO
29	Derek Holbrook	5' 7	160	RB	SO	87	Cole Stanley	5' 4	120	SE	FR
30	Tyler Gannon	5' 9	175	RB	SO						
31	John Ashurst	5' 8	167	LB	FR						
33	Zack Gibbs	6′ 1	194	DL	JR						
34	Grayson Cook	6′ 4	170	RB	FR						
35	Cameron Maynard	5' 10	170	SE	SO						
36	Cody West	5' 8	174	LB	JR						
40	Austin Hall	6′ 4	200	DE	SR						
42	Braxton Miller	6′ 1	193	TE	JR						
43	Randall West	5' 9	173	TE	SO						
44	Cole Bentley	6' 5	305	TE	SR						
46	Matt Belcher	5' 8	169	LB	SO						
48	Jacob Baisden	5' 11		DL	FR						
50	Will Lipps	5' 11	215	OL	SO						
	- I I I I					1					

CRIDIRON + EOUL -

232

OL

FR

5′11

51

**Ethan Wolford** 



## CENTRAL (9-5) vs. BELFRY (13-1)

# 2015 CLASS 3A CHAMPIONSHIP REVIEW



State Champion - Belfry Pirates

**Player of the Game** Presented by Russell Athletic



Andrew Fletcher Belfry



Riherds.com Above and Beyond Award Cameron Catron, Belfry



Kentucky National Guard Best & Brightest Award Andy Thompson, Lex. Catholic



2015 RUSSELL ATHLETIC/KHSAA COMMONWEALTH GRIDIRON BOWL Lexington Catholic (11-4) vs. Belfry (14-1) DEC. 6, 2015 at BOWLING GREEN, KY

Stadium: HOUCHENS-L.T. SMITH STADIUM Attendance: 7,198

Sco	re by Q	uarters	1	2	3	4		Score
LEXI	NGTON	CATHOLIC	0	0	0	0		0
BELFRY			14	22	0	7		43
Scori	ng Summ	ary						
1st	04:22	BEL - ANDREW FLETCHER 5 yd run (AUSTIN	WOOLUM	kick) [12-	71; 5:40;	BEL 7, LE	X 0]	
	00:50	BEL - DEREK WELLMAN 5 yd run (AUSTIN W	OOLUM ki	ck) [7-59;	2:26; BEI	. 14, LEX (	0]	
				1) 10 00		A		

	00.00	DEE - DERER WELEWIAN J yu run (AOSTIN WOOLOWI RICK) [7-33, 2.20, DEE 14, EEX 0]
2nd	10:34	BEL - XONDRE WILLIS 56 yd run (AUSTIN WOOLUM kick) [2-83; 0:40; BEL 21, LEX 0]
	04:34	BEL - NOAH CORBETT 1 yd run (AUSTIN WOOLUM kick) [10-69; 3:55; BEL 28, LEX 0]
	00:27	BEL - DEREK WELLMAN 5 yd run (DEREK WELLMAN rush) [10-64; 3:20; BEL 36, LEX 0]
lth	09:08	BEL - ANDREW FLETCHER 18 yd run (BLAKE MENDOZA kick) [5-40; 3:17; BEL 43, LEX 0]

Kickoff time: 4:30 PM End of Game: 6:36 PM Total elapsed time: 2:06 Officials: Referee: TIM SHARP; Umpire: HARRY HIBBS; Linesman: RICKY HARTLAGE; Line judge: KEVIN JACKSON; Back judge: DERRICK PETERSO. Temperature: 58/FL 57; Wind: SSW 6; Weather: CLEAR AND COOL

# CENTRAL (9-5) vs. BELFRY (13-1) **3A STATE CHAMPIONSHIP HISTORY**



Year	Champion	Coach	Score	Runner-Up	Coach	Site
2015	Belfry	Philip Haywood	43-0	Lexington Catholic	Mark Perry	Houchens-LT Smith Stadium, Bowling Green
2014	Belfry	Philip Haywood	14-7	Central	Tyrran Scroggins	Houchens-L.T. Smith Stadium, Bowling Green
2013	Belfry	Philip Haywood	3-0	Wayne County	Shawn Thompson	Houchens-L.T. Smith Stadium, Bowling Green
2012	Central	Tyrran Scroggins	12-6 OT	Belfry	Philip Haywood	Houchens-L.T. Smith Stadium, Bowling Green
2011	Central	Tyrran Scroggins	15-14	Belfry	Philip Haywood	Houchens-L.T. Smith Stadium, Bowling Green
2010	Central	Tyrran Scroggins	46-7	Belfry	Philip Haywood	Houchens-L.T. Smith Stadium, Bowling Green
2009	Paducah Tilghman	Randy Wyatt	21-0	Somerset	Robbie Lucas	Houchens-L.T. Smith Stadium, Bowling Green
2008	Central	Tyrran Scroggins	40-19	Breathitt County	Mike Holcomb	Papa John's Cardinal Stadium, Louisville
2007	Central	Tyrran Scroggins	27-17	Belfry	Philip Haywood	Papa John's Cardinal Stadium, Louisville
2006	Covington Catholic	John Rodenberg	27-8	Bowling Green	Kevin Wallace	Papa John's Cardinal Stadium, Louisville
2005	Lexington Catholic	Bob Sphire	49-21	Bowling Green	Kevin Wallace	Papa John's Cardinal Stadium, Louisville
2004	Highlands	Dale Mueller	22-6	Boyle County	Chuck Smith	Papa John's Cardinal Stadium, Louisville
2003	Boyle County	Chuck Smith	44-10	Highlands	Dale Mueller	Papa John's Cardinal Stadium, Louisville
2002	Boyle County	Chuck Smith	21-0	Rockcastle County	Tom Larkey	KFEC Cardinal Stadium, Louisville
2001	Boyle County	Chuck Smith	49-14	Rockcastle County	Tom Larkey	KFEC Cardinal Stadium, Louisville
2000	Highlands	Dale Mueller	48-27	Owensboro	Gordon Powers	KFEC Cardinal Stadium, Louisville
1999	Highlands	Dale Mueller	48-10	Owensboro	Gordon Powers	KFEC Cardinal Stadium, Louisville
1998	Highlands	Dale Mueller	56-7	Waggener	Ken Hockman	KFEC Cardinal Stadium, Louisville
1997	Covington Catholic	Lynn Ray	1-0 (21-13)	VACATED (Hopkinsville)	Craig Clayton	KFEC Cardinal Stadium, Louisville
1996	Highlands	Dale Mueller	21-14	Hopkinsville	Craig Clayton	KFEC Cardinal Stadium, Louisville
1995	Bowling Green	Dan Haley	28-12	Highlands	Dale Mueller	KFEC Cardinal Stadium, Louisville
1994	Covington Catholic	Lynn Ray	24-21	Bowling Green	Dan Haley	KFEC Cardinal Stadium, Louisville
1993	Covington Catholic	Lynn Ray	28-13	Lincoln County	Marty Jaggers	KFEC Cardinal Stadium, Louisville
1992	Highlands	Tom Duffy	15-6	Paducah Tilghman	Allan Cox	KFEC Cardinal Stadium, Louisville
1991	Bell County	Dudley Hilton	35-13	Meade County	Larry French	KFEC Cardinal Stadium, Louisville
1990	Paul Blazer	Vic Marsh	45-13	Lincoln County	Larry Phillips	KFEC Cardinal Stadium, Louisville
1989	Highlands	Tom Duffy	7-3	Paducah Tilghman	Allan Cox	KFEC Cardinal Stadium, Louisville
1988	Covington Catholic	Lynn Ray	30-24 OT	Paducah Tilghman	Allan Cox	KFEC Cardinal Stadium, Louisville
1987	Covington Catholic	Lynn Ray	16-6	Paducah Tilghman	Allan Cox	KFEC Cardinal Stadium, Louisville
1986	Owensboro	Larry Moore	14-0	Belfry	Philip Haywood	KFEC Cardinal Stadium, Louisville
1985	Paducah Tilghman	Allan Cox	29-14	Belfry	Philip Haywood	KFEC Cardinal Stadium, Louisville
1984	Danville	Tom Duffy	24-6	Hopkinsville	Mike Lewis	KFEC Cardinal Stadium, Louisville
1983	Conner	Bob Lewis	12-7	Franklin-Simpson	James Mathews	KFEC Cardinal Stadium, Louisville
1982	Highlands	Bill Herrmann	6-0	Franklin-Simpson	James Mathews	KFEC Cardinal Stadium, Louisville
1981	Highlands	Bill Herrmann	40-24	Elizabethtown	Duke Owen	KFEC Cardinal Stadium, Louisville
1980	Franklin-Simpson	James Mathews	16-0	Conner	Bob Lewis	KFEC Cardinal Stadium, Louisville
1979	Franklin-Simpson	James Mathews	33-0	Belfry	Dick Roddy	KFEC Cardinal Stadium, Louisville
1978	Russell	Ivan McGlone	17-7	Woodford County	Duke Owen	Hanger Field, EKU, Richmond
1977	Highlands	Bill Herrmann	6-0	Shelby County	Tom Becherer	Hanger Field, EKU, Richmond
1976	Lloyd Memorial	Jim Dougherty	24-0	Shelby County	Tom Becherer	Commonwealth Stadium, Lexington
1975	Highlands	Roger Walz	21-0	Franklin-Simpson	James Mathews	WKU, Bowling Green
1974	St. Xavier	Bill Glaser	48-14	Westport	Earl Browning	KFEC Cardinal Stadium, Louisville
1973	Trinity (Louisville)	Dave Moore	16-0	Southern	Hend. Wilson	KFEC Cardinal Stadium, Louisville
1972	Trinity (Louisville)	Jim Kennedy	21-0	Butler	Elmer Collina	KFEC Cardinal Stadium, Louisville
1971	Flaget	Pete Compise	7-7**	Thomas Jefferson	Jim Gray	KFEC Cardinal Stadium, Louisville
1970	Butler	Elmer Collina	20-0	Trinity (Louisville)	Jim Kennedy	KFEC Cardinal Stadium, Louisville
1969	St. Xavier	Leon Dunagan	15-0	Butler	Elmer Collina	KFEC Cardinal Stadium, Louisville
1968	Trinity (Louisville)	Jim Kennedy	29-18	Seneca	Ron Cain	KFEC Cardinal Stadium, Louisville
1967	Flaget	Norm Mackin	21-0	Thomas Jefferson	Jim Gray	KFEC Cardinal Stadium, Louisville
1966	DuPont Manual	Charlie Bentley	33-6	Butler	Milan Perpich	KFEC Cardinal Stadium, Louisville
1965	Seneca	Ron Cain	13-12	Flaget	Jim Kennedy	KFEC Cardinal Stadium, Louisville
1964	Male	Charlie Kuhn	27-0	Eastern	Charles Hord	KFEC Cardinal Stadium, Louisville
1963	Male	Charlie Kuhn	23-7	Waggener	Marty Deim	Manual Stadium, Louisville
1962	St. Xavier	Johnny Meihaus	7-6	Valley	Dallas Arnold	Manual Stadium, Louisville
1961	Flaget	Paulie Miller	41-13	Fairdale	Bubba Simpson	Manual Stadium, Louisville
1960	Male *	Charlie Kuhn	1-0	Eastern *	Emmett Goranflo	N/A
1959	DuPont Manual	Tom Harper	41-14	Durrett	Lloyd Redman	Manual Stadium, Louisville
		rommuper	TI 1T	Barrett	Lioya neuman	

\*\* Only game to end in a tie in championship history, prior to the adoption of National Federation tie-breaker. \* Eastern forfeited to Male because at that time, the state championship game was not played until the annual Male-Manual battle on Thanksgiving. Eastern accepted the county (Jefferson) championship, forfeiting the state title to Male.



# BRIDGESTONE

# **YOKOHAMA TIRES**

- Computer Balancing
- Shocks and Struts
- Brakes
- Alignments

- Passenger and Light Truck
- Large Truck
- Underground Mining & OTR Mining Tires

**TOYO TIRES** 

Oil. Lube & Filter

# **Ted & Debbie Cook** "Serving Southeastern Kentucky for 34 Years"

LONDON, KY 606-864-7721

HAZARD, KY 606-439-4511

**PIKEVILLE, KY** 606-432-0010

#### CRIDINON CRIDINON CRIDINON CRIDINON CRIDINON

# FRANKLIN-SIMPSON (14-0) vs. JOHNSON CENTRAL (13-1)



# 2016 Class 4A Russell Athletic/KHSAA Commonwealth Gridiron Bowl





# FRANKLIN-SIMPSON (14-0) vs. JOHNSON CENTRAL (13-1)



**OUICK FACTS** NAME: Franklin-Simpson CITY: Franklin COUNTY: Simpson ENROLLMENT: 907 NICKNAME: Wildcats COLORS: Blue & White SUPERINTENDENT: James Flynn PRINCIPAL: **Tim Schlosser** ATHLETIC DIRECTOR: Joey Kilburn **HEAD COACH: Doug Preston** LAST YEAR'S PLAYOFFS: Lost in 3rd Round South Warren 34, FS 7 **STATE TITLES (LAST):** 2 (1980) **RECORD IN STATE FINALS:** 2-5

#### 2016 SCHEDULE (14-0)

Date	Opponent	Result
Aug 19	Portland, TN	W, 46-0
Aug 26	at Caldwell County	W, 14-6
Sep 2	Metcalfe County	W, 55-6
Sep 9	at Greenwood	W, 24-20
Sep 16	Monroe County	W, 53-7
Sep 23	South Warren	W, 30-24
Sep 30	at Warren Central	W, 48-0
Oct 7	Allen County-Scottsville	W, 34-0
Oct 21	at Warren East	W, 41-18
Oct 28	at Russellville	W, 34-7
Nov 4	Hopkins County Central	W, 61-6
Nov 11	Allen County-Scottsville	W, 40-0
Nov 18	South Warren	W, 33-16
Nov 25	at John Hardin	W, 27-7

TEAM STATS							
14 - 0	Record (wins - losses)						
540	Points Scored this Season						
117	Points Allowed this Season						
3744	Rushing Yards						
405	Rushing Yards Allowed						
1506	Passing Yards						
982	Passing Yards Allowed						



**2016 FRANKLIN-SIMPSON WILDCATS** (pictured left to right) — BACK ROW: Justin Todd, Tedric Partinger, AJ Burr, Gavin Allen, Kaleb Dinkens, Hunter Sutton, Dylan Boggs, Dalton Hunter, Eric Amburgey. FOURTH ROW: Tre' Bass, Christian Depp, Carlos McKinney, Collin Preston, Jack Randolph, CJ Kern, Tre'von Goodnight, Shawn Woods, Jaden Garner, Jacob Clark, Ben Stringer, Brendan Hazel, Terry Lee Scarbrough. THIRD ROW: Isaac Donmeyer, Dylan Wallace, Dion Pearson, Treyvon Dunn, Saul Brady, James Baker, Parker McMillin, Cade Harvey, Rylan Thomas, Kyle Hunton, Cain Newland, JD Russell, Matthew Lumpkin, Matthew Holleman (Not Playing). SECOND ROW: Hayden Satterly, Coach Doug Preston, Coach Chris Pyles, Coach Josh Satterly, Coach Robert McDougal, Coach Matt Marsh, Coach Joey Venable, Coach Max Chaney. FRONT ROW: Maddie Alexander, Nick Hudson, Colton Hunter, Josh Nickolson, Ezra McCory, RJ Hewgley, Jordan Bass, Hunter Janes, Jackson Caudill, Mitch Estes, Cole Kirby, Tyler Doss, Josiah Robey, Tay Jones. Not Pictured: Sam Howard, Caelon Robey, Dre' Atkins, Steven Starks, Jevon Covington, Eli Workman.

#### INDIVIDUAL LEADERS

RUSHING	AttsYard	s Yo	ds/Gm	TD	
18 Brady, Saul	136-131	136-1314 94			
4 Robey, Josiah	77-108	77-1086 78			
40 McKinney, Carlos	143-65	8	47	12	
3 Caudill, Jackson	62-23	0	18	7	
10 Bass, Tre	19-15	8	12	1	
PASSING C	om-Att-Int	Pct.	Yds	TD	
3 Caudill, Jackson	71-130-2	54.6	1468	12	
13 Thomas, Rylan	3-9-0	33.3	38	0	
-					
RECEIVING	RecYard	s Yo	ds/Gm	TD	
4 Robey, Josiah	29-56	4	40.3	7	
30 Janes, Hunter	23-52	5	37.5	4	
6 Jones, Tavian	9-26	8	19.1	2	
18 Brady, Saul	5-5	4	3.9	0	
SCORING	TDs	FGs	PATs	Pts	
4 Robey, Josiah	22	0	0	132	
18 Brady, Saul	17	0	0	108	
40 McKinney, Carlos	11	0	0	66	
3 Caudill, Jackson	8	0	0	48	
9 Alexander, Madison	0	1	42	45	

#### TITLE GAME HISTORY

Year	Class	W/L	Score
1975	ЗA	L	Highlands 21, FS 0
1979	3A	W	FS 33, Belfry 0
1980	3A	W	FS 16, Conner 0
1982	3A	L	Highlands 6, FS 0
1983	3A	L	Conner 12, FS 7
1995	2A	L	Breathitt Co. 42, FS 35 (2OT)
2011	4A	L	Highlands 42, FS 14

# FRANKLIN-SIMPSON (14-0) vs. JOHNSON CENTRAL (13-1)





FRANKLIN-SIMPSON

Head Coach: Doug Preston Assistant Coaches: Max Chaney, Matt Marsh, LaRayco Mayberry, Robert McDougal, William Pyles, Josh Satterly, Joseph Venable

No.	Name	Ht.	Wt.	Pos.	Yr.	No.	Name	Ht.	Wt.	Pos.	Yr.
2	Tyler Doss	5' 11	215	TE/LB	SR	66	Eric Amburgy	6′ 1	184	OL/OL	FR
3	Jackson Caudill	6' 0	185	QB/LB	SR	68	Shawn Woods	5′9	230	OL/DL	SO
4	Josiah Robey	5' 11	155	RB/DB	SR	71	Eli Workman	6′2	212	OL/DL	FR
5	James Baker	5′7	177	RB/DB	JR	74	Cole Kirby	6′4	286	OL/DL	SR
6	Tavian Jones	5′ 10	151	RB/DB	SR	75	Mathew Hudson	5′ 10	243	OL/DL	JR
8	Collin Preston	5' 11	185	TE/LB	SO	77	Ben Stringer	5′ 10	190	OL/LB	SO
9	Madison Alexander	5' 8		К	SR	78	CJ Kern	5′ 10	269	OL/DL	SO
10	Tre Bass	5′7	160	QB/DB	SO	79	Brenden Hazel	5′ 8	204	OL/DL	SO
11	Parker McMillin	5' 9	145	WR/DB	JR	80	Jacob Clark	6′4	166	WR/DE	SO
12	Tedric Partinger	5′7	135	RB/DB	FR	83	Kyle Hunton	5′7	121	WR/DB	JR
13	Rylan Thomas	6′ 2	170	QB/DB	JR	84	Garner Jaden	5′ 10	146	WR/DB	SO
14	Jevon Covington	6' 5	185	WR/DE	SO	87	Isaac Donmeyer	5′ 10	160	TE/LB	JR
15	Dre Atkins	6′ 2	195	WR/LB	SO	90	Erza McCory	6′ 2	290	OL/DL	SR
16	Cain Newland	5′ 10	160	RB/DB	JR						
17	RJ Hewgley	5′ 10	161	TE/LB	SR						
18	Saul Brady	5′ 11	177	RB/DB	JR						
21	Cade Harvey	6' 0	190	RB/LB	JR						
23	Caelan Robey	5' 6		RB/DB	FR						
24	Josh Nickolson	5' 9	151	WR/DB	SR						
30	Hunter Janes	6′ 3	185	TE/DB	SR						
33	Gavin Allen	5' 9	139	RB/LB	FR						
35	Treyvon Dunn	5' 7	150	RB/DB	JR						
40	Carlos McKinney	6' 0	206	RB/LB	SO						
43	Kaleb Dinkens	5' 9	160	TE/DE	FR						
43	Steven Starks	6′ 1	235	TE/DL	JR						
50	Terry Scarborough	6′ 2	248	OL/DL	SO						
51	Dion Pearson	6′ 1	285	OL/DL	JR						
52	Trevon Goodnight	6′ 2	250	OL/DL	SO						
53	Colton Hunter	6′ 1	215	OL/DL	SR						
54	AJ Burr	6′ 2	206	OL/OL	FR						
55	Jack Randolph	6′ 3	255	OL/DL	SO						
56	Dylan Boggs	5' 10	160	OL/DL	FR						
57	Jordan Bass	6′ 2	230	OL/DL	SR						
58	Dylan Wallace	5' 11	195	OL/LB	JR						
59	Mitch Estes	5' 11	230	OL/DL	SR						
60	John JD Russell	6′ 1	215	OL/DL	JR						
61	Sam Howard	6' 0	213	OL/DL	SO						
62	Dalton Hunter	6' 2	250	OL/DL	FR						
63	Mathew Lumpkin	6′ 4	254	OL/DL	JR						
64	Nick Hudson	5' 11	248	OL/DL	SR						
65		-/ -		<b></b>		1					

160

OL/LB

FR

5′5

65

Justin Todd



# FRANKLIN-SIMPSON (14-0) vs. JOHNSON CENTRAL (13-1)



**OUICK FACTS** NAME: Johnson Central CITY: Paintsville COUNTY: Johnson ENROLLMENT: 1,113 NICKNAME: Golden Eagles COLORS: Black & Gold SUPERINTENDENT: Tom Salyer PRINCIPAL: Russell Halsey ATHLETIC DIRECTOR: Tommy McKenzie HEAD COACH: Jim Matney LAST YEAR'S PLAYOFFS: State Runner-up South Warren 36, JC 6 **STATE TITLES (LAST):** 0 **RECORD IN STATE FINALS:** 0-1

#### 2016 SCHEDULE (13-1)

Date	Opponent	Result
Aug 26	Capital, WV	W, 23-6
Sep 2	Lexington Catholic	W, 54-27
Sep 9	South Charleston, WV	W, 30-6
Sep 16	at Harlan County	W, 44-8
Sep 23	at Boyd County	W, 56-0
Sep 30	at East Carter	W, 57-7
Oct 7	Greenup County	W, 44-8
Oct 14	at Rowan County	W, 56-17
Oct 21	Ashland Blazer	W, 43-6
Oct 28	Belfry	L, 16-21
Nov 4	Scott	W, 54-7
Nov 11	Greenup County	W, 55-8
Nov 18	Ashland Blazer	W, 51-0
Nov 25	Wayne County	W, 51-0

TEAM STATS							
13 - 1	Record (wins - losses)						
634	Points Scored this Season						
121	Points Allowed this Season						
4530	Rushing Yards						
915	Rushing Yards Allowed						
1402	Passing Yards						
1112	Passing Yards Allowed						



**2016 JOHNSON CENTRAL GOLDEN EAGLES** (pictured left to right) — BACK ROW: JC Blanton, James Jude, Charlie Clatworthy, Greg Horn, Paul Patterson, John Blair, Jamie Kennedy, Jim Matney, Chris Pierce, Redford Lemaster, Jesse Peck, Jeff Burchett, Matt Fannin, Mark Saylers, Justin Arms. FIFTH ROW: Ethan Fannin, Braiden Castle, Hunter McCloud, Andrew Clifton, Jaxson Ratliff, Seth Dalton, Lamar Larry, Weston May, Devin Johnson. FOURTH ROW: JJ Blanton, CT Judd, Dalton Lawson, Ethan Owens, Dalton Woody, Dalton Holbrook, Jonathan Fraley, Byron Pierce, Garrett McCarty, Austin Wilder, Zach Goodwin, Riley Preece. THIRD ROW: Caleb Osborne, Gage Crider, Trevor May, Noah Blankenship, Zack Owens, Matt Horn, Joe Jackson, Taylor Blanton, Evan Adkins, Cody Rice, Eddie Patrick, Jake Headley. SECOND ROW: Steven Gound, Dawson Stalker, Chase Owens, Ethan Bingham, Marcus Wells, Blake Gamble, Alex Horn, Noah Frisby, Cody Wheeler, Nathan Begley, Curtis Dorton, Keith Morris. FRONT ROW: Colton Bayes, Grant VanHoose, Linzie Goble, Garrett McCloud, Jamie Robinson, Nathanael Wilcox, Geordon Blanton, Brady Taylor, Tyler Patrick, Johnsey Jayne, Devin Patrick, Aaron Butcher, Floyd Cox, Josh Ervin, Gunner Slone. Not Pictured: Corey Bailey, Garrett Spence, Dillon Conley, Tyler Tackett, Kyle Arms, Matt Workman, Brad Frisby, Jody Castle, Louie Stambaugh.

#### INDIVIDUAL LEADERS

RUSHING	AttsYards	Yo	ds/Gm	TD
6 Jackson, Joe	157-2049	157-2049		
32 Rice, Cody	44-543	44-543		
44 Slone, Gunner	90-480		34	9
8 Gamble, Blake	58-473		34	7
12 May, Trevor	69-408		31	9
PASSING	Com-Att-Int	Pct.	Yds	TD
16 Preece, Riley	62-87-3	71.3	1254	15
7 Blanton, Geordan	10-15-1	66.7	148	2
RECEIVING	RecYards	Yo	ds/Gm	TD
7 Blanton, Geordan	23-727		51.9	10
1 Frisby, Noah	19-337		24.1	4
8 Gamble, Blake	9-92		6.6	2
6 Jackson, Joe	5-31		2.2	0
32 Rice, Cody	4-73		6.1	0
SCORING	TDs F0	Gs	PATs	Pts
6 Jackson, Joe	31	0	0	192
7 Blanton, Geordan	13	0	0	80
8 Gamble, Blake	10	0	1	77
44 Slone, Gunner	10	0	0	64
98 Headly, Jake	0	3	44	62

#### TITLE GAME HISTORY

Year	Class	W/L	Score
2015	4A	L	S. Warren 36, Johnson Central 6

# FRANKLIN-SIMPSON (14-0) vs. JOHNSON CENTRAL (13-1)







Head Coach: Jim Matney Assistant Coaches: Justin Arms, John Blair, James Blanton, Matt Fannin, Brad Frisby, Jamie Kennedy, Paul Patterson, Jesse Peck, Mark Salyers, Matt Workman

<u>No.</u>	Name	Ht.	Wt.	Pos.	Yr.	<u>No.</u>	Name	Ht.	Wt.	Pos.	Yr.
1	Noah Frisby	6′3	215	TE/WR/DE	SR	62	Ethan Fannin	6′4	250		FR
3	Josh Ervin	6′ 3	225	TE/DL	SR	66	Eddie Patrick	6′3	200	OL/OL	SO
4	Steven Gound	5' 11		QB/WR/DB	JR	67	Chase Owens	6' 3	256	OL/DL	JR
5	Garret McCloud	5' 9	135	RB/DB	SR	68	Zach Owens	5' 11	175		SO
6	Joe Jackson	5′ 10	170	RB/DB	SO	69	Braiden Castle	6′ 1	250	OL/DL	FR
7	Geordan Blanton	5′7	135	QB/DB	SR	70	Dalton Woody	6' 0	275	OL/DL	SO
8	Blake Gamble	5′7	125	RB/DB	JR	71	Jaxson Ratliff	6′ 1	240	OL/K/DL	FR
9	Johnsey Jayne	6' 0	150	WR/DB	SR	72	Andrew Clifton	6′ 1	250	OL/DL	FR
10	Nathaniel Wilcox	6' 0	190	FB/LB	SR	73	Noah Blankenship	6' 0	270	OT/DT	SO
11	Floyd Cox	5′9	160	LB	SR	74	Dalton Holbrook	5′ 10	140	OL/DL	SO
12	Trevor May	5′9	160	QB/DB	JR	75	Dawson Stalker	6′2	270	OL/DL	JR
13	Cody Wheeler	6' 6	193	OL/LB	SR	77	Garrett Spence	6′ 1	230		FR
15	Jamie Robinson	6′3	215	TE/DE	SR	78	Dillon Conley	6' 0	271	OL	SR
16	Riley Preece	5′ 10	135	QB/DB	FR	79	Ethan Owens	5′ 10	245	OL/DL	SO
19	Colton Bayes	6′ 1	185	TE/WR/DE	SR	81	Seth Dalton	5' 11	160		FR
19	Lamar Larry	5′ 11	160	RB/DB	SO	82	CT Judd	5' 8	135		FR
20	Caleb Osborne	5′ 10	170	RB/DB	JR	83	JJ Blanton	6' 0	150		FR
21	Linzie Goble	5′7	151	RB/DB	SR	84	Tyler Tackett	5′ 10	140	WR/DE	JR
24	Taylor Blanton	5′ 10	140	WR/DB	SO	86	Austin Wilder	5′9	200	TE/DE	FR
30	Evan Adkins	6′3	215	QB/DE	SO	88	Jonathan Fraley	5′ 11	135		SO
32	Cody Rice	5′ 10		RB/DB	FR	89	Dalton Lawson	5′7			FR
33	Curtis Dorton	5′ 11	185	RB/DE	JR	90	Garrett McCarty	5′ 10	300		SO
34	Keith Morris	5′ 10	155	RB/DB	JR	98	Jake Headly	5' 6		К	FR
36	Logan Greene	4′ 1	100	FB/LB	FR		Corey Bailey	5′7	140		FR
37	Weston May	5′ 10	125	RB/WR/DB	FR						
38	Nathan Begley	5′ 11	160	RB	SO						
39	Devin Johnson	5′ 11	195	RB/DE	FR						
40	Alex Horn	5′ 10	216	FB/DL	SO						
41	Matt Horn	5′ 10	220	FB/DL	SO						
44	Gunner Slone	6′2	245	FB/LB	SR						
50	Devon Patrick	5′ 10	205	OL/LB	SR						
51	Aaron Butcher	5′7	225	OL	SR						
52	Hunter McCloud	6′ 1	175	LB	FR						
53	Brady Taylor	6′ 1	195	OL	SR						
55	Zach Goodwin	6′3	190		FR						
57	Byron Pierce	6′ 1	230	OL	SO						
58	Grant VanHoose	6′ 0	240		SR						
59	Gage Crider	6′ 2	264	OL/DL	FR						
60	Tyler Patrick	6' 0	196	OL/DE	SR						
61	Marcus Wells	5′ 10	200	OL/DL	JR						
~~											

230

OL/DL

JR

6′5

Ethan Bingham

62




### FRANKLIN-SIMPSON (14-0) vs. JOHNSON CENTRAL (13-1)

## 2015 CLASS 4A CHAMPIONSHIP REVIEW



State Champion - South Warren Spartans


**Player of the Game** Presented by Russell Athletic



Ryder Litten South Warren



Above and Beyond Award Bryan Cummings, South Warren



Kentucky National Guard Best & Brightest Award Bryce Workman, Johnson Central



#### 2015 RUSSELL ATHLETIC/KHSAA COMMONWEALTH GRIDIRON BOWL

South Warren (15-0) vs. Johnson Central (12-2) DEC. 6, 2015 at BOWLING GREEN, KY

#### Stadium: HOUCHENS-L.T. SMITH STADIUM Attendance: 8,461

Score by Quarters	1	2	3	4	Score
SOUTH WARREN	3	19	7	7	36
OHNSON CENTRAL	0	0	6	0	6

Scoring Summar

JCOII	ng Jummu	'y
1st	02:49	SW - ALEX COHRON 22 yd field goal [15-63; 7:10; JC 0, SW 3]
2nd	11:56	SW - CHASE JAPP 24 yd pass from RYDER LITTEN (ALEX COHRON kick failed) [4-37; 1:21; JC 0, SW 9]
	11:07	SW - DEVANTE COLTON 22 yd fumble recovery (ALEX COHRON kick failed) [0-0; 0:00; JC 0, SW 15]
	07:15	SW - KAYRON NAMVONG 9 yd run (ALEX COHRON kick) [6-30; 1:51; JC 0, SW 22]
3rd	08:36	JC - BRYCE SKAGGS 68 yd run (BRYCE WORKMAN pass failed) [3-86; 1:17, JC 6, SW 22]
	01:00	SW - JACOB WILDE 6 yd fumble recovery (ALEX COHRON kick) [0-0; 0:00; JC 6, SW 29]
4th	07:35	SW - AUSTIN MCELWAIN 8 yd run (ALEX COHRON kick) [6-42; 1:45; JC 6, SW 36]

Kickoff time: 7:35 PM End of Game: 9:54 PM Total elapsed time: 2:19 Officials: Referee: JIM GUTTERMAN; Umpire: SCOTT KLECKNER; Linesman: TONY GRIZOVIC; Line judge: THAD REID; Back judge: CRAIG RENGERING. Temperature: 49/FL 47; Wind: S 5 MPH; Weather: COOL AND CRISP

# FRANKLIN-SIMPSON (14-0) vs. JOHNSON CENTRAL (13-1) <u>4A STATE CHAMPIONSHIP HISTORY</u>

	Champion	Coach	Score	Runner-Up	Coach	Site
2015	South Warren	Brandon Smith	36-6	Johnson Central	Jim Matney	Houchens-LT Smith Stadium, Bowling Green
2014	Highlands	Brian Weinrich	49-42	Owensboro	Joe Prince	Houchens-L.T. Smith Stadium, Bowling Green
2013	Collins	Jerry Lucas	37-34	Highlands	Dale Mueller	Houchens-L.T. Smith Stadium, Bowling Green
2012	Highlands	Dale Mueller	47-0	Collins	Jerry Lucas	Houchens-L.T. Smith Stadium, Bowling Green
2011	Highlands	Dale Mueller	42-14	Franklin-Simpson	Tim Schlosser	Houchens-L.T. Smith Stadium, Bowling Green
2010	Boyle County	Larry French	21-14	Allen County-Scottsville	Brad Hood	Houchens-L.T. Smith Stadium, Bowling Green
2009	Boyle County	Larry French	42-39 20T	Lone Oak	Jack Haskins	Houchens-L.T. Smith Stadium, Bowling Green
2008	Bell County	Dudley Hilton	15-13	Bullitt East	Doug Preston	Papa John's Cardinal Stadium, Louisville
2007	Lexington Catholic	Bill Letton	49-7	Lone Oak	Jack Haskins	Papa John's Cardinal Stadium, Louisville
2006	Trinity (Louisville)	Bob Beatty	41-7	Ryle	Bryson Warner	Papa John's Cardinal Stadium, Louisville
2005	Trinity (Louisville)	Bob Beatty	14-6	St. Xavier	Mike Glaser	Papa John's Cardinal Stadium, Louisville
2004	St. Xavier	Mike Glaser	49-9	Scott County	Jim McKee	Papa John's Cardinal Stadium, Louisville
2003	Trinity (Louisville)	Bob Beatty	17-14	St. Xavier	Mike Glaser	Papa John's Cardinal Stadium, Louisville
2002	Trinity (Louisville)	Bob Beatty	59-56	Male	Bob Redman	KFEC Cardinal Stadium, Louisville
2001	Trinity (Louisville)	Bob Beatty	45-19	Male	Bob Redman	KFEC Cardinal Stadium, Louisville
2000	Male	Bob Redman	34-14	Trinity (Louisville)	Bob Beatty	KFEC Cardinal Stadium, Louisville
1999	St. Xavier	Mike Glaser	34-21 OT	Bryan Station	John Nochta	KFEC Cardinal Stadium, Louisville
1998	Male	Bob Redman	31-7	Tates Creek	Joe Ruddell	KFEC Cardinal Stadium, Louisville
1997	St. Xavier	Mike Glaser	3-0	Trinity (Louisville)	Chuck Servino	KFEC Cardinal Stadium, Louisville
1996	Nelson County	Mark Brown	35-34 OT	Paul Dunbar	Mike Meighan	KFEC Cardinal Stadium, Louisville
1995	St. Xavier	Mike Glaser	26-0	Henry Clay	Sam Simpson	KFEC Cardinal Stadium, Louisville
1994	Trinity (Louisville)	Dennis Lampley	21-7	Boone County	Owen Hauck	KFEC Cardinal Stadium, Louisville
1993	Male	Bob Redman	29-7	Shelby County	Tom Becherer	KFEC Cardinal Stadium, Louisville
1992	St. Xavier	Mike Glaser	3-0	Boone County	Owen Hauck	KFEC Cardinal Stadium, Louisville
1991	George Rogers Clark	Don Danko	28-21	St. Xavier	Mike Glaser	KFEC Cardinal Stadium, Louisville
1990	Trinity (Louisville)	Dennis Lampley	27-14	Warren Central	Joe Hood	KFEC Cardinal Stadium, Louisville
1989	Trinity (Louisville)	Dennis Lampley	28-14	Warren Central	Joe Hood	KFEC Cardinal Stadium, Louisville
1988	Trinity (Louisville)	Dennis Lampley	28-0	DuPont Manual	Steve Haag	KFEC Cardinal Stadium, Louisville
1987	Shelby County	Tom Becherer	17-14	Boone County	Owen Hauck	KFEC Cardinal Stadium, Louisville
1986	St. Xavier	Mike Glaser	27-14	Boone County	Owen Hauck	KFEC Cardinal Stadium, Louisville
1985	Trinity (Louisville)	Dennis Lampley	28-7	Lafayette	Tom Fee	KFEC Cardinal Stadium, Louisville
1984	Christian County	Dan Goble	14-10	Ballard	Bob Redman	KFEC Cardinal Stadium, Louisville
1983	Trinity (Louisville)	Roger Gruneisen	26-7	Owensboro	Larry Moore	KFEC Cardinal Stadium, Louisville
1982	Christian County	Dan Goble	10-3	Southern	Danny Dohn	KFEC Cardinal Stadium, Louisville
1981	Henry Clay	Jake Bell	20-7	DeSales	Ron Madrick	KFEC Cardinal Stadium, Louisville
1980	Trinity (Louisville)	Roger Gruneisen	31-8	Paducah Tilghman	Dan Haley	KFEC Cardinal Stadium, Louisville
1979	Butler	Joe Hood	21-7	Henry Clay	Jake Bell	KFEC Cardinal Stadium, Louisville
1978	St. Xavier	Mike Stewart	42-21	Tates Creek	Roy Walton	KFEC Cardinal Stadium, Louisville
1977	Trinity (Louisville)	Dave Moore	28-7	Greenup County	Bill Trent	KFEC Cardinal Stadium, Louisville
1976	Trinity (Louisville)	Dave Moore	28-24	Henderson County	Mojo Hollowell	Commonwealth Stadium, Lexington
1975	St. Xavier	Bill Glaser	20-0	Paul Blazer	Herb Conley	KFEC Cardinal Stadium, Louisville

#Cardinal Stadium refers to the Kentucky Fair and Exposition Center



**CONGRATULATIONS KHSAA ON 100 YEARS!** 

Ø

FOR 16 YEARS!

THE









# **OPENING DAY**

# APRIL 13 | 7:05PM







# BOWLING GREEN (14-0) vs. PULASKI COUNTY (12-2)





Copyright © 2016 Kentucky High School Athletic Association



### BOWLING GREEN (14-0) vs. PULASKI COUNTY (12-2)



**OUICK FACTS** NAME: **Bowling Green** CITY: **Bowling Green** COUNTY: Warren ENROLLMENT: 1,229 NICKNAME: Purples COLORS: Purple & Old Gold SUPERINTENDENT: Gary Fields PRINCIPAL: William King ATHLETIC DIRECTOR: DG Sherrill **HEAD COACH:** Kevin Wallace LAST YEAR'S PLAYOFFS: State Champions Bowling Green 21, Pulaski Co. 7 **STATE TITLES (LAST):** 5 (2015) **RECORD IN STATE FINALS:** 5-4

#### 2016 SCHEDULE (14-0)

Date	Opponent	Result
Aug 20	vs. John Hardin	W, 48-22
Aug 26	Christian County	W, 42-22
Sep 2	St. Xavier	W, 31-10
Sep 9	at Owensboro	W, 47-0
Sep 16	at Warren Central	W, 60-0
Sep 23	Central Hardin	W, 55-7
Sep 29	at Grayson County	W, 61-0
Oct 14	at Barren County	W, 50-0
Oct 21	Greenwood	W, 50-0
Oct 28	at McCracken County	W, 42-14
Nov 4	Marshall County	W, 43-14
Nov 11	Christian County	W, 44-29
Nov 18	Owensboro	W, 50-21
Nov 25	at Fern Creek	W, 34-7

#### TEAM STATS

14 - 0	Record (wins - losses)
657	Points Scored this Season
146	Points Allowed this Season
2015	Rushing Yards
1531	Rushing Yards Allowed
3788	Passing Yards
1312	Passing Yards Allowed



2016 BOWLING GREEN PURPLES (pictured left to right) — FRONT ROW: #2 Deangleo Wilson, #76 Charles Tooley, #10 Clark Payne, #21 Austin Echols, #26 Jade Smith, #78 Dalan Cofer, #82 Garrett Strickler, #23 Jamale Carothers, #50 DeCarlo Halcomb, #1 Luke Brown, #59 Kris Napier, #47 Jhamir White, #22 Rashad Darden. SECOND ROW: #88 Kyle Bragg, #72 Hunter Bradshaw, #86 Trevor Cockerham, #80 Grant Kessler, #68 Alex Perkinson, #95 Lee Ramsey, #81 Will Pride, #4 Tyler Stahl, #66 Christian Hotchkiss, #62 Allen Powell, #83 Kyran Jones, #32 Tyelin Finley. THIRD ROW: #39 Trey Jones, #56 Gabriel Osorio-Saavedra, #40 Trey Potter, #36 Devan Jackson, #34 Tyrek Williams, #3 Austin Brown, #24 Jason Beason, #16 Ziyon Kenner, #8 Nash Hightower, #41 Brice Deglow, #15 Jaquise Williams, #31 Jeremy Pinkard, #6 Beau Buchanan. FOURTH ROW: #75 Tucker Middleton, #57 Matthew Miller, #64 Jaidon Collins, #12 Hayden Crosby, #74 Jacob Ellis, #48 Jaden Harris, #35 Miles Smith, #28 Michael Carter, #89 Ethan Atkinson, #52 Timothy Getch, #58 Dakota Jackson, #55 Jake Wilson. FIFTH ROW: #71 Ben Sexton, #65 David Sansom, #17 Zayne Harpool, #63 Cam Withrow, #14 Terrianus Hall, #73 Trekalvin Cofer, #53 William Gray, #44 Ethan Klein, #25 Jamil Smith, #70 Sam Vitale, #85 Tyler Littlepage, #46 Logan Pillow. SIXTH ROW: #30 Nathan Trawick, #11 Max Payne, #84 Harris Tomblinson, #98 Torrez Hampton, #49 Davis Tomblinson, #13 Harrison Riggs, #87 Liam Sledge, #42 LaKeithio Matthews, #9 Evan Spader, #7 Vito Tisdale, #89 Tucker Prieskorn, #92 Scotty Brown, #77 Sam Napier, #99 Kendall Pearson. SEVENTH ROW: #33 Baylee Roberts, #22 Jesse Wright, #20 Dazhom Blakey, #96 Ivan Drobocky, #37 Keaton Oldham, #53 William Gray, #45 Deandre Boyd, #51 Greg Ovalles, #69 Terrion Thompson, #22 Cordavious Edmonds, #79 Dylan Glass, #54 Billy Larkin. EIGHTH ROW: Asst. Coach Nick Baisch, #93 Jacob Deglow, #60 Nathan Briley, #37 Brendan McMichael, #47 Dalton Major, #48 Terry Alexander, #32 Jayvon Collins, Asst. Coach Rickey Shive. BACK ROW: Asst. Coach Tyreon Clark, Head Coach Kevin Wallace, Asst. Coach Steve Dotson, Asst. Coach Junior Hayes, Asst. Coach Demont Franklin, Asst Coach Chase Proctor, Asst. Coach Curtis Cotton, Asst. Coach Blake Settle, Asst. Coach Kyle McGraw, Asst. Coach Mark Spader, Asst. Coach Billy Lindsey, Asst. Coach Chuck Glass.

#### INDIVIDUAL LEADERS

RUSHING	AttsYard	ls Y	ds/Gm	TD
23 Carothers, Jamale	169-128	2	92	23
2 Wilson, Deangelo	18-23	4	17	4
25 Smith, Jamil	22-18	4	15	3
7 Tisdale, Vito	14-18	0	14	3
16 Kenner, Ziyon	19-11	2	9	2
PASSING C	Com-Att-Int	Pct.	Yds	TD
10 Payne, Clark	200-293-4	68.3	3562	42
6 Buchanan, Beau	25-41-0	61.0	225	3
2 Wilson, Deangelo	1-2-1	50.0	1	0
RECEIVING	RecYard	ls Y	ds/Gm	TD
2 Wilson, Deangelo	62-115	4	82.4	15
23 Carothers, Jamale	40-77	3	55.2	10
16 Kenner, Ziyon	40-62	7	48.2	5
1 Brown, Luke	35-70	3	54.1	8
82 Strickler, Garrett	15-12	0	9.2	2
SCORING	TDs	FGs	PATs	Pts
23 Carothers, Jamale	33	0	0	202
2 Wilson, Deangelo	20	0	0	124
95 Ramsey, Lee	0	4	54	66
1 Brown, Luke	8	0	0	48
16 Kenner, Ziyon	8	0	0	48

#### TITLE GAME HISTORY

Year	Class	W/L	Score
1994	ЗA	L	Cov. Catholic 24, BG 21
1995	3A	W	BG 28, Highlands 12
2005	3A	L	Lexington Catholic 49, BG 21
2006	3A	L	Covington Catholic 27, BG 8
2007	5A	L	Highlands 28, BG 7
2011	5A	W	BG 55, Anderson County 3
2012	5A	W	BG 34, Cooper 20
2013	5A	W	BG 49, Pulaski County 14
2015	5A	W	BG 21, Pulaski County 7

# BOWLING GREEN (14-0) vs. PULASKI COUNTY (12-2)





BOWLING GREEN Pumples (14=0))

Head Coach: Kevin Wallace

Assistant Coaches: Nick Baisch, Tyreon Clark, Curtis Cotton, Steve Dotson, Demont Franklin, Chuck Glass, Billy Lindsey, Kyle McGraw, Chase Proctor, Blake Settle, Rickey Shive, Tyler Siddens, Mark Spader

<u>No.</u>	Name	Ht.	Wt.	Pos.	Yr.	<u>No.</u>	Name	Ht.	Wt.	Pos.	Yr.
1	Luke Brown	5′10	159	WR	SR	56	Gabriel Osorio-Saavedr		227	Т	JR
2	Deangelo Wilson	5′ 10	157	WR	SR	57	Nathan Briley	5′9	172	LB	JR
4	Tyler Stahl	5′ 11	152	DB	SR	58	Dakota Jackson	5′ 10	183	LB	SO
5	Jaylen Cornwell	5′ 11	163	S	SO	59	Kris Napier	5′11	215	С	SR
6	Beau Buchanan	6' 2	162	QB	SO	60	Matthew Miller	6′ 1	221	т	FR
7	Vito Tisdale	6′ 2	184	RB/CB	FR	61	Frank Jones	5′9	202	G	FR
8	Nash Hightower	5' 10	138	WR	JR	62	Allen Powell	6' 5	290	G	SR
9	Evan Spader	5' 9	150	SS	FR	63	Cam Withrow	5′10	225	Т	SO
10	Clark Payne	6′ 2	170	QB	SR	64	Jaidon Collins	5′9	171	DE	JR
11	Max Payne	5′ 11	146	QB	FR	65	David Sansom	6' 0	225	т	SO
12	Hayden Crosby	5′ 10	151	QB	JR	66	Christian Hotchkiss	6′ 2	273	DT	SR
13	Austin Brown	5' 8	130	WR	JR	67	Matthew McCathron	5′9	236	G	JR
13	Harrison Riggs	5' 8	130	WR	SO	68	Alex Perkinson	5′9	167	OLB	SR
14	Terrianus Hall	5′ 10	148	DB	SO	69	Terrion Thompson	5′9	199	G	FR
15	Jaquise Williams	5′9	152	LB	SO	70	Sam Vitale	6′ 2	270	С	SO
16	Ziyon Kenner	5' 10	165	WR	JR	71	Ben Sexton	5′ 10	186	Ċ	JR
17	Zayne Harpool	5'7	150	LB	SO	72	Hunter Bradshaw	5'9	234	T	JR
18	Brendan McMichael	6'0	158	QB	FR	73	Trekalvin Cofer	6' 0	285	Ċ	SO
19	Cordavious Edmonds	5'9	135	RB/DB	SO	74	Jacob Ellis	5' 10	304	OL	JR
21	Austin Echols	5'9	141	DB	SR	75	Tucker Middleton	6' 5	275	ÖL	JR
22	Rashad Darden	6′ 1	178	OLB	SR	76	Charles Tooley	6' 2	257	T	SR
23	Jamale Carothers	5'9	184	RB	SR	77	Sam Napier	5'8	157	ċ	FR
24	Jason Beason	6′ 1	205	LB	JR	78	Dalan Cofer	6′ 1	201	DE	SR
25	Jamil Smith	5'6	134	DB	so	79	Dylan Glass	6' 1	183	T	FR
26	Jade Smith	5'9	155	DB	SR	80	Grant Kessler	5'4	118	WR	JR
27	Justice Dingle	6' 2	230	LB	JR	81	Will Pride	5'9	116	WR	SR
28	Michael Carter	5'9	142	RB	so	82	Garrett Strickler	6' 3	192	TE	SR
29	Ethan Atkinson	5' 10	150	CB	so	83	Kyran Jones	6'6	168	TE	SR
30	Nathan Trawick	5' 11	176	OLB	FR	84	Harris Tomblinson	6' 0	150	LB	SO
31	Jeremy Pinkard	6'0	161	OLB	FR	85	Tyler Littlepage	5'9	126	WR	so
32	Tyelin Finley	5'7		CB	SR	86	Trevor Cockerham	5'8	146	DB	JR
33	Baylee Roberts	5'8	149	WR	FR	87	Liam Stipe	5'7	102	WR	SO
34	Tyrek Williams	5'9	149	DB	JR	88	Kyle Bragg	5'7	112	DB	JR
35	Miles Smith	5′5′	154	DB	SO	89	Tucker Prieskorn	5'8	131	DB	FR
36	Devan Jackson	6' 3	180	OLB	JR	91	Ibraham Bah	5'6	131	DB	SO
37	Keaton Oldham	5' 10	188	OLB	FR	92	Scottie Brown	5'8		WR	FR
38	Ja yvan Collins	5'6		RB	FR	92	Jacob Deglow	5 8	102	DB	FR
39	Trey Jones	5' 10	155	DB	JR	94		5'8	138	K/P	FR
		5'7				-	Dalton Major				
40	Trey Potter	-	145	WR	JR	95 96	Lee Ramsey	5' 10	152	K	SR
41	Brice Deglow LaKeithio Matthews	5′ 8 5′ 9	153	WR	SR	96	Ivan Drobocky	6′ 0 5′ 7	176	TE	FR
42			130	WR	SO	-	Terry Alexander	-		LB	FR
44	Ethan Klein	5' 10	143	OLB	SO	98	Torrez Hampton	5'9	219	DT	SO
45	Deandre Boyd	6' 1	167	WR	FR	99	Kendall Pearson	5'7		DE	FR
46	Logan Pillow	5' 11	145	DB	SO		Joseph Boyd	5'6		DB	FR
47	Jhamir White	5'9	198	LB	SR		Hunter Campbell	5'8	143	LB	FR
48	Jaden Harris	5'8	161	DB	JR		Alton Cherry	5' 10		OLB	FR
49	Davis Tomblinson	5' 11	140	DB	SO		Horace Graham	5'8		DB	FR
50	DeCarlo Halcomb	5'9	240	DT	SR		Donovan Greene	5'9			FR
51	Greg Ovalles	5'7	176	DT	FR		Ben Meza	5'9		TE	FR
52	Timothy Getch	5'9	200	DE	SO		Trent Wade	5' 8		DB	FR
53	William Gray	5' 10	245	G/DT	SO						
55	Jake Wilson	6′ 2	215	Т	SO						



### BOWLING GREEN (14-0) vs. PULASKI COUNTY (12-2)



**OUICK FACTS** NAME: Pulaski County CITY: Somerset COUNTY: Pulaski **ENROLLMENT:** 1,193 NICKNAME: Maroons COLORS: Maroon & White SUPERINTENDENT: Steve Butcher **PRINCIPAL: Rodney McAninch** ATHLETIC DIRECTOR: **Brian Miller HEAD COACH:** John Hines LAST YEAR'S PLAYOFFS: State Runner-up Bowling Green 21, Pulaski Co. 7 **STATE TITLES (LAST):** 1 (2014) **RECORD IN STATE FINALS:** 1-2

#### 2016 SCHEDULE (12-2)

Opponent	Result
Harlan County	W, 26-14
Scott County	L, 19-48
at Russell County	W, 48-8
Rockcastle County	W, 32-13
at Madison Southern	W, 28-14
at Henry Clay	W, 40-21
Lincoln County	W, 60-31
at South Laurel	W, 28-27
at Southwestern	L, 6-21
Bourbon County	W, 49-38
Harlan County	W, 14-12
at Whitley County	W, 41-28
at Southwestern	W, 41-27
South Oldham	W, 62-55
	Harlan County Scott County at Russell County Rockcastle County at Madison Southern at Henry Clay Lincoln County at South Laurel at Southwestern Bourbon County Harlan County at Whitley County at Southwestern

#### TEAM STATS

12 - 2	Record (wins - losses)
494	Points Scored this Season
357	Points Allowed this Season
1988	Rushing Yards
2503	Rushing Yards Allowed
2981	Passing Yards
2089	Passing Yards Allowed



**2016 PULASKI COUNTY MAROONS** (pictured left to right) — FRONT ROW: Jake Johnson, Cainen Daniels, Matt Hendricks, Ricky Maxey, Dylan Hopkins, Gage Simpson, Coach John Hines, Evan Mercer, Kolton Adams, Harley Owens, Daniel Mink, Jaxon Morgan, Chris Perkins, Jackson Mobley. SECOND ROW: Blake Turner, (40 no longer with team), Trent Saylor, Isaac Ritchie, Adam Tomlinson, (26 no longer with team) Coach Jacob Denney, Coach David Seward, Brice Jackson, Jimmy Griffin, Alex King, Cullen Cox, Lucas Stigall, Kyler, Hall, Clayton Purvis. THIRD ROW: Konner Hargis, Dylan Hughes, (85 no longer with team) Elias Sanchez, Chase Parmelee, Coach Joey Warren, Coach Stan Andrews, Caden Dobbs, Jason Mercer, Jake New, (1 no longer with team) Ethan Casada, Austin Hines. FOURTH ROW: (33 no longer with team) Cody Daniel, Cole Gates, Ethan Holt, Wiley Cain, Coach Mike Morgan, Coach Josh Roberts, Blake Burton, Jett Phillippi, Jordon Lanter, Ethan Fuentes, Trae Griffith. BACK ROW: Trevor Ridner, Tyler Baugh, Zach Ferris, Coach Jason Roberts, Coach Steven Godby, Grant Oakes, Jake Sloan, Michael Hines.

#### INDIVIDUAL LEADERS

RUSHING	AttsYard	ds Yo	ds/Gm	TD
33 Conwell, Jaylon	93-48	36	54	2
2 Johnson, Jake	22-17	/3	12	2
28 New, Jacob	54-54	11	42	7
34 Gates, Cole	46-33	46-330		2
12 Hopkins, Dylan	44-23	44-235		5
PASSING	Com-Att-Int	Pct.	Yds	TD
11 Cain, Wiley	156-262-5	59.5	2095	24
18 Hendricks, Matt	76-115-4	66.1	817	9
2 Johnson, Jake	4-5-0	80.0	55	1
RECEIVING	RecYard	ds Yo	ds/Gm	TD
2 Johnson, Jake	129-161	3	115.2	17
21 Sloan, Jake	43-48	32	34.4	5
33 Conwell, Jaylon	13-15	51	16.8	1
18 Hendricks, Matt	11-20	)3	14.5	3
28 New, Jacob	7-13	80	10.0	2
SCORING	TDs	FGs	PATs	<u>Pts</u>
2 Johnson, Jake	24	0	0	148
28 New, Jacob	14	0	0	88
6 Maxey, Rickey	10	0	0	62
15 McAlpin, Jaxson	0	0	42	42
12 Hopkins, Dylan	6	0	0	36

#### TITLE GAME HISTORY

Year	Class	W/L	Score
2013	5A	L	Bowling Green 49, Pulaski Co. 14
2014	5A	W	Pulaski Co. 14, Graves Co. 7
2015	5A	L	Bowling Green 21, Pulaski Co. 7

# BOWLING GREEN (14-0) vs. PULASKI COUNTY (12-2)





PULASKI COUNTY Maroons ((12-2))

Head Coach: John Hines

Assistant Coaches: Stanley Andrews, Jacob Denney, Stephen Godby, Michael Morgan, Jason Roberts, Josh Roberts, David Seward, Joey Warren

No.	Name	Ht.	Wt.	Pos.	Yr.	<u>No.</u>	Name	Ht.	Wt.	Pos.	Yr.
2	Jake Johnson	5′ 10	155	WR/FS	SR	70	Trent Saylor	5'7	285	T/DE	FR
4	Jaxon Morgan	5′ 10	161	TE/OLB	SR	73	Blake Turner	5' 8	301	T/DE	JR
5	Blake Burton	5′ 10	147	QB/FS	FR	74	Dylan Hughes	5′7	218	C/DE	FR
6	Rickey Maxey	5′ 10	195	<b>RB/ILB</b>	SR	76	Jimmy Griffin	6′ 1	246	C/G/DE	JR
7	Konner Hargis	5′ 10	190	C/LB	FR	77	Zach Ferris	6' 5	222	G/DE	JR
8	Jackson Mobley	5' 8	174	QB/ILB	SR	78	Ethan Fuentes	5' 11	291	G/NT	FR
10	Chris Perkins	5'7	158	TE/OLB	JR	80	Cainen Daniels	5′7	135	WR/CB	FR
11	Wiley Cain	6′2	178	QB/FS	SO	80	Trevor Ridner	6' 3	235	TE/DE	SR
12	Dylan Hopkins	5' 9	165	RB/WR/CB	SR	82	Adam Tomlinson	5' 6	127	WR/CB	SO
13	Austin Hines	5' 9	166	WR/CB	SO	88	Elias Sanchez	5' 5	186	G/DE	FR
14	Harley Owens	5'7	132	WR/FS	JR						
15	Jaxson McAlpin	5' 6	138	К	FR						
16	Brice Jackson	5′4	124	WR/CB	FR						
18	Matt Hendricks	6' 0	184	QB/TE/SS	JR						
20	Gage Simpson	5' 9	130	WR/CB	SO						
21	Jake Sloan	6' 3	171	WR/CB	FR						
22	Chase Parmelee	6' 0	204	TE/LB	FR						
24	Evan Mercer	5' 9	152	<b>RB/OLB</b>	FR						
25	Clayton Purvis	6' 0	170	TE/OLB	SR						
27	Ethan Casada	5′ 10	172	WR/CB	SO						
28	Jacob New	5' 9	158	WR/SS	SR						
31	Alex King	6' 0	178	TE/OLB	JR						
32	Kolton Adams	5' 6	114	<b>RB/WR/FS</b>	JR						
33	Jaylon Conwell	5′ 10	162	RB/SS	SR						
34	Cole Gates	6' 0	190	RB/LB	JR						
35	Grant Oakes	6′ 2	182	WR/CB	FR						
42	Isaac Ritchie	5′7	152	RB/SS	FR						
43	Caden Dobbs	5′9	166	<b>RB/OLB</b>	FR						
44	Michael Hines	5′ 11	221	G/ILB	FR						
45	Lucas Stigall	5′ 10	162	WR/CB	JR						
46	Trae Griffith	5′ 10	172	TE/OLB	SO						
51	Daniel Mink	6' 0	181	G/OLB	SR						
55	Ethan Holt	6′2	255	T/NT	SO						
56	Tyler Baugh	6′3	255	TG/DE	SR						
57	Cullen Cox	5' 9	234	C/DE	SR						
58	Cody Daniel	6′ 1	181	OT/DE	SR						
59	Jordan Lanter	6' 0	233	G/DE	FR						
61	Kyler Hall	5'7	232	G/DE	JR						
62	Jason Mercer	5' 8	203	G/DE	JR						
63	Devon Tolson	5′ 11	242	G/DE	FR						
65	Jett Phillippi	5′ 11	239	T/DE	FR						

Watch the Championship Games live at KHSAA.tv




### BOWLING GREEN (14-0) vs. PULASKI COUNTY (12-2)

### 2015 CLASS 5A CHAMPIONSHIP REVIEW




State Champion - Bowling Green Purples


Player of the Game Presented by Russell Athletic



Dalan Cofer Bowling Green



Riherds.com Above and Beyond Award Andrew Spader, Bowling Green



Kentucky National Guard Best & Brightest Award Jessie Whitaker, Pulaski County



#### 2015 RUSSELL ATHLETIC/KHSAA COMMONWEALTH GRIDIRON BOWL Bowling Green (14–1) vs. Pulaski County (13–2)

DEC. 5, 2015 at BOWLING GREEN, KY Stadium: HOUCHENS-L.T. SMITH STADIUM Attendance: 7,755

Score by Quarters	1	2	3	4	Score
BOWLING GREEN	0	14	0	7	21
PULASKI COUNTY	7	0	0	0	7

Scori	Scoring Summary						
1st	11:39	PUL - GEORGE GREGORY 3 yd run (DEREK BURGETT kick) [2-20; 0:21; PUL 7, BG 0]					
2nd	07:58	BG - DEANGELO WILSON 66 yd pass from CLARK PAYNE (LEE RAMSEY kick) [1-66; 0:18; PUL 7, BG 7]					
	03:12	BG - TREY FANT 77 yd punt return (LEE RAMSEY kick) [0-0; 0:00; PUL 7, BG 14]					
4th	07:05	BG - JACOB YATES 1 yd run (LEE RAMSEY kick) [6-48; 2:51; PUL 7, BG 21]					

Kickoff time: 8:55 PM End of Game: 11:25 PM Total elapsed time: 2:30 Officials: Referee: JOE FRANK; Umpire: BRANDON SHIELDS; Linesman: MANNY GONZALEZ; Line judge: MATT RISE; Back judge: DAVID WHITLEY. Temperature: 36/FL 36; Wind: CALM; Weather: CLEAR AND COLD

### BOWLING GREEN (14-0) vs. PULASKI COUNTY (12-2) 5A STATE CHAMPIONSHIP HISTORY

Year	Champion	Coach	Score	Runner-Up	Coach	Site
2015	Bowling Green	Kevin Wallace	21-7	Pulaski County	John Hines	Houchens-LT Smith Stadium, Bowling Green
2014	Pulaski County	John Hines	14-7	Graves County	Lance Gregory	Houchens-L.T. Smith Stadium, Bowling Green
2013	Bowling Green	Kevin Wallace	49-14	Pulaski County	John Hines	Houchens-L.T. Smith Stadium, Bowling Green
2012	Bowling Green	Kevin Wallace	34-20	Cooper	Randy Borchers	Houchens-L.T. Smith Stadium, Bowling Green
2011	Bowling Green	Kevin Wallace	55-3	Anderson County	Mark Peach	Houchens-L.T. Smith Stadium, Bowling Green
2010	Highlands	Dale Mueller	50-0	Christian County	Steve Lovelace	Houchens-L.T. Smith Stadium, Bowling Green
2009	Highlands	Dale Mueller	35-7	John Hardin	Mark Brown	Houchens-L.T. Smith Stadium, Bowling Green
2008	Highlands	Dale Mueller	35-15	Christian County	Steve Lovelace	Papa John's Cardinal Stadium, Louisville
2007	Highlands	Dale Mueller	28-7	Bowling Green	Kevin Wallace	Papa John's Cardinal Stadium, Louisville





*KENTUCKY HIGH SCHOOL ATHLETIC ASSOCIATION* <sup>©</sup> Think you have what it takes to be an official?

# **SIGN UP NOW!**













Find out what an officiating career can mean to you! Contact the KHSAA for further details. (859) 299-5472 or www.khsaa.org.

#### Watch the Championship Games live at KHSAA.tv

# ONE SIP AND YOU'RE THERE

# CONGRATULATIONS ON MAKING IT TO STATE!

WE KNOW A LITTLE SOMETHING ABOUT HARD WORK AND PERSEVERANCE, HOW ELSE WOULD WE HAVE BECOME A KENTUCKY FAVORITE SINCE 1926?

DRINK



EST 1926

# TRINITY (LOU.) (14-0) vs. LAFAYETTE (13-1)



BOWL \*



### TRINITY (LOU.) (14-0) vs. LAFAYETTE (13-1)



**OUICK FACTS** NAME: Trinity (Louisville) CITY: Louisville COUNTY: Jefferson ENROLLMENT: 1,189 NICKNAME: Shamrocks COLORS: Green & White SUPERINTENDENT: Leisa Schulz **PRINCIPAL:** Rob Mullen **ATHLETIC DIRECTOR:** Rob Saxton **HEAD COACH: Bob Beatty** LAST YEAR'S PLAYOFFS: Lost in 3rd Round Male 20, Trinity (Lou.) 19 **STATE TITLES (LAST):** 23 (2014) **RECORD IN STATE FINALS:** 23-4

#### 2016 SCHEDULE (14-0)

Date	Opponent	Result
Aug 19	at Ensworth, TN	W, 14-7
Aug 26	Brentwood Academy, TN	W, 35-21
Sep 2	at Lafayette	W, 45-7
Sep 9	Male	W, 37-34
Sep 16	at Pleasure Ridge Park	W, 29-10
Sep 23	Jeffersontown	W, 70-0
Sep 30	St. Xavier	W, 35-13
Oct 7	at Eastern	W, 56-0
Oct 14	Seneca	W, 58-0
Oct 21	Ballard	W, 55-0
Nov 4	Ohio County	W, 69-0
Nov 11	Eastern	W, 49-0
Nov 18	Ballard	W, 63-20
Nov 25	St. Xavier	W, 24-14

IEAN	1 3 I A I 3
14 - 0	Record (wins - losses)
639	Points Scored this Season
126	Points Allowed this Season
3081	Rushing Yards
719	Rushing Yards Allowed
2516	Passing Yards
1940	Passing Yards Allowed

TEANA CTATO



2016 TRINITY (LOU.) SHAMROCKS (pictured left to right) — FRONT ROW: Jacob Gonzales, Jovan Smith, Jovel Smith, Jermaine Jackson, Noah Ellison, Robbie Lewis, Roderick Thomas, Justin Ritchie, Noah Hoffman, Ahmad Johnson, Zyan Bethel, Damon Johnson, Darian Story, Colin McKinley, Luke Eskins, Matt Coontz, Isaac Martin, Cambron Wessel. SECOND ROW: Jean Claude Diehl, Spincer Graves, Lee Isaacs, Eric Barry, Dylan Wise, Sam Werner, Miles McKinney, Alec McGuire, Evan Fuson, Spencer Kelley, Sasha Bojanowski, Anthony Timmering, Zach Williams, Cole Spencer, John Lage, Ryan Lichtefeld, Bryce Jones. THIRD ROW: Matthew Thorpe, Thomas Crawford, Kyle Liebert, Spencer Blackburn, Baron Hoffman, Lucas Meiners, Nick Cardosi, Ethan Hull, Christian Dissell, Vaque Dennis, Nick Strothman, Christian English, Nick Bohn, Noah Baugher, Santana Jones, Callum Peters. FOURTH ROW: Dalton McGhee, Brett Tully, Aaron Abend, David Spalding, Sha-Cobe Bailey, Cody Auxier, John Gilkison, Matt Pfeifer, Will Schroeder, Trey Ruckriegel, Kyle Sears, Arak McDuffey, Alex Wilson, Gordon Oliver, Ben Peele, Caleb Murray. FIFTH ROW: Geremiah Smith, Stephen Herron, Rondale Moore, Jaylen Roberson, Jake Saylor, Michael Cox, Griffin Dodd, Andrew Schelb, Tyler Mackey, Jacob Dingle, Frederich Ott, Justin Conrad, Casey Stengel, Blake Hurst, Trenton Lewis. SIXTH ROW: Jack Malcolm, Jake McKean, Jacob McCarthy, Luke McGuire, Trever Goldsmith, Liam Gray, Chris Gray, Sam Batcheldor. Adam Cash, Sean Howard, Eric Harbrecht, Mccauley Beck, Darian Robinson, Jaden Western, Wyatt Hoefer, Maxwell Steurer, Dylon Martin. SEVENTH ROW: Thad Maxwell, David Florence, Austin Gonsalves, Kaden Kulmer, Jarrod Casey, Hays Galloway, DeKaleb Thomas. BACK ROW: Bill Cubbage ATC, Coach Gary Owens, Coach Oscar Brohm, Coach Tom Fox, Coach Cliff Dawson, Coach Rob Piercy, Coach Andrew Coverdale, Coach Bob Beatty, Coach Nathan Leslie, Coach Michael Snyder, Coach Chad Carpenter, Coach Devian Logan, Coach Jay Cobb, Coach Michael Fox, Audrey Baricovich ATC.

#### INDIVIDUAL LEADERS

RUSHING	AttsYard	ds N	′ds/Gm	TD
3 Thomas, Roderick	144-94	12	67	15
27 Smith, Jovan	124-81	1	58	7
5 Blackburn, Spencer	102-62	21	48	26
20 Tully, Brett	5-4	13	43	1
1 Moore, Rondale	1-1	7	6	0
PASSING C	om-Att-Int	Pct	. Yds	TD
5 Blackburn, Spencer	160-234-3	68.4	2355	32
4 Bohn, Nick	8-11-0	72.7	101	2
RECEIVING	RecYard	ds N	′ds/Gm	TD
83 Ellison, Noah	38-48	36	34.7	8
6 Smith, Jovel	21-38	34	27.4	4
14 Strothman, Nick	20-41	1	51.4	3
27 Smith, Jovan	17-17	/8	12.7	4
1 Moore, Rondale	15-32	27	109.0	8
SCORING	TDs	FGs	PATs	<u>Pts</u>
97 Williams, Zachary	0	7	42	71
5 Blackburn, Spencer	11	0	0	66
83 Ellison, Noah	7	0	0	42
3 Thomas, Roderick	10	0	0	60
1 Moore, Rondale	8	0	0	48
27 Smith, Jovan	7	0	0	42
6 Smith, Jovel	7	0	0	42

#### TITLE GAME HISTORY

Year	Class	W/L	Score
1968	3A	W	Trinity 29, Seneca 18
1970	3A	L	Butler 20, Trinity 0
1972	3A	W	Trinity 21, Butler 0
1973	3A	W	Trinity 16, Southern 0
1976	4A	W	Trinity 28, Henderson Co. 24
1977	4A	W	Trinity 28, Greenup County 7
1980	4A	W	Trinity 31, Paducah Tilghman 8
1983	4A	W	Trinity 26, Owensboro 7
1985	4A	W	Trinity 28, Lafayette 7
1988	4A	W	Trinity 28, DuPont Manual 0
1989	4A	W	Trinity 28, Warren Central 14
1990	4A	W	Trinity 27, Warren Central 14
1994	4A	W	Trinity 21, Boone County 7
1997	4A	L	St. Xavier 3, Trinity 0
2000	4A	L	Male 34, Trinity 14
2001	4A	W	Trinity 45, Male 19
2002	4A	W	Trinity 59, Male 56
2003	4A	W	Trinity 17, St. Xavier 14
2005	4A	W	Trinity 14, St. Xavier 6
2006	4A	W	Trinity 41, Ryle 7
2007	6A	W	Trinity 34, St. Xavier 28
2008	6A	W	Trinity 48, Simon Kenton 0
2009	6A	L	St. Xavier 34, Trinity 10
2010	6A	W	Trinity 38, Male 0
2011	6A	W	Trinity 62, Scott County 27
2012	6A	W	Trinity 61, Pleasure Ridge Park 7
2014	6A	W	Trinity 47, Dixie Heights 14
2012	6A	W	Trinity 61, Pleasure Ridge Park 7

# TRINITY (LOU.) (14-0) vs. LAFAYETTE (13-1)







Head Coach: Bob Beatty

Assistant Coaches: Oscar Brohm, Chad Carpenter, Jay Cobb, Andrew Coverdale, Clifford Dawson, Thomas Fox, Nathan Leslie, Devian Logan, Gary Owens, Robert Piercy

No.	Name	Ht.	Wt.	Pos.	Yr.	No.	Name	Ht.	Wt.	Pos.	Yr.
1	Rondale Moore	5′ 10	185	WR	JR	42	Corbin Grantham	5' 9	175	DB	FR
1d	Spincer Graves	5′10	165	DB	SR	42d	Austin Gonsalves	5′ 8	160	DB	SO
2	Nick Wagner	5′7	160	QB	FR	43	Miles McKinney	6′ 2	200	LB	SR
2d	David Florence	5′ 8	165	ĎB	SO	44	Kaden Kulmer	6′ 1	210	LB	SO
3	Roderick Thomas	5′10	200	RB	SR	45	Sam Werner	6' 0	205	LB	SR
4	Nick Bohn	5′9	160	QB	JR	46	Hays Galloway	6' 2	220	LB	SR
5	Spencer Blackburn	6′2	180	QB	SR	47	Ethan Hull	6' 0	205	LB	JR
5d	Barron Hoffman	5′ 10	180	ŴR	SR	48	Sacha Bojanowski	6' 2	165	LB	JR
6	Jovel Smith	5′ 11	180	WR	SR	49	Chris Gray	5′ 8	150	LB	SO
7	Stephen Herron	6' 2	210	DL	SO	49d	Thad Maxwell	5' 8	150	DB	SO
7d	Seth Jutz	6' 1	170	QB	FR	50	Anthony Timmering	5' 8	220	OL	SR
8	Luke Eskins	5' 11	190	DB	SR	52	Caleb Murray	6' 6	220	0L	JR
8d	Jake McKean	5' 8	150	QB	SO	53	Robert Lewis	6' 0	215	LB	SR
9	Jermaine Jackson	6' 0	265	DL	SR	54	Kyle Sears	6' 0	240	OL	JR
10	Santana Jones	5'9	170	DB	JR	55	Trey Ruckriegel	6' 0	225	DL	JR
13	Noah Hoffman	6' 2	200	WR	SR	56	Vaque Dennis	6' 0	275	DL	JR
13d	Sha-Cobe Bailey	5'9	155	DB	JR	58	Gordon Oliver	6' 3	225	OL	JR
14	Nick Strothman	6' 2	180	WR	JR	59	Will Schroeder	6' 0	175	LB	JR
14d	Trever Goldsmith	6' 0	160	WR	SO	61	Spencer Kelley	6' 2	210	OL	SR
15	Nick Cardosi	5'9	205	LB	JR	61d	Trent Lewis	6' 3	260	OL	SO
16	Eric Barry	5'9	180	LB	SR	64	Kyle Liebert	6' 2	245	OL	SR
16d	Damon Johnson	5'9	145	WR	SR	64d	Tyler Mackey	6' 0	245	OL	SO
18	Jack Malcolm	5'7	140	K	SO	65	Sean Howard	5'9	180	OL	SO
19	Jacob Dingle	6' 0	140	DB	so	66	John Lage	6' 3	245	OL	SR
20	Brett Tully	5'6	170	RB	JR	68	Adam Cash	6' 2	245	OL	SO
20	Zyan Bethal	5'8	165	DB	SR	69	Ben Peel	6' 0	223	DL	JR
22	Justin Richie	5' 10	170	DB	SR	71	Wyatt Hoeffer	6' 0	240	OL	SO
22	Gereimah Smith	5'8	180	RB	SO	72	Blake Hurst	6' 1	255	OL	SO
23 24	Lucas Meiners	5 8 6' 1	175	DB	SR	73	Max Steurer	6' 0	235	DL	SO
24 24d		5'8	160	WR	SO	74	Colton Spencer	6'5	285	OL	SR
	Jacob McCarthy		150	WR	SO	75		6' 4		OL	SR
25	Liam Gray	6′ 0 5′ 11	150		JR	76	Ryan Lictefield	6'4 6'0	220	DL	-
26 26d	Christian English	6' 0	180	WR	SO	77	Andrew Schelb	6' 3	200		SO
	Jake Saylor	5′11		DB	SC	78	Thomas Crawford	6'0	265	OL OL	SR JR
27	Jovan Smith	5'7	190 145	RB	JR	78	Matt Pfeifer John Gilkison	6 U 6' 2	200	OL	-
28	Alex Wilson	-		WR	-	-		-	220	-	JR
29	Lee Isaacs	5'9	175	LB	SR	79d	Casey Stengel	6' 3	260	OL	SO
30 30 d	Tyler Roberson	6' 0	185	RB	FR	80	Anthony Palombino	6' 0	190	WR	SO
30d	David Spalding	5'8	155	DB	JR	81	Aaron Abend	5' 10	170	WR	JR
30d	DeKalb Thomas	6' 0	165	DB	SR	81d	Griffin Dodd	5'6	160	TE	SO
31	Isaac Martin	6' 2	235	LB	SR	82	Frederick Ott	5'7	135	WR	SO
32	Ahmad Johnson	5' 10	160	DB	SR	83	Noah Ellison	6'1	185	WR	SR
32d	Jaden Western	6' 1	195	LB	SO	84	Dylan Wise	5' 11	155	WR	SR
33	Alec Mcguire	5' 10	180	LB	SR	85	Eric Harbrecht	6' 5	225	DL	SO
34	Justin Conrad	5' 11	180	LB	SO	86	Michael Cox	5' 10	150	WR	SO
35	Evan Fuson	6'2	185	DL	SR	88	Colin Mckinley	5' 10	165	WR	SR
36	Luke McGuire	5'9	160	RB	SO	88d	Darian Robinson	5' 11	150	WR	SO
37	Dylan Martin	6' 0	150	DB	SO	89	MacCauley Beck	6' 3	205	TE	SO
38	Darian Story	6'0	230	DL	SR	93	Cody Auxier	5′11	250	DL	JR
38d	Rilee Waggoner	5' 10	175	LB	FR	94	Arak McDuffie	6' 4	225	DL	JR
39	Sam Batcheldor	5′11	230	LB	SO	97	Zachary Williams	5′ 8	180	K	SR
40	Joshua Scmidt	5′ 8	165	DB	SO	98	Matt Coontz	5′ 8	170	K	SR
41	Jared Casey	6′3	210	LB	SO	99	Christian Dissell	5' 9	190	LB	JR



### TRINITY (LOU.) (14-0) vs. LAFAYETTE (13-1)

**QUICK FACTS** NAME: Lafayette CITY: Lexington COUNTY: Fayette ENROLLMENT: 2,099 NICKNAME: Generals COLORS: Red, White & Blue SUPERINTENDENT: **Emmanuel Caulk PRINCIPAL: Bryne Jacobs ATHLETIC DIRECTOR:** Michael Kinney HEAD COACH: Eric Shaw LAST YEAR'S PLAYOFFS: State Runner-up Male 41, Lafayette 14 **STATE TITLES (LAST):** 0 **RECORD IN STATE FINALS:** 0-3

#### 2016 SCHEDULE (13-1)

Date	Opponent	Result
Aug 19	Paul Laurence Dunbar	W, 50-14
Aug 27	at Boyle County	W, 47-21
Sep 2	Trinity (Louisville)	L, 7-45
Sep 9	at Boone County	W, 40-13
Sep 16	at Scott County	W, 1-0 (forfeit)
Sep 23	Henry Clay	W, 55-6
Sep 30	Bryan Station	W, 65-55
Oct 7	at George Rogers Clark	W, 43-0
Oct 14	Madison Central	W, 49-31
Oct 21	Tates Creek	W, 50-28
Nov 5	Butler	W, 39-16
Nov 11	Tates Creek	W, 49-13
Nov 18	Simon Kenton	W, 63-41
Nov 25	Scott County	W, 48-47

#### TEAM STATS

13 - 1	Record (wins - losses)
606	Points Scored this Season
330	Points Allowed this Season
3579	Rushing Yards
1438	Rushing Yards Allowed
2901	Passing Yards
2556	Passing Yards Allowed



2016 LAFAYETTE GENERALS (pictured left to right) — FRONT ROW: Jeff Ashcraft, Richard Stinetorf, Cody Lunsford, Cornell Canada, Alex Pittman, Zack O'Nan, Austin Whitson, Sutton Averitt, Griffin Coffey, Chase Bradford, Ryan Stepp. SECOND ROW: Anthony Bennett, Kyle Browning, Caylon Williams, Javarius Robinson, Coach Murphy, Coach Sexton, Coach Layman, Coach Towle, Jason Hall, Bryan Jackson, Luke Pelligrino, Jayden Grey. THIRD ROW: Malik Price, Justin Hagan, Tyrone Williams, Christian Garrett, Robert Coleman, Coach Lawson, Coach Shaw, Coach Serafini, David Jones, Bryce Ramey, Grant Gourley, Xavier Douglas, Austin Serafini. FOURTH ROW: Dekwan Edwards, Mekhi Clay, Harrison Perkins, Jaylen Cooper, Sam Glass, Jaylen Lawson, Coach McPeek, Coach Matthews, Coach Brown, Coach Clark, TJ Robinson, Jeffrey Black, Ernesto Toscano, Logan Wilson, Robert Foster, Devontae Hayes. FIFTH ROW: Quintin Brown, Jaron Givens, Austin Miller, Austin Blake, Hunter Hart, Bryson Hallett, Noah Phillips, Kuantaze Cooper, Drew Hall, Walker Wood, Corey Hise, Tyler See, Dezmon Black. SIXTH ROW: Zak Sherman, Matthew Marcum, Dylan McKinney, Jay Reece, Will Bischoff, Zion Higgins, Christian Mobley, Tyler Moore, Conner Layne, Tejrin McCoy, David Sams, Jordan Thomas. SEVENTH ROW: TeAndre Newcomb, Ean Shaw, Branden Layne, Daijon Thomas, Braden Caudill, Jedrick Wills, Alex Simpson, Jadus Smith, Luc Vaultier, James Elam, Matthew Guilfoil. EIGHTH ROW: Zion Ward, Malik Bryant, Jaylin Bybee, Malik Reed, Demetrius Smiley, Noah Curtsinger, Jermane Shegog, Bryce Higgins, Jalen Gardner. NINTH ROW: Jake Metcalf, Darius Washington, Chanller Hallett, Jay Brank, William Stone, Kaimonee Cooper, Caleb Hunley. TENTH ROW: Jimmie Johnson, Cole Lockhart, Ian Sexton, Evan Chowning, Austin Anderson, Eli Locker. BACK ROW: John Combs, Tarrone Moss, Dalton Cormley, George Anderson, Koby Neal. Not Pictured: Darwin Flores, DaMarco Fishback, Dayshawn Taylor, Callan Hogan, Cameron Morgan, Liam Hogan, Abeid Hussein, Landon Owens, Dezmon Simpson, Trevonte Walker, Caleb Brian, Liam Ph

#### INDIVIDUAL LEADERS

RUSHING	AttsYard	ls Yo	ds/Gm	TD
24 Morgan, Cameron	172-153	0	109	12
9 Wood, Walker	184-127	9	91	30
7 Robinson, Javarius	50-31	0	22	4
13 Bennett, Brandon	7-7	9	40	0
14 Newcomb, TeAndre	8-7	8	6	1
PASSING Co	m-Att-Int	Pct.	Yds	TD
9 Wood, Walker 19	0-304-11	62.5	2866	29
8 Brown, Quinton	1-4-0	25.0	35	0
RECEIVING	RecYarc	ls Yo	ds/Gm	TD
8 Brown, Quinton	62-99	4	76.5	10
17 Guilfoil, Matthew	37-60	6	46.6	6
14 Newcomb, TeAndre	23-41	9	32.2	4
6 Edwards, Dekwan	22-35	2	32.0	5
24 Morgan, Cameron	15-14	2	10.1	0
SCORING	TDs	FGs	PATs	Pts
24 Morgan, Cameron	12	0	0	72
23 Shaw, Ean	7	0	0	46
85 Averitt, Sutton	0	2	69	75
9 Wood, Walker	30	0	0	180
8 Brown, Quinton	11	0	0	66

#### TITLE GAME HISTORY

Year	Class	W/L	Score
1960	2A	L	Highlands 21, Lafayette 13
1985	4A	L	Trinity (Lou.) 28, Lafayette 7
2015	6A	L	Male 41, Lafayette 14

# TRINITY (LOU.) (14-0) vs. LAFAYETTE (13-1)







Head Coach: Eric Shaw Assistant Coaches: Matt Brown, LaRon Clark, Jelani Irby, Jon Lawson, Corey Layman, Alex Matthews, Garry McPeek, Emmitt Murphy, Randy Sexton, Enrique Shaw, Ed Towle

No.	Name	Ht.	Wt.	Pos.	Yr.	<u>No.</u>	Name	Ht.	Wt.	Pos.	Yr.
1	Darwin Flores	5' 6		WR/DB	SR	58	Will Bischoff	6′ 2	250	OL	SR
2	Jordan Thomas	6' 0		DB	SR	59	Austin Miller	5' 6		OL	SR
3	Mekhi Clay	5' 9		DB	SR	60	Christian Mobley	6′ 1	280	DL	SR
4	Noah Phillips	6' 0		WR	SR	62	Julian Reese	6′ 1	220	OL	SO
5	Branden Layne	6′ 1		LB	SR	65	lan Sexton	6' 0		OL	FR
6	Dekwan Edwards	6' 0		WR	JR	70	Drew Hall	5' 5		OL	JR
7	Javarius Robinson	5′7	150	RB	SR	72	Alex Simpson	6′3		OL	SR
8	Quinton Brown	5′ 10		WR/DB	SR	73	Jedrick Wills	6' 5	300	OL	SR
9	Walker Wood	6' 0		QB	SR	74	Jeffery Black	6' 0	210	OL	SO
11	Zak Sherman	5′ 10		WR	SR	76	David Sams	6′ 1		OL	SO
12	Austin Serafini	5′ 10		RB/LS	JR	77	Braden Caudill	6′3		OL	JR
14	TeAndre Newcomb	6' 0		WR	SO	79	Daijon Thomas	5' 5		OL	SR
15	Cory Hise	5' 6		TE/FB/LB	SR	80	Devontae Hayes	6′ 1		DE	JR
16	DaMarco Fishback	5' 9		DB	SO	84	Caylon Williams	5' 8		WR	JR
17	Matthew Guilfoil	5′ 11		WR	JR	85	Sutton Averitt	5' 5		К	SO
18	Jaron Givens	5′ 11		LB	SR	99	Tyrone Williams	5' 9		DL	JR
19	Malik Price	5' 6		DB	SR		Zion Alaboudi	6′ 2			SO
20	Darrell Ugbouja	5' 8		DB	JR						
21	Dayshawn Taylor	5′7		RB	JR						
22	TeJrin McCoy	5′9		DE	SR						
23	Ean Shaw	6' 0		LB	JR						
24	Cameron Morgan	5′ 8		RB/DB	JR						
25	Kuantaze Cooper	5′7		WR/DB	JR						
27	Bryan Jackson	5′ 11		DB	JR						
28	Jadus Smith	6′ 2		DB	JR						
30	Jalen Cooper	5′ 10	175	LB	SO						
32	Abeid Hussein	6' 0		LB	JR						
33	Anthony Burnett	5' 8		DB	SO						
34	Dezmon Black	5' 9	185	LB	SR						
35	Jaylen Lawson	6' 0		RB	FR						
36	Kyle Browning	5' 9		LB	JR						
41	Bryson Hallett	5' 8		DB	SR						
44	Austin Blake	6' 0	185	TE/LB	SO						
47	Jason Hall	5' 6		LB	JR						
48	Xavier Douglas	5' 10		DL	SR						
49	Hunter Hart	6' 0		LB	JR						
50	Dylan McKinney	5' 6		DL	SR						
52	Tyler Moore	6' 0	240	OL/DL	SO						
54	Dezmon Simpson	6' 0		LB	SR						
55	Matthew Marcum	5' 10		OL/DL	JR						
<ol> <li>33</li> <li>34</li> <li>35</li> <li>36</li> <li>41</li> <li>44</li> <li>47</li> <li>48</li> <li>49</li> <li>50</li> <li>52</li> <li>54</li> </ol>	Anthony Burnett Dezmon Black Jaylen Lawson Kyle Browning Bryson Hallett Austin Blake Jason Hall Xavier Douglas Hunter Hart Dylan McKinney Tyler Moore Dezmon Simpson	5' 8 5' 9 6' 0 5' 9 5' 8 6' 0 5' 6 5' 10 6' 0 5' 6 6' 0 6' 0	 185  185   240 	DB LB RB DB TE/LB LB DL LB DL OL/DL LB	SO SR FR JR SR JR SR SR SO SR						

----

LB

JR

5′6

57

**Trevonte Walker** 



### TRINITY (LOU.) (14-0) vs. LAFAYETTE (13-1)

### 2015 CLASS 6A CHAMPIONSHIP REVIEW



State Champion - Male Bulldogs


**Player of the Game** Presented by Russell Athletic



Hayden Shelton Male



Riherds.com Above and Beyond Award Ethan Britt, Male



Kentucky National Guard Best & Brightest Award Mason Alstatt, Lafayette



#### 2015 RUSSELL ATHLETIC/KHSAA COMMONWEALTH GRIDIRON BOWL Male (15-0) vs. Lafayette (12-3) DEC. 5, 2015 at BOWLING GREEN, KY

Stadium: HOUCHENS-L.T. SMITH STADIUM Attendance: 8,629

Score by Quarters	1	2	3	4	Score
MALE	13	7	7	14	41
LAFAYETTE	0	7	0	7	14

Scoring Summary

2nd

st	10:03	MALE - DEVIN GENTRY 4 yd run (ERIK SORENSSON kick blockd) [8-63; 1:57; LAF 0, MALE 6]	

	06:25	MALE - ZACKERY SMITH 53 yd pass from HAYDEN SHELTON (ERIK SORENSSON kick) [3-60; 1:17; LAF 0, MALE 13]
ł	10:28	LAF - WALKER WOOD 55 yd run (COLTON DUPREY kick) [8-86; 2:51; LAF 7, MALE 13]
	00.47	

	06:17	MALE - KEION WAKEFIELD 19 yd pass from HAYDEN SHELTON (ERIK SORENSSON kick) [1-19; 0:06; LAF 7, MALE 20]
rd	01:28	MALE - KEION WAKEFIELD 22 yd pass from HAYDEN SHELTON (ERIK SORENSSON kick) [4-59; 0:38; LAF 7, MALE 27]
th	10:31	MALE - ETHAN BRITT 54 yd pass from HAYDEN SHELTON (ZACHARY HALL pass) [3-61; 1:16; LAF 7, MALE 35]
	08.11	MALE - DEMETRIUS HOLT 81 vd intercention return (HAYDEN SHELTON pass failed) [0-0: 0:00: LAE 7 MALE 41]

01:10 LAF - QUINTEN BROWN 11 yd pass from WALKER WOOD (COLTON DUPREY kick) [4-10; 0:48; LAF 14, MALE 41]

Kickoff time: 5:00 PM End of Game: 7:52 PM Total elapsed time: 2:52 Officials: Referee: JIMMIE CECIL; Umpire: KYLE MAGGARD; Linesman: LARRY CHARLES; Line judge: RANDALL TINCHER; Back judge: DAVID ANDERSON. Temperature: 55/FL 55; Wind: CALM; Weather: CLEAR AND SUNNY

# TRINITY (LOU.) (14-0) vs. LAFAYETTE (13-1) <u>6A STATE CHAMPIONSHIP HISTORY</u>

Year	Champion	Coach	Score	Runner-Up	Coach	Site
2015	Male	Chris Wolfe	41-14	Lafayette	Eric Shaw	Houchens-LT Smith Stadium, Bowling Green
2014	Trinity (Louisville)	Bob Beatty	47-14	Dixie Heights	David Brossart	Houchens-LT Smith Stadium, Bowling Green
2013	Scott County	Jim McKee	21-14	Meade County	Larry Mofield	Houchens-L.T. Smith Stadium, Bowling Green
2012	Trinity (Louisville)	Bob Beatty	61-7	Pleasure Ridge Park	Jason Hiser	Houchens-L.T. Smith Stadium, Bowling Green
2011	Trinity (Louisville)	Bob Beatty	62-21	Scott County	Jim McKee	Houchens-L.T. Smith Stadium, Bowling Green
2010	Trinity (Louisville)	Bob Beatty	38-0	Male	Chris Wolfe	Houchens-L.T. Smith Stadium, Bowling Green
2009	St. Xavier	Mike Glaser	34-10	Trinity (Louisville)	Bob Beatty	Houchens-L.T. Smith Stadium, Bowling Green
2008	Trinity (Louisville)	Bob Beatty	48-0	Simon Kenton	Jeff Marksberry	Papa John's Cardinal Stadium, Louisville
2007	Trinity (Louisville)	Bob Beatty	34-28 (OT)	St. Xavier	Mike Glaser	Papa John's Cardinal Stadium, Louisville



### Introducing Hyatt Place<sup>®</sup> Lexington.

Enjoy spacious guestrooms with a 42" flat-panel HDTV and Hyatt Grand Bed,<sup>™</sup> free Wi-Fi, complimentary continental breakfast, and 24/7 Guest Kitchen. Hyatt Place. **It's so you.**<sup>™</sup>

2001 Bryant Road Lexington, KY 40509 859 296 0091

Call 888 HYATT HP (888 492 8847) or visit HyattPlace.com.

HYATT, Hyatt Grand Bed<sup>™</sup>, and Hyatt Place<sup>®</sup> names, designs and related marks are trademarks of Hyatt Corporation. ©2008 Hyatt Corp. All rights reserved.

HYATT PLACE®





#### 2015

Class 1A							
Beechwood	0	7	14	7	-	28	
Pikeville	14	0	7	21	-	42	
1st 06:12 PIKE - Chatlin J	arrell 18	yd pa	iss fron	n Wyatt	Battai	ile (D	
Heffington kick) 02:30 PI							
Battaile (D Heffington kie							
pass from Kyle Fieger (Ma	ario Geri	man k	ick) 3ro	08:09	BEE -	Brett	
Slusher 1 yd run (Mario G	ierman k	(ick) 0	0:59 BI	EE - Bre	tt Slus	her 3	
yd run (Mario German kic	k) 00:00	PIKE	- Blake	Charles	67 yd	pass	
from Wyatt Battaile (D H	leffingto	n kick	() 4th (	08:57 P	IKE -	Daric	
Pugh 54 yd run (D Heffin	ngton ki	ck) 03	3:26 PI	KE - Bla	ake Ch	arles	
29 yd run (D Heffington I	kick) 03:	02 PIK	(E - Da	ric Pugł	1 49 yo	d run	
(D Heffington kick) 01:39	BEE - A	iden Jı	ustice 7	yd pas	s from	Kyle	
Fieger (Mario German kic	k). Atter	ndance	e - 5,72	6		-	

Class 2A							
Mayfield	0	7	7	3	-	17	
Newport Central Catholic	0	0	7	0	-	7	
2nd 00:12 - MAY Kevin Caldwell 17 yd pass from Landon Arnett							
(Sidney Herndon kick) 3rd 1	0:22	MAY - H	Keelan	Murph	y 0 yd	fum-	
ble recovery (Sidney Hernd	on kic	:k) 06:2	7 NCC	- Tren	t Wrok	oleski	
46 yd pass from P Henschen (Ryan Hans kick) 4th 05:35 - MAY							
Sidney Herndon 27 yd field goal. Attendance - 6,253							

Class 3A							
Lexington Catholic	0	0	0	0	-	0	
Belfry	14	22	0	7	-	43	
1st 04:22 BEL - Andrew	Fletcher	5 yd r	un (Au	stin Wo	oolum	kick)	
00:50 BEL - Derek Welln	nan 5 yo	d run (A	Austin N	Voolun	n kick)	2nd	
10:34 BEL - Xondre Willi	s 56 yd	run (Au	istin We	oolum	kick) (	)4:34	
BEL - Noah Corbett 1 yd run (Austin Woolum kick) 00:27 BEL -							
Derek Wellman 5 yd run (	Derek W	/ellman	rush) 4	th 09:0	)8 BEL	- An-	
drew Fletcher 18 vd run (	Blake M	endoza	kick). A	ttenda	ince - 7	198	

Class 4A						
South Warren	3	19	7	7	-	36
Johnson Central	0	0	6	0	-	6
1st 02:49 SW - Alex Cohror	n 22 yo	l field go	oal 2nd	11:56	SW - 0	hase
Japp 24 yd pass from Ryde	r Litte	n (Alex	Cohron	kick fa	ailed) 1	11:07
SW - Devante Colton 22	yd fun	nble rec	overy	(Alex C	Cohron	kick
failed) 07:15 SW - Kayron	Namv	ong 9 y	d run (	Alex C	ohron	kick)
3rd 08:36 JC - Bryce Ska	ggs 6	8 yd ru	n (Bryd	ce Wor	rkman	pass
failed) 01:00 SW - Jacob W	ilde 6	yd fumb	ole reco	very (A	Alex Co	bhron
kick) 4th 07:35 SW - Austir	Mcel	wain 8 y	d run (	Alex C	ohron	kick).
Attendance - 8,461						

Class 5A								
Bowling Green	0	14	0	7	-	21		
Pulaski County	7	0	0	0	-	7		
1st 11:39 PUL - George Gregory 3 yd run (Derek Burgett kick)								
2nd 07:58 BG - Deangelo Wilson 66 yd pass from Clark Payne								
(Lee Ramsey kick) 03:12	BG - Tr	rey Fan	t 77 yc	l punt	return	(Lee		
Ramsey kick) 4th 07:05 BG - Jacob Yates 1 yd run (Lee Ramsey								
kick). Attendance - 7,755								

Class 6A						
Male	13	7	7	14	-	41
Lafayette	0	7	0	7	-	14
1st 10:03 MALE - Devin	Gentry	4 yd r	un (Er	ik Sore	nsson	kick
blockd) 06:25 MALE - Za	ckery S	mith 5	3 yd j	bass fro	om Ha	yden
Shelton (Erik Sorensson k	ick) 2nd	d 10:28	3 LAF	- Walke	r Woo	d 55
yd run (Colton Duprey kicl	<) 06:17	/ MALE	- Keic	n Wake	efield 1	9 yd
pass from Hayden Shelton	(Erik S	orenss	on kick	() 3rd 0	1:28 N	/IALE
- Keion Wakefield 22 yd p	ass fror	n Hayd	len Sh	elton (E	rik So	rens-
son kick) 4th 10:31 MALE	- Etha	n Britt	54 yd	pass fro	om Ha	yden
Shelton (Zachary Hall pas	s from	Hayder	h Shelt	on) 08:	11 M/	ALE -
Demetrius Holt 81 yd inte	erceptio	n retur	n (Ha	yden Sh	nelton	pass
failed) 01:10 LAF - Quinte	n Brow	n 11 yd	pass	from Wa	alker V	Vood
(Colton Duprey kick). Atter	ndance	- 8,629	)			
(						

#### 2014

Class 1A									
Williamsburg	0	10	3	8	[6]	- 27			
Mayfield	0	14	7	0	[7]	- 28			
2nd 11:53 WMS - Sky. Griffith 12 yd run (Brently Patrick kick) 7:09									
WMS - Brently Patrick 35 yd field goal 3:29 MAY - John Hernandez									
1 yd run (Sidney Herndor	n kick) 0	:52 MA	Y - Traj	on Bri	ght 2	yd run			
(Sidney Herndon kick) 3r	d 7.53 V		2rontly	Patric	22 1	d fiold			

goal 2:22 MAY - John Hernandez 1 yd run (Sidney Herndon kick) 4th 4:10 WMS - Corey Shelton 31 yd pass from Sky. Griffith (Fred Massey pass) OT 12:00 WMS - Darrell White 10 yd pass from Sky. Griffith (Brently Patrick kick failed) 12:00 MAY - Trajon Bright 10 yd pass from Landon Arnett (Sidney Herndon kick). Attendance -6.333

#### Class 2A

Attendance - 6,139

Newport Central Catholic	0	0	0	0	-	0		
DeSales	16	7	0	3	-	26		
1st 4:43 DES - Frankie Tharp 3 yd run (Austin Johnson kick blockd)								
2:40 DES - Austin Craig 35 yd pass from Austin Johnson (Austin								
Johnson kick) 0:23 DES - A	ustin Jo	ohnson	26 yd	field go	al 2nd	9:07		
DES - Austin Johnson 2 yd run (Austin Johnson kick) 4th 4:01 DES								
- Austin Johnson 27 yd fiel	d goal	. Attend	lance -	6,188				

Class 3A						
Belfry	7	7	0	0	-	14
Central	0	7	0	0	-	7
1st 9:06 BEL - Austin Hatf	ield 5 y	d run (/	Austin	Woolu	n kick	) 2nd
9:17 BEL - Keaton Taylor	83 yd	run (A	ustin V	Voolum	kick)	6:09
CEN - Kendrick Talley 56	vd fum	ble rec	overv (	S. Fran	cisco	kick).

Class 4A						
Highlands	7	14	14	14	-	49
Owensboro	14	28	0	0	-	42
1st 10:06 HIGH - Beau H	oge 1 yd	l run (Ja	ared Do	oughert	y kick)	8:48
OWB - Nick Locher 47 yd	run (De	von Ta	ylor kic	k) 5:33	OWB	- An-
thony James 8 yd run (D	evon Tay	lor kic	k) 2nd	11:54 (	OWB -	Rod-
ney Collier 37 yd pass fro	om Nick	Loche	r (Devo	n Taylo	r kick)	9:45
OWB - Anthony James 1	4 yd rur	n (Devo	on Taylo	or kick)	6:16	HIGH
- Beau Hoge 1 yd run (J	ared Do	ughert	y kick)	3:10 C	WB -	Jahlil
Barrett 24 yd pass from N	lick Loch	ner (Dev	, on Tay	lor kick	) 2:36	HIGH
- Mitchell Cain 21 yd pas	s from B	eau Ho	ge (Jar	ed Dou	gherty	kick)
0:05 OWB - Rodney Coll	ier 12 y	d pass	from N	lick Loo	cher (D	evon
Taylor kick) 3rd 9:42 HIG	H - Griff	in Urla	ge 4 yd	run (Ja	red Do	ough-
erty kick) 4:41 HIGH - Ch	andler M	Vew 34	yd pas	s from	Beau	Hoge
(Jared Dougherty kick) 4	th 9:31	HIGH	- Austir	n Beal	70 yd	inter-
ception return (Jared Dou	ugherty l	kick) 2:	30 HIG	iH - Be	eau Ho	oge 1
yd run (Jared Dougherty	kick). At	tendar	ice - 7,5	521		

#### Class 5A

Pulaski County	14	0	0	0	-	14			
Graves County	7	0	0	0	-	7			
1st 9:19 PUL - Jaylon Conwell 12 yd run (Derek Burgett kick) 4:18									
PUL - Jaylon Conwell 8 yd run (Derek Burgett kick) 0:53 GRV -									
Cody Crider 24 yd run (Hector Garcia kick). Attendance - 7,338									

Class 6A								
Dixie Heights	6	0	0	8	-	14		
Trinity	14	19	14	0	-	47		
1st 10:22 DH - Drew Moore	e 13 yo	d run (E	than So	hulte l	kick fai	iled)		
8:09 TRI - Donald Brooks	9 yd ri	un (An	drew D	eye kic	k) 2:33	3 TRI		
- Jailen Reed 1 yd run (Andrew Deye kick) 2nd 11:41 TRI - Don-								
ald Brooks 64 yd run (Andrew Deye kick blockd) 3:35 TRI - Jacob								
Woosley 32 yd pass from	Ryan '	Young	(Andrev	v Deye	kick)	1:50		
TRI - Donald Brooks 10 yd	pass	from R	yan You	ng (Ån	drew	Deye		
kick blockd) 3rd 9:43 TRI - E	Donald	l Brook	s 38 yd	run (Ar	drew	Deye		
kick) 4:38 TRI - Donald Bro	oks 2	8 yd pa	iss from	Ryan	Young	(An-		
drew Deye kick) 4th 5:48	DH - E	Ethan H	larrison	94 yd	pass	from		
Drew Moore (Luke Zajac ru	ish). A	ttendar	nce - 8,4	118				

#### 2013 Class 1A Mayfield 35 0 0 42 Williamsburg 0 0 0 0 0 1st 10:57 MAY - Stuart Mills 1 yd run (Luke Wynstra kick) 9:50 MAY - Deion Jackson 65 yd pass from Jake Guhy (Luke Wynstra kick) 8:18 MAY - Deion Jackson 54 yd pass from Jake Guhy (Luke Wynstra kick) 3:34 MAY - Trajon Bright 91 yd run (Luke Wynstra kick) 2:02 MAY - Stuart Mills 15 yd run (Luke Wynstra kick) 3rd 3:05 MAY - Marshall Bacon 11 yd pass from Jake Guhy (Luke Wynstra kick). Attendance - 3,151

Class 2A						
Desales	7	14	13	0	-	34
Newport Central Catholic	7	6	0	13	-	26
1st 6:47 DES - Adam Nord	3 yd	pass	from	Nathan	Roush	(Cam.

Brothers kick) 3:20 NCC - Jack Sutkamp 17 yd run (John Caudill kick) 2nd 7:58 DES - Dylan Byrd 30 yd pass from Nathan Roush (Cam. Brothers kick) 6:44 NCC - Tommy Donnelly 63 yd pass from Mac Franzen (Mac Franzen pass failed) 3:55 DES - Dylan Byrd 6 yd run (Cam. Brothers kick) 3rd 7:51 DES - Dylan Byrd 73 yd run (Cam. Brothers kick) 0:47 DES - Adam Nord 1 yd run (Cam. Brothers kick) 0:80 NCC - Brandon Gray 11 yd pass from Mac Franzen (John Caudill kick failed) 1:30 NCC - Tommy Donnelly 14 yd pass from Mac Franzen (John Caudill kick). Attendance - 3,504

Class 3A						
Wayne County	0	0	0	0	-	0
Belfry	0	0	3	0	-	3
3rd 5:22 BEL - Austin Woo	lum 35 y	/d field	goal. A	Attenda	ince - 3	8,811

Class 4A						
Collins	7	3	13	14	-	37
Highlands	7	0	7	20	-	34
1st 6:16 COL - Ryan Watki	ns 1 yc	l run (E	Blantor	Crequ	e kick)	4:15
HIGH - Zach Harris 2 rd rui	n (Jare	d Doug	gherty l	kick) 2r	nd 1:25	COL
- Blanton Creque 27 yd fie	ld goa	I 3rd 9	9:23 HI	GH - Zá	ach Ha	rris 6
yd run (Jared Dougherty ki	ck) 5:5	5 COL	- Dear	idre Far	rris 4 y	d run
(Blanton Creque kick) 0:00	COL -	Natha	an Sam	es 10 y	d pass	from
Lawson Page (Blanton Cred	que kic	k blocl	kd) 4th	10:36 I	HIGH -	Evan
Allen 34 yd pass from Drew	/ Houli	ston (J	ared Do	oughert	ty kick)	9:23
COL - Deandre Farris 1 yd	run (B	lanton	Creque	e kick) 8	8:24 HI	GH -
Alex Veneman 42 yd pass	from D	rew H	oulisto	n (Jarec	l Doug	herty
kick) 2:33 HIGH - Zach Ha	rris 1	yd run	(Zach	Harris	pass fa	ailed)

kick) 2:33 HIGH - Zach Harris 1 yd run (Zach Harris pass failed) 0:07 COL - Nathan Sames 12 yd pass from Br Becherer (Blanton Creque kick). Attendance - 2,997

#### Class 5A

Bowling Green	0	14	14	21	-	49				
Pulaski County	7	7	0	0	-	14				
1st 3:39 PUL - Jake Johnson 8 yd pass from Riley Hall (Derek Bur-										
gett kick) 2nd 11:35 PUL - Riley Hall 25 yd run (Derek Burgett										
kick) 8:55 BG - Nacarius Fant 25 yd pass from Devin Hayes (Lee										
Ramsey kick) 6:56 BG - Bla	ke Pil	low 79	yd run	(Lee R	amsey	kick)				
3rd 8:24 BG - Blue Tisdale	9 yd	run (Le	ee Ram	nsey kio	:k) 3:3	6 BG				
- Blue Tisdale 1 yd run (Le	e Ran	nsey ki	ck) 4th	11:50	BG - 1	Blake				
Pillow 41 vd run (Lee Ramsev kick) 6:16 BG - Blue Tisdale 33 vd										

pllow 41 yd run (Lee Ramsey kick) 6:16 BG - Blue Tisdale 33 yd pass from Devin Hayes (Lee Ramsey kick) 3:29 BG - Jacob Yates 2 yd run (Lee Ramsey kick). Attendance - 6,009

#### Class 6A

Class 6A						
Meade County	0	6	0	8	-	14
Scott County	0	14	0	7	-	21
2nd 2:37 SC - Kevin Clause	sen 1	yd run	(Palme	r Ward	l kick)	2:18
MC - John Wilson 1 yd ru	n (Nic	k OBrie	en rush	failed	) 0:50	SC -
Scott Daniel 13 yd pass fro	m Cla	ay Mcke	e (Paln	ner Wa	rd kick	) 4th
4:34 MC - John Wilson 8 yd	run (.	John Wi	lson ru	sh) 0:4	0 SC -	Scott
Daniel 6 yd pass from Clay	Mcke	e (Palme	er Ward	kick).	Attend	lance
- 4,716						

#### 2012

2012						
Class 1A						
Fairview	8	0	0	0	-	8
Mayfield	14	14	27	0	-	55
1st 6:16 MAY - Jon. J	ackson 56	yd pa	ass from	Jake	Guhy	(Luke

1st 6:16 MAY - Jon. Jackson 56 yd pass from Jake Guhy (Luke Wynstra kick) 1:59 MAY - Jon. Jackson 17 yd run (Luke Wynstra kick) 1:33 FAIR - Elijah King 26 yd run (Devon Turner rush) 2nd 9:45 MAY - Jon. Jackson 31 yd run (Luke Wynstra kick) 7:48 MAY - Deion Jackson 65 yd pass from Jake Guhy (Luke Wynstra kick) 3rd 10:12 MAY - Jon. Jackson 39 yd run (Luke Wynstra kick failed) 8:05 MAY - Stuart Mills 3 yd run (Luke Wynstra kick) 5:43 MAY - Tea. Sherrill 47 yd pass from Dylan Reed (Luke Wynstra kick) 3:23 MAY - Jordon Tyler 13 yd run (Luke Wynstra kick). Attendance - 6,038

#### Class 2A

Newport Central Catholic	14	7	0	9	-	30	
Caldwell County	6	8	9	3	-	26	
1st 6:34 NCC - Dylan Haye	s 2 yo	l run (N	athan	Grosse	r kick)	4:32	
CC - Jaylen Boyd 17 yd pa	ss fro	m Elijah	Sinde	ar (Bre	ett Sey	more	
kick failed) :30 NCC - Mac Franzen 13 yd pass from Josh Cain							
(Nathan Grosser kick) 2nd	8:25	CC - N	lartez	Sivels	15 yd	pass	
from Elijah Sindelar (Dee C	ain ru	ısh) :10	NCC -	Dylan	Hayes	2 yd	
run (Nathan Grosser kick) 3	rd 10	:26 CC -	Elijah	Sindela	ar 23 y	d run	
(Brett Seymore kick failed) 1	:40 C	C - Brett	Seymo	ore 24 y	/d field	goal	



4th 6:50 NCC - Nathan Grosser 24 yd field goal 2:30 CC - Brett Seymore 19 yd field goal :26 NCC - Tyler Lyon 4 yd pass from Josh Cain (Josh Cain rush failed). Attendance - 8,756

Class 3A						
Belfry	0	6	0	0	[0]	- 6
Central	6	0	0	0	[6]	- 12
1st 1:47 CEN - Deris Cox	28 yd i	run (Id	riss Ker	a kick	c failed	l) 2nd
5:53 BEL - Tony Messer 1	3 yd pas	s from	Sani W	larren	(Keila	n Carr
kick failed) OT 12:00 CEN	- Marcel	Malor	ie 15 yc	l pass	from S	ydney
Tedford. Attendance - 7,1	16					

Class 4A Highlands 13 20 7 7 Collins 0 0 0 0 0 1st 9:40 HIGH - Ryan Greene 14 yd pass from Donovan McCoy (Luke Brockett kick failed) 2:53 HIGH - Luke Turner 21 yd pass from Donovan McCoy (Luke Brockett kick) 2nd 11:57 HIGH - Zach Harris 8 yd run (Luke Brockett kick) 6:24 HIGH - Colin Seidl 30 yd run (Luke Brockett kick failed) 2:03 HIGH - Zach Harris 3 yd run (Luke Brockett kick) 3rd 3:56 HIGH - Donovan McCoy 7 yd run (Luke Brockett kick) 4th 11:01 HIGH - Donovan McCoy 12 yd run (Luke Brockett kick). Attendance - 8,312

Class 5A						
Cooper	6	7	7	0	-	20
Bowling Green	12	7	8	7	-	34
1st 10:43 BG - Blue Tisdale	5 yd ru	n (Hunt	er Han	<s kick<="" td=""><td>failed)</td><td>3:53</td></s>	failed)	3:53
COOP - Tyler Morris 1 yd ru	un (Log	gan Turi	ner kicl	c failed	l) 1:46	BG -
Spencer Renfro 36 yd pass from Devin Hayes (Hunter Hanks kick						
failed) 2nd 4:42 BG - Naca	rius Fa	nt 45 y	d pass	from D	Devin H	layes
(Mich. Swierkosz kick) 1:09						
Tyler Morris (Logan Turner	kick) 3	3rd 10:0	)8 BG -	Blue 1	Fisdale	4 yd
run (Devin Hayes rush) 2:13	3 COO	P - Tyler	Morris	i 13 yd	run (L	ogan
Turner kick) 4th 8:20 BG -	Blue Ti	isdale 2	yd rur	(Mich	. Swie	rkosz
kick). Attendance - 9,104						

Class 6A						
Trinity	6	21	20	14	-	61
Pleasure Ridge Park	0	7	0	0	-	7
1st 6:20 TRI - Alex Graehle	r 1 y	d pass	from T	ravis W	right (	Drew
Ward kick failed) 2nd 10:02	2 TRI	- Dalyr	ı Dawk	ins 8 yo	l run (	Drew
Ward kick) 9:05 TRI - Dalyr	n Dav	vkins 2	yd rur	(Drew	Ward	kick)
4:52 TRI - Cody Swabek 7 yd pass from Travis Wright (Drew Ward						
kick) 2:00 PRP - Dav.Quisenberry 14 yd pass from Spencer Sumpter						
(Nick West kick) 3rd 6:44 TR	l - Ja	mes Qu	iick 35	yd pass	from 1	Travis
Wright (Drew Ward kick) 6:	32 TF	RI - Jam	ies Qui	ck 35 yo	d pass	from
Cody Swabek (Drew Ward	kick)	2:47 T	RI - Da	lyn Dav	vkins 1	I5 yd
run (Drew Ward kick failed	) 4th	9:55 T	'RI - L.1	. Thom	as 1 y	d run
(Drew Ward kick) 4:21 TRI -	L.T. Tİ	nomas	9 yd rur	n (Drew	Ward	kick).
Attendance - 7,412			-			

#### 2011

Class 1A						
Mayfield	3	3	0	0	-	6
Hazard	0	10	7	7	-	24
1st 6:22 MAY - Luke Wynst	tra 26 y	/d field	goal 2r	nd 7:42	HAZ -	Aus-
tin Johnson 28 yd pass fro	m Zacl	k Blanto	on (Eric	Maso	n kick)	3:57
MAY - Luke Wynstra 25 yd	field g	oal 0:0	0 HAZ ·	- Eric N	lason 3	33 yd
field goal 3rd 2:52 HAZ - E	van Wł	hitaker 4	4 yd rur	n (Eric I	Mason	kick)
4th 2:20 HAZ - B.J. Combs	5 24 yd	interce	ption I	eturn (	Eric M	ason
kick). Attendance - 5,386						

Glasgow 7 0 0 7 - 14
diasgon , o o , i i
Holy Cross (Cov.) 0 12 7 14 - 33
1st 2:30 GLAS - Jalen Sublett 28 yd run (Kevin Baltazar kick) 2nd
4:19 HC - Eric Walker 7 yd pass from Kyle Fuller (Kyle Fuller kick
blockd) 2:19 HC - Eric Walker 24 yd pass from Kyle Fuller (Kyle
Fuller rush failed) 3rd 5:13 HC - Lamar Chames 62 yd pass from
Kyle Fuller (Kyle Fuller kick) 4th 11:18 HC - Burt Pouncy 18 yd pass
from Kyle Fuller (Kyle Fuller kick) 9:14 GLAS - Parker Cash 13 yd
run (Kevin Baltazar kick) 2:13 HC - Devyn Herndon 9 yd intercep-
tion return (Kyle Fuller kick). Attendance - 7,077

Class 3A						
Central	3	6	0	6	-	15
Belfry	0	7	7	0	-	14
1st 9:41 CEN - Musa Kan	hara 29 v	d field	goal 2	nd 3:21	CEN	- Tae

Shawn Gibbs 10 yd pass from Tajh Milliken (Musa Kamara kick blocked) 3:04 BEL - Howie Dotson 74 yd pass from Tyler Williams (Austin Childers kick) 3rd 7:23 BEL - Josh Dixon 4 yd run (Austin Childers kick) 4th 2:01 CEN - C. Bolden 35 yd pass from Tajh Milliken (Derius Jones rush failed). Attendance - 5,360

#### Class 4A Franklin Simpson 7 0 0 14 7 7 14 Highlands 14 7 42 1st 10:41 HIGH - Zach Harris 26 yd run (Carter New kick) 6:22 FS - Dar. Wickware 1 yd run (Ian Greer kick) :16 HIGH - Zach Harris 3 yd run (Carter New kick) 2nd 5:46 HIGH - Donovan McCoy 19 yd pass from Patrick Towles (Carter New kick) 3rd 8:31 HIGH - Zach Harris 17 yd run (Carter New kick) 5:05 FS - Max Bennett 1 yd run (Ian Greer kick) 4th 11:48 HIGH - Jake True 7 yd run (Carter New kick) 5:20 HIGH - Patrick Towles 1 yd run (Carter New kick). Attendance - 7,023

#### Class 5A **Bowling Green** 20 14 14 7 55 Anderson County 0 3 0 0 3 1st 7:37 BG - Hunter Neveras 4 yd run (Devin Hayes pass failed) 4:42 BG - KJ Cofer 73 yd pass from Scooter Hollis (Sam Williams kick) 1:43 BG - KJ Cofer 1 yd run (Sam Williams kick) 2nd 8:05 BG - Jalen Hunter 3 yd pass from Scooter Hollis (Sam Williams kick) 3:13 AC - Bill Rose 20 yd field goal 1:46 BG - Scooter Hollis 16 yd run (Sam Williams kick) 3rd 8:31 BG - Scooter Hollis 75 yd run (Sam Williams kick) 5:25 BG - KJ Cofer 70 yd run (Sam Williams kick) 4th 9:02 BG - Devin Hayes 11 yd run (Sam Williams kick).

Attendance - 8,623 Class 6A 28 Trinity 14 13 7 62 Scott County 7 7 0 7 21 1st 11:01 SC - Dierrius Dumphord 18 yd run (Palmer Ward kick) 6:21 TRI - Dalyn Dawkins 5 yd run (Bayley Shoptaw kick) 1:59 TRI - Dalyn Dawkins 11 yd run (Bayley Shoptaw kick) 2nd 11:33 TRI - Jackson Noe 38 yd pass from Travis Wright (Bayley Shoptaw kick) 6:24 TRI - Dalyn Dawkins 39 yd run (Bayley Shoptaw kick) 1:18 TRI - Dalyn Dawkins 46 yd run (Bayley Shoptaw kick) 1:05 SC - Scott Daniel 95 yd kickoff return (Palmer Ward kick) :01 TRI - Marquis Smith 43 yd pass from Travis Wright (Bayley Shoptaw kick) 3rd 10:41 TRI - James Quick 42 yd pass from Travis Wright (Bayley Shoptaw kick) 3:12 TRI - James Quick 8 yd pass from Travis Wright (Bayley Shoptaw kick failed) 4th 10:56 TRI - Garrett Sauer 62 yd run (Bayley Shoptaw kick) 2:50 SC - Scott Daniel 29 yd pass from Clay McKee (Palmer Ward kick). Attendance - 6,691

#### 2010

Class 1A							
Hazard	0	0	0	6	-	6	
Mayfield	14	19	14	0	-	47	
1st 9:41 MAY Jonathan J	ackson	46 yd	run (M	arc Wy	nstra	kick)	
3:50 MAY Devin Jones 55	yd pas	s from I	Luke Gu	ihy (Ma	arc Wy	nstra	
kick) 2nd 4:07 MAY Kenny Payton 24 yd pass from Luke Guhy							
(Marc Wynstra kick faile	d):40 N	/IAY Jo	nathan	Jackso	n 5 yo	d run	
(Luke Guhy pass failed) :	10 MAY	' Kenny	Paytor	n 28 yc	pass	from	
Luke Guhy (Marc Wynstra	Luke Guhy (Marc Wynstra kick) 3rd 9:39 MAY Devin Jones 23 yd						
run (Marc Wynstra kick) :	18 MAY	' Decol	e Noon	an 1 yo	d run (	Marc	
Wynstra kick) 4th :46 HAZ	Z JON C	OMBS 5	55 yd ru	in (Aus	tin Joh	nson	

#### Class 2A

pass failed). Attendance - 5,761

Class ZA						
Newport Central Catholic	7	14	14	7	-	42
Owensboro Catholic	0	0	0	0	-	0
1st 2:57 NCC Chris Kelly	6 yd	run (Ma	att Bui	ns kick	:) 2nd	7:45
NCC Jake Cain 15 yd run (	Matt	Burns k	ick) 3:0	)3 NCC	Chris	Kelly
1 yd run (Matt Burns kick)	3rd	7:50 NC	C Brad	ly High	tchew	5 yd
run (Matt Burns kick) 1:32	NCC	Brady H	lightch	ew 5 y	d run (	Matt
Burns kick) 4th 6:29 NCC	Dyla	n Hayes	s 71 y	d run (	Matt B	Burns
kick). Attendance - 7,964						

Class 3A						
Belfry	0	0	7	0	-	7
Central	14	13	13	6	-	46
1st 7:04 CEN Kevon Dun	bar 34 y	d pass	from Ta	ajh Mill	liken (I	Musa
Kamara kick) 4:52 CEN A	Anthony	Wales	33 yd r	un (Mu	usa Ka	mara
kick) 2nd 6:43 CEN Antho	ony Wale	es 53 ye	d run (N	lusa Ka	amara	kick)
2:55 CEN Demontre Boy	d 60 vd	fumble	recove	rv (Mi	isa Ka	mara

kick blocked) 3rd 10:12 CEN Kevon Dunbar 46 yd interception return (Musa Kamara kick) 5:10 CEN Jaquez Howard 6 yd run (Musa Kamara kick failed) 3:28 BEL Jeffre Pruitt 22 yd run (Austin Childers kick) 4th 2:21 CEN Tajh Milliken 22 yd run (Musa Kamara kick blocked). Attendance - 5,792

#### Class 4A

Boyle County	0	0	14	7	-	21		
Allen County-Scottsville	0	7	0	7	-	14		
2nd :00 ACS Zach Tabor 12 yd pass from Matt Hobdy (Brandon								
Boards kick) 3rd 7:23 BOY Chris Cook 19 yd run (Will Harris kick)								
3:12 BOY Lamar Dawson	6 yd run	(Will H	larris ki	ck) 4th	10:54	BOY		
Devon Cox 4 yd run (Will	Devon Cox 4 yd run (Will Harris kick) 6:56 ACS Jacob Costello 38							
yd pass from Matt Hobdy (Brandon Boards kick). Attendance -								
13,167								

#### Class 5A

Highlands	12	21	17	0	-	50			
Christian County	0	0	0	0	-	0			
1st 5:29 HHS Patrick Towl	es 6 yd	l run (	Adam V	/einel	kick fa	ailed)			
2:36 HHS Patrick Towles	24 yd r	run (Pa	atrick To	wles i	rush fa	ailed)			
2nd 11:15 HHS Patrick Towles 23 yd run (Adam Weinel kick) 8:38									
HHS Patrick Towles 1 yd r	un (Ada	am We	inel kicl	() :27 I	HHS Pa	atrick			
Towles 9 yd run (Adam W	/einel k	ick) 3r	d 8:51 I	HHS Ac	dam W	einel			
37 yd field goal 6:03 HHS Corey Compton 1 yd run (Adam Weinel									
kick) 5:48 HHS Billy Huddleston 25 vd interception return (Adam									
Weinel kick). Attendance	- 5,959	,							

#### Class 6A

Trinity (Lou.)	10	21	7	0	-	38		
Male	0	0	0	0	-	0		
1st 11:37 TRI James Quick 95 yd run (Joseph Crenshaw kick) 2:03								
TRI Joseph Crenshaw 27 yd field goal 2nd 11:42 TRI Derek Bishop								
6 yd run (Joseph Crenshav	v kick)	6:07 T	RI Hunt	er Kop	p8yd	pass		
from Travis Wright (Joseph	Crens	haw ki	ck) 1:01	TRI D	erek Bi	shop		
18 yd pass from Travis W	right (J	oseph	Crensh	aw kic	k) 3rd	3:16		
TRI Derek Bishop 4 yd pass from Travis Wright (Joseph Crenshaw								
kick). Attendance - 9,116								

#### 2009

Class 1A						
Mayfield	7	0	12	0	-	19
LCA	7	21	14	13	-	55

1st 5:50 LCA - Dom. Hayden 5 yd run (Chaz Witt kick) :58 MAY - Xavier Shelton 47 yd pass from Luke Guhy (Marc Wynstra kick) 2nd 11:45 LCA - Dom. Hayden 27 yd run (Chaz Witt kick) 2:12 LCA - Bran. Burdette 25 yd pass from Lucas Witt (Chaz Witt kick) 3rd 10:39 MAY - Matthew Shultz 1 yd run (Marc Wynstra kick failed) 3:39 LCA - Lucas Witt 4 yd run (Chaz Witt kick) 3:26 MAY - Xavier Shelton 76 yd pass from Lucas Witt (Chaz Witt kick) 1:09 LCA - Chad Hall 16 yd pass from Lucas Witt (Chaz Witt kick) 4:107 LCA - Will Collins 1 yd run (Chaz Witt kick). Attendance - 3,582

#### Class 2A

Clubb ZA									
Fort Campbell	7	0	15	7	-	29			
DeSales	0	9	0	0	-	9			
1st 5:08 FC - Antonio Andrews 20 yd run (Darien Upshaw kick)									
2nd 7:12 DS - Ryan Johnson 25 yd field goal :18 DS - Ryan John-									
son 4 yd run (kick failed) 3rd 4:01 FC - Breeon Moreno 15 yd									
pass from Antonio Andrev	ws (Dar	ien Up	shaw k	(ick) 2	04 FC	- Tre			
Powell 59 yd punt return (	Chris Al	len pa	ss from	Antoni	o Andr	ews)			
4th 3:00 FC - Troy Turner 50 yd run (Darien Upshaw kick). At-									
tendance - 4,157									

7	0	7	7	-	21		
0	0	0	0	-	0		
1st 8:24 PT - Dshon Jackson 28 yd interception return (Will Nicho-							
ar Harmo	on 48 y	d pass	from K	risten	Jack-		
son (Will Nicholas kick) 4th 6:33 PT - Kristen Jackson 31 yd run							
(Will Nicholas kick). Attendance - 6,106							
	on 28 yd ar Harmo 4th 6:33	000 on 28 yd interco ar Harmon 48 y 4th 6:33 PT - K	0 0 0 on 28 yd interception ar Harmon 48 yd pass 4th 6:33 PT - Kristen .	0 0 0 0 0 on 28 yd interception return ar Harmon 48 yd pass from K 4th 6:33 PT - Kristen Jackson	0 0 0 - on 28 yd interception return (Will N ar Harmon 48 yd pass from Kristen 4th 6:33 PT - Kristen Jackson 31 y		

Class 4A						
Lone Oak	3	19	7	0	10 [7 3] - 39	)
Boyle County	7	0	6	16	13 [7 6] - 42	
1st 7:48 LO - Jack Coorts	30 yd	field	goal	5:26	BC - Rees Mac	-



Shara 3 yd run (Phil. Barsotti kick) 2nd 11:56 LO - Matt Starks 2 yd run (Jack Coorts kick) 5:35 LO - Matt Starks 11 yd pass from Cameron Looper (kick failed) :56 LO - Felix Colon 48 yd pass from Cameron Looper (kick failed) 3rd 9:57 BC- Rees MacShara 70 yd pass from Boone Goldsmith (rush failed) 4:01 LO - Matt Starks 6 yd pass from Cameron Looper (Jack Coorts kick) 4th 8:53 BC -Zach Hester 8 yd pass from Boone Goldsmith (pass failed) 4:05 BC - Lamar Dawson 6 yd pass from Boone Goldsmith (Phil. Barsotti kick) :04 BC - Phil. Barsotti 38 yd field goal OT 12:00 BC - Boone Goldsmith 1 yd run (Phil. Barsotti kick) 12:00 LO - Cameron Looper 3 yd run (Jack Coorts kick) 12:00 LO - Jack Coorts 26 yd field goal 12:00 BC - Boone Goldsmith 1 yd run. Attendance - 6,837

Class 5A								
John Hardin	0	0	0	7	-	7		
Highlands	7	14	14	0	-	35		
1st 3:19 HHS - A. Collinsworth 8 yd run (Adam Weinel kick) 2nd								
8:54 HHS - A. Collinsworth 12 yd run (Adam Weinel kick) 6:34								
HHS - A. Collinsworth 4 yd	run (A	dam W	'einel ki	ck) 3rd	11:46	HHS		
- Will Bardo 98 yd kickoff								
Patrick Towles 11 yd run (A	dam V	Veinel I	kick) 4t	h 9:06	JH - Je	remy		
Harness 35 yd pass from Matt Simmons (Alan Harber kick). At-								
tendance - 6,695								

Class 6A								
St. Xavier	7	7	7	13	-	34		
Trinity	3	7	0	0	-	10		
1st 5:24 TRI - Cooper Bohr	า 21	yd field	goal	:52 ST)	K - Mi	chael		
Montano 10 yd run (Wyatt Gray kick) 2nd 9:24 TR - James Quick								
51 yd pass from Brad Kragt	thorp	e (Coop	er Boł	ın kick)	1:33	STX -		
Jeremiah Neal 1 yd run (Wy	att G	ray kick)	3rd 3	:39 STX	( - Jere	miah		
Neal 4 yd run (Wyatt Gray kick) 4th 8:31 STX - Jeont'a Hayden 3								
yd run (Wyatt Gray kick) 4:54 STX - Jeff Goodwin 16 yd pass from								
Wyatt Gray (Wyatt Gray kick failed). Attendance - 9,962								

2008							
Class 1A							
Hazard	0	0	0	7	-	7	
Beechwood	7	7	0	0	-	14	
1st 5:15 B - Matt Rigdon	6 yd r	un (Cu	ıllen Bı	urke kio	ck) 2n	00: b	
B - Nieco Teipel 3 yd pass	from N	Aatt R	iadon (	Cullen	Burke	kick)	
4th 4:00 H - Tyler Olinger 1 yd run (Austin Delpont kick). Atten-							
dance - 3,316	, <b>,</b>				,.		
dance 3,510							
Class 2A							
Newport Central Cath	0	0	13	10	-	23	
Fort Campbell	7	0	6	13	-	26	
1st 2:59 FC - Antonio Andr	rews 1	vd rur	(Matt	Lassitt	er kick	) 3rd	
9:16 FC - JD Ervin 81 yd pa							
7:22 NCC - Ben Parr 61 yd					•		
- Rob Kues 10 yd run (Chi							
Parr 37 yd run (Chris Gross							
, ,		,					
yd run (Matt Lassitter kick) 3:30 NCC - Chris Grosser 35 yd field							
goal 1:44 FC - Antonio Andrews 59 yd pass from JD Ervin (kick							

Class 3A								
Breathitt County	7	0	6	6	-	19		
Central	0	21	6	13	-	40		
1st 3:18 B - Zack Epperson 18 yd pass from Jade Haddix (Billy Da-								
vis kick), 2nd 7:02 C - Chance Hughes 18 yd run (Rizik Lado kick)								
1:13 C - Ste. Robinson 65 yd pass from Chris King (Rizik Lado kick)								
:00 C - Tim Patterson 1 yd	run (R	izik Lad	o kick)	3rd 3:4	49 C -	Chris		
King 11 yd run (kick failed	) 3:24	B - Jad	e Had	dix 64 y	/d run	(kick		
failed) 4th 11:07 C - Char	ce Hu	ghes 31	yd ru	n (Rizik	: Lado	kick)		
7:14 B - Channing Fugate 31 yd run (kick blockd) 2:45 C- Anthony								
Wales 1 yd run (kick failed). Attendance - 3,917								

blocked). Attendance - 4.635

Class 4A								
Bell County	0	0	9	6	-	15		
Bullitt East	0	7	0	6	-	13		
2nd 11:58 BE - Zach McCarthy 1 yd run (Josh Smith kick)								
3rd 8:42 BC - Spencer Greer 4 yd run (Monte Merrick kick) :00								
BC - Keith Lowe safety 4th 3:40 BC - J.D. Hilton 9 yd pass from								
Shawnta Zachery (pass failed) :10 BE - Zach McCarthy 1 yd run								
(pass failed). Attendance	- 6,103							

Class 5A						
Highlands	7	8	6	14	-	35
Christian County	6	3	6	0	-	15
1st 2:22 CC - Vashun Ban	ks 6 y	d run (	rush fa	ailed) :2	25 H -	Clint
Crawford 7 yd run (K. Rose	nhage	n kick)	2nd :3	3 CC -	Josh K	night
29 yd field goal :06 H - D	aniel	Gold 13	3 yd pa	ass fror	n Tony	/ Gui-
dugli (Josh Conner run) 3rd	10:39	H - Jos	h Con	ner 15 y	/d run	(pass
failed) 1:36 CC - Vashun B	anks 1	4 yd ru	n (kick	blocke	d) 4th	n 9:30
H - Tony Guidugli 50 yd ru	un (Da	vid Hog	jue pa	ss fron	1 Josh	Con-
ner) 4:47 H - Clint Crawfo	rd 11	yd run	(pass f	ailed).	Atten	dance
- 5,206						

Class 6A						
	-					-
Simon Kenton	0	0	0	0	-	0
Trinity	13	28	7	0	-	48
1st 7:23 T - Tim Phillips	l1 yd r	un (kick	failed	l) :57 T	- Can	neron
Smith 5 yd run (Nick Rob	ertson	kick) 2n	d 9:56	6 T - Da	rick N	lix 81
yd pass from Cameron Sn	nith (N	ick Robe	rtson	kick) 8:	05 T -	Scott
Radcliff 66 yd pass from	Came	ron Smit	th (Nio	k Robe	ertson	kick)
3:59 T - Tim Phillips 20 y	d pass	from Ca	meror	n Smith	(Nick	Rob-
ertson kick) 1:30 T - Tim						
3rd 4:35 T - Tim Phillips	13 yd r	un (Nick	Robe	rtson k	ick). A	Atten-
dance - 11,556						

#### 2007 Class 1A Beechwood 14 7 17 0 38 Lexington Christian 7 7 14 7 35 1st 4:40 B - Cody Elliott 9 yd run (Ryan Amelung kick)LCA - Dominique Hayden 3 yd run (Craig McIntosh kick) 2:18 B - Ryan Amelung 99 yd kickoff return (Ryan Amelung kick) 2nd 6:39 B - Tommy Bankemper 5 yd run (Ryan Amelung kick) 2:43 LCA - Dominique Hayden 1 yd run (Craig McIntosh kick) 3rd 9:27 LCA - Brandon Burdette 20 yd pass from Lucas Witt (Craig McIntosh kick) 5:49 LCA - Dominique Hayden 10 yd run (Craig McIntosh kick) 2:45 B - Team safety 1:50 B - Tommy Bankemper 3 yd run (Tommy Bankemper pass from Cody Elliott) 0:26 B - Ryan Amelung 62 yd punt return (Ryan Amelung kick) 4th 11:05 LCA - Brandon Burdette 49 yd pass from Lucas Witt (Craig McIntosh kick). Attendance - 3,792 Class 2A

Class ZA								
Fort Campbell	0	7	0	14	-	21		
Newport Cent. Cath.	0	7	0	0	-	7		
2nd 7:30 FC - Chris Allen 10 yd pass from C.J. Croft (Alan R. John-								
son kick) 0:35 NCC - Matt Ritter 26 yd pass from Rob Kues (Chris								
Grosser kick) 4th 11:25 FG	C - Lor	enzo H	ines 7	yd pas	s fron	n C.J.		
Croft (Alan R. Johnson kick	() 2:54	FC - D	exter [	Durrant	e 67 y	d run		
(Alan R. Johnson kick). Attendance - 5,679								

Class 3A								
Central	7	7	7	6	-	27		
Belfry	0	10	0	7	-	17		
1st 1:39 C - Darrell Taylor 48 yd run (Rizik Lado kick) 2nd 8:17								
B - Dustin May 1 yd run (Glen Earnest kick) 6:44 B - Glen Earnest								
28 yd field goal 0:00 C -	Darrell	Taylor 1	76 yd i	ntercep	otion r	eturn		
(Rizik Lado kick) 3rd 10:05 C - Stephon Robinson 26 yd pass from								
Leland Banks (Rizik Lado kick) 4th 11:34 B - Dustin May 6 yd run								
(Glen Earnest kick) 1:30 C	- Darre	II Taylor	45 yd	run (kio	k bloc	ked).		

Attendance - 7,619		.,	j			
Class 4A						
Lone Oak	0	0	0	7	-	7
Lexington Catholic	14	21	7	7	-	49
1st 08:32 LC - Winston (	Guy 21 y	d run (L	ane Pu	imphrey	/ kick)	5:17
LC - Shane Israel 1 yd ru	n (Lane I	Pumphr	ey kick	) 2nd 8:	07 LC	- Nic
Ward 8 yd run (Lane Pur	mphrey k	ick) 4:3	7 LC -	Shane I	srael 2	27 yd
run (Lane Pumphrey kicl	k) 0:47 L	C - Wins	ston Gu	iy 16 ya	l pass	from
Nic Ward (Lane Pumphr	ey kick)	3rd 1:59	9 LC - 9	Shane I	srael 2	20 yd
run (Lane Pumphrey kic	k) 4th 1	1:16 LC	🛛 - Sha	ne Isra	el 5 yo	l run
(Lane Pumphrey kick) 3:	24 LO - J	amariel	le Brov	vn 49 yo	d pass	from
Corey Robinson (Jack Co	oorts kick	k). Atter	ndance	- 7,603		

Class 5A								
Bowling Green	0	0	7	0	-	7		
Highlands	7	14	7	0	-	28		
1st 4:58 H - Josh Conner 1 yd run (Drew Bathiany kick) 2nd 5:43 H								
- Josh Conner 2 yd run (D	rew Bat	hiany ki	ick) 0:0	0 H - Te	erry O'	Brian		

44 yd pass from Clay Cecil (Drew Bathiany kick) 3rd 3:30 H - Clay Cecil 4 yd run (Drew Bathiany kick) 1:32 BG - Trent Steelman 7 yd run (Max Oldham kick). Attendance - 6,231

#### Class 6A

St. Xavier 7 21 0 0 [0] - 28 Trinity (Louisville) 0 7 [6] - 34 14 7 1st 8:04 T - Tim Phillips 30 yd run (Zlatan Petrovic kick) 2:44 STX - Ben Zoeller 2 yd run (Wyatt Gray kick) 0:41 T - Nathan Dutton 5 yd pass from William Stein (Zlatan Petrovic kick) 2nd 8:17 STX - Kevin Brinkman 15 yd pass from Ben Zoeller (Wyatt Gray kick) 4:49 T - Tim Phillips 3 yd run (Zlatan Petrovic kick) 0:50 STX -Aaron Bottner 8 yd pass from Ben Zoeller (Wyatt Gray kick) 0:00 STX - Benjamin Brown 22 yd pass from Brent Sweeney (Wyatt Gray kick) 4th 0:32 T - Jeff Neagli 2 yd pass from William Stein (Zlatan Petrovic kick) OT 12:00 T - Wes Weitlauf 1 yd run. Attendance - 15,696

#### 2006

7	10	0	20	-	37			
0	13	21	0	-	34			
Vickers	17 yo	d pass	from J	ared H	larris			
2 NCC	C - Dus	stin Zin	k 20 yo	d field	goal			
d kick	off retu	ırn (Jor	dan Ga	y kick)	6:39			
NCC - Michael Vickers 76 yd run (Dustin Zink kick) 5:27 D- Darren								
Ross 76 yd pass from Rich Witten (Jordan Gay kick failed)3rd 6:02								
ordan	Gay ki	ck) 5:0	2 D- Za	ich Dav	Nson			
(Jorda	n Gay	kick) 2:	27 D- D	Daylen	Mor-			
Vitten	(Jordaı	n Gay k	tick) 4t	h 6:58	NCC			
ass froi	m Jare	d Harris	i (Dusti	n Zink	kick)			
er 16 y	d pass	from Ja	ared Ha	arris (D	ustin			
ael Vic	kers 52	yd pas	s from .	Jared H	larris			
tendar	nce - 4,	396						
	0 Vickers 2 NCC d kick d run ( Witten ordan (Jorda Vitten ass from er 16 y ael Vic	0 13 Vickers 17 yr 2 NCC - Dus rd kickoff retu d run (Dustin Witten (Jordan Gay Vitten (Jordan fass from Jarer er 16 yd pass ael Vickers 52	0 13 21 Vickers 17 yd pass 2 NCC - Dustin Zin rd kickoff return (Jord d run (Dustin Zink ki Witten (Jordan Gay kick) 5:0 (Jordan Gay kick) 5:0 (Jordan Gay kick) 2: Vitten (Jordan Gay ki ss from Jared Harris er 16 yd pass from Ja	0 13 21 0 Vickers 17 yd pass from J 2 NCC - Dustin Zink 20 yr d kickoff return (Jordan Ga d run (Dustin Zink kick) 5:2 Witten (Jordan Gay kick) 4il ordan Gay kick) 5:02 D- Za (Jordan Gay kick) 2:27 D- E Vitten (Jordan Gay kick) 4it ses from Jared Harris (Dusti er 16 yd pass from Jared Ha ael Vickers 52 yd pass from	0 13 21 0 - Vickers 17 yd pass from Jared H 2 NCC - Dustin Zink 20 yd field d kickoff return (Jordan Gay kick) d run (Dustin Zink kick) 5:27 D- D. Witten (Jordan Gay kick) 5:02 D- Zach Dav (Jordan Gay kick) 5:02 D- Zach Dav (Jordan Gay kick) 2:27 D- Daylen Vitten (Jordan Gay kick) 4th 6:58 sss from Jared Harris (Dustin Zink er 16 yd pass from Jared Harris (D ael Vickers 52 yd pass from Jared H			

#### Class 2/

Class ZA						
Russell	6	6	0	0	-	12
Mercer	8	7	0	0	-	15
1st 0:37 R- Aaron Beekr	nan 16 yd	l run ([	Dwaine	Evans	kick fa	ailed)
0:35 M- Devin Patton 0	yd fumbl	e reco	very (B	randon	Ford	rush)
2nd 4:34 R- Kasey Clark	k 8 yd ru	n (Tyle	r Jones	rush f	ailed)	3:41
M - Cory Jackson 53 yd i	run (Josh I	Ewing	kick). A	ttenda	nce - 6	5,814

#### Class 24

Class 3A									
Covington Catholic	9	8	7	3	-	27			
Bowling Green	0	0	8	0	-	8			
1st 5:34 CC- Shane Poph	nam 33	yd fiel	d goal	4:54 (	CC- Na	athan			
Kater 14 yd fumble recovery (Josh Bleser rush failed) 2nd 8:40 CC-									
Kurt Bovard 16 yd pass from Josh Bleser (Peter Sutton pass from									
Josh Bleser) 3rd 5:18 CC-	Brent B	uckley	6 yd ru	ın (Sha	ne Pop	bham			
kick) 0:40 BG- Anthony Davis 46 yd pass from Trent Steelman									
(Chris Johnson pass from Trent Steelman) 4th 0:32 CC- Shane									
Popham 25 yd field goal.	Attenda	nce - 7	,379						

#### Cla Trin

Class 4A								
Trinity		10	17	7	7	-	41	
Ryle		0	0	0	7	-	7	
4 - 2 40 T D	<b>T</b> U U	22 1		14.50	T A I	D	20	

1st 2:49 T- Ryan Tydlacka 23 yd field goal 1:53 T- Alex Dutton 20 yd pass from Nick Petrino (Ryan Tydlacka kick) 2nd 10:09 T- Ryan Tydlacka 40 yd field goal 5:00 T- Tim Phillips 8 yd run (Ryan Tydlacka kick) 1:04 T- Kyle Flynn 38 yd pass from Nick Petrino (Ryan Tydlacka kick) 3rd 0:42 T- Nathan Dutton 20 yd pass from Nick Petrino (Ryan Tydlacka kick) 4th 9:43 T- Alex Dutton 45 yd pass from Nick Petrino (Ryan Tydlacka kick) 5:18 R- Scott Gray 14 yd run (Ross Uminger kick). Attendance - 10,623

#### 2005 CI 44

Class TA								
Mayfield	0	0	0	7	-	7		
Newport Cent. Cath.	21	7	7	7	-	42		
1st 7:26 NCC-Scott Gesen	hues 1	6yd pas	ss fron	n Sam I	Diehl (	Scott		
Gesenhues kick) 0:44 NC	C - Kev	in Buet	er 66	yd pass	s from	Sam		
Diehl (Scott Gesenhues kick) 0:04 NCC- Josh Canafax 54 yd punt								
return (Scott Gesenhues k	ick) 2n	d 2:59 I	NCC- S	am Die	ehl 3 ye	d run		
(Scott Gesenhues kick) 3rd	7:27	NCC- 35	5 yd pa	ss from	n Sam	Diehl		
(Scott Gesenhues kick) 4th	า 8:26	NCC- B	randor	ı Kohrs	32 yd	pass		
from Sam Diehl (Scott Gesenhues kick) 2:23 M-Josh Hatchell 1 yd								
run (Tommy McNutt Kick).	Attend	lance -	4,709					



14

#### Class 2A

**Owensboro Catholic** 0 0 7 14 Russell 6 7 7 27 1st 6:49 R-Kasey Clark 11 yd pass from Tommy Brown (Dwaine Evans kick) 5:14 OC-Jared Johnson 20 yd pass from David Woodward (Jared Johnson kick) 2nd 3:22 R- Kasey Clark 10 yd run (Dwaine Evans kick failed) 3rd 2:18 R-Kasey Clark 9 yd run (Dwaine Evans kick). Attendance - 7,726

#### Class 3A

**Bowling Green** 0 0 21 14 Lexington Catholic 20 15 49 7 7 1st 0:37 LC - Shane Israel 10 yd run (Brian Behr kick) 2nd 10:16 BG - Chris Reynolds 12 yd run (Casey Tinius kick) 4:53 LC - Shane Israel 1 run (kick blocked) 2:02 LC - Shane Israel 8 yd run (Brian Behr kick) 1:51 LC - Winston Guy 22 yd fumble return (Brian Behr kick) 3rd 11:05 LC - Davis Page fumle recovery in end zone (Will Osborne pass from Justin Burke) 8:47 LC - Justin Burke 1 yd run (Brian Behr kick) 4th 7:06 BG - Chris Tucker 60 yd fumble return (Casey Tinius kick) 4:06 LC - Will Osborne 13 yd run (Brian Behr kick) 3:17 BG - Bradley Barlow 20 yd pass from Trent Steelman (Casey Tinius kick). Attendance - 5,875

#### Class 4A St. Xavier 0 0 Trinity (Louisville) 0 0 7 7 1st 8:47 STX - Vic Anderson 3 yd run (Tim Dougherty kick) 0:07 T -Eric Senn 10 yd pass from Nick Petrino (Eddie Webb kick) 4th 7:22 T - Nick Petrino 37 yd run (Eddie Webb kick). Attendance - 21,424

#### 2004 Class 1A

Beechwood 3 6 23 0 0 Danville 7 Λ 7 1st 09:38 B- Eric Sawyer 54 yd pass from Patrick Muth (Patrick Muth kick) 01:11 D- Ronnie Hawkins 8 yd run (Zack Hampton kick) 2nd 02:13 B- Eric Sawyer 25 yd pass from Patrick Muth (Patrick Muth kick) 3rd 04:23 B- Patrick Muth 24 yd field goal 4th 07:33 Patrick Muth 3 yd run (Patrick Muth kick failed). Attendance - 5,917

Class 2A								
Owensboro Catholic	7	0	14	0	-	21		
Belfry	14	7	7	0	-	28		
1st 06:28 B - Doug Howard 43 yd run (Ronnie Edwards kick failed)								
05:28 OC - Jacob Randolph 65 yd pass from Zach Barnard (Jared								
Johnson kick) 2:22 B - Doug Howard 9 yd run (David Jones rush)								
2nd 00:30 B - David Jone	s 25 yd	run (I	Ronnie	Edward	ls kick	) 3rd		
10:06 B - Doug Howard 6	54 yd ru	ın (Ro	nnie Ed	wards	kick) (	07:58		
OC - Jacob Randolph 4 yd pass from Zach Barnard (Jared Johnson								
kick) 00:48 OC - Heath Wright 12 yd pass from Zach Bardnard								
(Jared Johnson kick). Atter	ndance	- 7,52	2					

Class 3A						
Boyle County 0 6 0 0 - 6						
Highlands 3 3 9 7 - 22						
1st 06:17 H - Justin Auton 30 yd field goal 2nd 09:47 B - Seth						
Tamme 17 yd pass from Brandon Smeith (Adam Dickinson kick						
failed) 00:00 H- Justin Auton 32 yd field goal 3rd 04:48 H - James						
Hubbard 1 yd run (Justin Auton kick failed) 02:16 H - Justin Auton						
38 yd field goal 4th 03:47 H - Jordan Kramer 4 yd run (Justin						
Auton kick). Attendance - 6,936						

Class 4A							
St. Xavier	14	21	0	14	-	49	
Scott County	0	0	3	6	-	9	
1st 06:42 STX - Victor Ar	nderson	61 yd	run (Ti	m Doug	gherty	kick)	
04:06 STX - Victor Ander	son 3 y	d run (	Tim Do	bughert	y kick)	2nd	
11:32 STX - Victor Anderson 34 yd run (Tim Dougherty kick) 09:29							
STX - Justin Brown 1 yd run (Tim Dougherty kick) 05:09 STX - Jus-							
tin Brown 3 yd run (Tim I	Doughei	rty kick)	3rd 0.	3:11 SC	TTO:	Jesse	
Hawkins 22 yd field goal	4th 07:	20 STX	- Justi	n Brow	n 11 y	d run	
(Tim Dougherty kick) 03:	16 STX	- Aaron	Leonh	ardt 9	yd run	(Jon	
Payne kick) 00:00 SCOTT	- Rodn	ey Hado	lix 84	yd pass	from	Cody	
Andrews. Attendance - 1	1,024						



Trinity (Louisville) defeated Male, 59-56, in the 2002 KHSAA Class 4A Championship at Cardinal Stadium, a game which is considered one of the greatest championship finals in the Association's history.

2003							
Class 1A							
Danville	0	14	14	14	-	42	
Beechwood	0	0	0	7	-	7	
2nd 08:02 D - Kelvin Turner 6 yd run (Zack Hampton kick) 00:23 D							
- Kelvin Turner 6 yd run (Zad	k Han	npton k	kick) 3r	d 06:34	D - Ch	arles	
Penix 38 yd run (Zack Ham	npton	kick) 0	5:18 D	- Kelvi	n Turn	er 10	
yd run (Zack Hampton kick) 4th 07:06 D - Charles Penix 11 yd							
run (Zack Hampton kick) 0	1:38	D - Kel	vin Tur	ner 3 y	d run (	Zack	
Hampton kick) 00:40 B - J	Andre	w Dan	iels 10	yd pas	s from	n Jeff	

Class 2A							
Elizabethtown	7	0	14	6	[0]	- 27	
Belfry	0	12	8	7	[6]	- 33	
1st 07:25 E - Jonathan R	usher 1	l yd ru	ın (Robl	oie Wi	itt kick	() 2nd	
11:13 B - Doug Howard 21 yd run (Ronnie Edwards kick failed)							
04:25 B -David Jones 8 vd run (David Jones rush failed) 3rd 06:55							
E - DeAndre Patterson 2					,		
David Jones 5 yd run (Da	,	•			,		
56 yd pass from Chris Too			,		,		
French 40 yd pass from Cl	,		,				
B - David Jones 9 yd run (F		•					
Jones 1 yd run. Attendand			,				

Wera (David Keam kick). Attendance - 5,145

Class 3A						
Boyle County	0	14	14	16	-	44
Highlands	3	7	0	0	-	10

1st 00:00 H - Ad. Rosenhagen 20 yd field goal 2nd 11:43 B -Brandon Smith 76 vd run (Adam Dickinson kick) 10:32 H - Jordan Nevels 1 yd run (Ad. Rosenhagen kick) 05:37 B - Brandon Smith 1 yd run (Adam Dickinson kick) 3rd 07:33 B - Brandon Smith 4 yd run (Adam Dickinson kick) B - Quinn Givhan 6 yd run (Adam Dickinson kick) 4th 07:10 B - Team safety 05:34 B - Brad Cloud 11 yd pass from Brandon Smith (Adam Dickinson kick) 02:20 B - Brandon Smith 2 yd run (Adam Dickinson kick). Attendance - 10,057

Class 4A							
St. Xavier	7	7	0	0	-	14	
Trinity (Louis.)	7	7	3	0	-	17	
1st 07:10 T - Donald Bar	nett 19	yd run	(Vince	Heller	kick) (	01:53	
STX - Dan Bick 2 yd run (	Leo Fant	e kick)	2nd 1	0:16 ST	X - KJ	Aus-	
tin-Bruce 15 yd run (Leo	Fante k	ick) 07	':58 T -	Steve	Orndo	orff 2	
yd pass from Brian Brohm (Vince Heller kick)3rd 06:12 T - Vince							
Heller 37 yd field goal. At	tendanc	e - 26,	430				

#### 2002

Class 1A						
Beechwood	0	0	7	0	-	7
Mayfield	0	7	0	7	-	14
2nd 06:49 M - Jerome Sax	ton 64	yd pas	s from	Greg C	look (A	dam
Ivey kick) 3rd 04:22 B - K	evin M	artella	18 yd	run (Cl	nase W	leber
kick) 4th 02:28 M - Derri	ck Parr	ott 1 y	/d run	(Adam	lvey l	kick).
Attendance - 4,137						

#### Class 2A **Breathitt County** 25 51 0 0 Corbin 0 0 0 1st 08:15 B - Brandon Thomas 47 yd punt return (David Little kick) 02:36 B - Justin Haddix 1 yd run (David Little kick) 2nd 11:31 B - Darren Back 2 yd run (David Little kick) 10:08 B - Dustin Breathitt7 yd pass from Justin Haddix(David Little kick failed) 04:12 B - Cour. Johnson 4 yd run (David Little kick failed) 01:27 B - Justin Haddix 1 yd run (Justin Haddix pass failed) 3rd 04:45 B - Cour. Johnson 6 yd pass from Justin Haddix (David Little kick failed) 4th 07:28 B - Brandon Thomas 22 yd pass from Justin Haddix (David

Class 3A						
Rockcastle County	0	0	0	0	-	0
Boyle County	14	0	7	0	-	21
1st 08:31 B - Michael	P. Webb	5 yd ri	un (Da	vid Jen	nings	kick)
05:33 B - Jacob Tamme	e 33 yd p	ass fro	om Bra	ndon S	mith(I	David
Jennings kick) 3rd 08:20	) B - Jaco	b Tamn	ne 20 y	d pass	from	Bran-
don Smith (David Jennir	ngs kick).	Attend	ance -	8,722		

Little kick blocked). Attendance - 5,340



Class 4A Trinity (Lou.) 14 12 19 14 59 7 21 Male 7 21 56 1st 08:27 T - Daniel Mudd 32 yd pass from Brian Brohm (K.H. Williams kick) 01:28 M - Sergio Spencer 20 yd run (Todd Flannery kick) 01:04 T - Tashawn McBroom 72 yd pass from Brian Brohm (K.H. Williams kick) 2nd 04:42 M - COREY JAMES 21 vd pass from Michael Bush (Todd Flannery kick) 04:03 T - Tashawn McBroom 45 yd pass from Brian Brohm (Team kick failed) 00:27 T - Stuart Diersen 18 yd pass from Brian Brohm (Brian Brohm pass failed) 3rd 09:48 M - Sergio Spencer 18 yd pass from Michael Bush (Todd Flannery kick) 00:27 T - Stuart Diersen 18 vd pass from Brian Brohm (Brian Brohm pass failed) 3rd 09:48 M -Sergio Spencer 18 yd pass from Michael Bush (Todd Flannery kick) 09:24 T - DANIEL MUDD 36 yd pass from (Brian Brohm pass failed) 04:57 T - Tashawn McBroom 77 yd pass from Brian Brohm (K.H. Williams kick) 03:35 M - Bryant Beck 14 yd pass from Michael Bush (Sergio Spencer pass from Michael Bush) 03:13 T - Daniel Mudd 85 yd pass from Brian Brohm (K.H. Williamspass failed) 01:06 M - Aandrew Patton 11 vd pass from Michael Bush (Michael Bush pass failed) 4th 11:58 T - Brian Brohm 1 yd run (K.H. Williams kick) 10:02 M - Michael Bush 1 yd run (Todd Flannery kick) 08:19 M - BRYANT BECK 14 yd pass from Michael Bush (Todd Flannery kick) 02:31 T - Norb Elbert 1 yd run (K.H. Williams kick) 01:24 M - Corey James 13 yd pass from Michael Bush (Todd Flannery kick) T - Daniel Mudd 36 yd pass from Brian Brohm (Brian Brohm pass failed) 04:57T - Tashawn McBroom 77 yd pass from Brian Brohm(K.H. Williams kick) 03:35 M - Bryant Beck 14 yd pass from Michael Bush(Sergio Spencer pass from Michael Bush) 03:13 T-Daniel Mudd 85 yd pass from Brian Brohm (K.H. Williams pass failed) 01:06 M - Andrew Patton 11 yd pass from Michael Bush (Michael Bush pass failed) 4th 11:58 T - Brian Brohm 1 yd run (K.H. Williams kick) 10:02 M - Michael Bush 1 yd run (Todd Flannery kick) 08:19 M - Bryant Beck 14 yd pass from Michael Bush (Todd Flannery kick) 02:31 T - Norb Elbert 1 yd run (K.H. Williams kick) 01:24 M - Corey James 13 yd pass from Michael Bush (Todd Flannery kick). Attendance - 20,511

#### 2001

Class TA								
Newport C. Catholic	0	0	7	6	-	13		
Danville	7	7	0	0	-	14		
(1) 02:33 D - Jeremy Vaught pass from Adam Schott (Bennett								
Clark kick), 2nd 07:53 D -	Clark kick), 2nd 07:53 D - Kelvin Turner 57 yd run (Bennett Clark							
kick), 3rd 02:29 NCC - Steve Everson 2 yd run (Matt Heister kick),								
4th 06:23 NCC - Kevin Smith 7 yd pass from Jeff Smith (Matt								
Heister kick failed). Attendance - 5,172								

Class 2A

Prestonsburg 0 8 0 8 16 29 6 47 Bardstown 6 6 Scoring Summary: 1st 05:35 B - Joseph Blackmon 9 yd pass from John W. Monin (Lincoln Buzick kick failed), 2nd 11:48 B - Maurice Crowe 30 yd pass from John W. Monin (Joseph Blackmon pass), 11:36 B - Jamie Cotton 8 yd run (Lincoln Buzick kick), 05:47 B - Jamie Cotton 6 yd run (Lincoln Buzick kick), 03:03 B - Randy Tonge 2 yd run (Lincoln Buzick), 3rd 10:37 B - Jamie Cotton 57 yd run (Lincoln Buzick kick failed), 04:04 P - Joey Willis 1 yd run (Austin Clark pass), 4th 11:20 P - Joey Willis 2 yd run (Matt Slone pass), 07:34 B - Maurice Crowe 5 yd run (Lincoln Buzick kick blocked). Attendance - 6.150

#### Class 3A

**Rockcastle County** 0 0 0 14 14 **Boyle County** 24 18 7 0 49 1st 07:43 BC - David Jennings 37 yd field goal, 05:33 BC - Caset McCoy 2 yd run (David Jennings kick), 01:45 BC - Jacob Tamme 10 yd pass from Jeff Duggins (David Jennings kick), 00:33 BC - Casey McCov 1 vd run (David Jennings kick), 2nd 09:03 BC - David Jennings 32 yd field goal, 02:54 BC - Adam Tamme 21 yd pass from Jeff Duggins (Brad Cloud rush), 00:53 BC - Jacob Tamme 14 yd pass from Jeff Duggins (David Jennings kick), 3rd 09:05 BOYLE -Jeff Duggins 28 yd pass from Jacob Tamme (David Jennigns kick), 4th 11:08 RC - Marty Reagan 1 yd run (Jens Strietzel kick), 00:20 RC - Josh Hale 46 yd pass from Aaron Anderkin (Jens Strietzel kick). Attendance - 9,140

Class 4A						
Trinity (Lou.)	18	6	14	7	-	45
Male	13	0	0	6	-	19
4 4 00 50 7	AL 11 E		r	<b>D</b> ·	<b>D</b> 1	///

1st 08:53 T - Alex Hennessey 5 yd pass from Brian Brohm (Karl Williams kick failed), 02:29 M - Chris Barclay 32 yd pass from Michael Bush (Todd Flannery kick failed), 01:36 T - Tashawnn Mc-Broom 71 yd pass from Brian Brohm (Brian Brohm pass failed), 01:24 M - Chris Barclay 95 yd kickoff return (Todd Flannery kick), 00:26 T - DeQuese May 42 yd run (DeQuese May rush failed), 2nd 05:48 T - DeQuese May 6 yd run (Karl Williams kick failed), 3rd 10:21 T - DeQuese May 9 yd run (Chris Payne kick failed), 04:04 T - Alex Hennessey 82 yd pass from Brian Brohm (Jeff Sorg pass), 4th 10:14 T - DeQuese May 0 yd fumble recovery (Karl Williams kick), 05:15 M - Michael Bush 1 yd run (Michael Bush pass failed. Attendance - 20,485

#### 2000

Class 1A 23 Danville 9 0 0 0 Newport Covington Cath. 3 6 q (1) NCC-08:51 Rob Schumacher 39 yd field goal; (2) DAN-01:12 Buddy Trumbo 1 yd run (Bennett Clark kick); (3) DAN-06:10 Julio Gallegos 79 yd fumble recovery (Bennett Clark kick), NCC-0:50 Andy Brennenstuhl 8 yd pass from Jeff Smith (Jeff Smith pass failed); (4) DAN-11:51 Bennett Clark 30 yd field goal, DAN-07:23 Stephen Grubbs 33 yd pass from Adam Schott (Bennett Clark kick failed). Attendance - 7.714

Class 2A							
Glasgow	0	0	6	0	-	6	
Boyle County	10	14	7	7	-	38	
(1) BC-11:47 Matt Miller 9	2 yd k	ickoff re	turn (T	aylor B	egley l	(ick),	
BC-01:14 Taylor Begley 26 yd field goal; (2) BC-08:22 Matt Quinn							
1 yd run (Taylor Begley kick), BC-03:04 Matt Miller 27 yd pass							
from Jeff Duggins (Taylor	Begle	ey kick)	; (3) (	GLAS-0	7:29 R	andy	
Depp 59 yd run (Jeff Bragg pass failed), BC-00:08 Jeff Duggins							
2 yd run (Taylor Begley kick); (4) BC-07:48 Matt Quinn 7 yd run							
(Taylor Begley kick). Atten	dance	- 6,728					

Class 3A							
Owensboro	7	7	13	0	-	27	
Highlands	14	14	13	7	-	48	
(1) H-09:05 Brett Hamble	en 7 yd	l run (	Derek C	huke l	kick fa	iled),	
0-07:11 Bo Smith 1 yd ru	n (Loga	an Joh	nson kio	:k), H-(	)3:09 I	Kevin	
Mulroney 22 yd pass from Gino Guidugli (Kevin Mulroney pass);							
(2) H-10:38 Burke Lofland 10 yd pass from Gino Guidugli (Derek							
Chuke kick), O-03:21 Bo Smith 60 yd run (Logan Johnson kick),							
H-01:07 Kevin Mulroney	4 yd p	ass fr	om Gine	o Guid	ugli (E	Derek	
Chuke kick), (3) 0-07:42 L	ogan Jo	ohnsor	n 30 yd f	ield go	al, H-(	)5:42	
Brent Grover 1 yd fumb	e reco	very (l	Derek C	huke k	kick fa	iled),	
0-02:02 Logan Johnson 3	8 yd fie	ld goa	l, H-01:	12 Earr	non Mu	Jeller	
6 yd run (Derek Chuke ki	ck), O-0	01:00	Justin M	liller 84	4 yd ki	ckoff	
return (Logan Johnson ki	ck); (4)	H-05:	17 Eam	on Mu	eller 1	9 yd	
run (Derek Chuke kick). At	tendan	nce - 5,	457				

Class 4A						
Male	14	20	0	0	-	34
Trinity (Louisville)	0	0	0	14	-	14
(1s) M-09:06 Montrell Jon	es 11	yd pass	from I	Brandoi	n Blacl	kerby
(Matt Hawkins kick), M-0						
don Blackerby (Matt Haw	kins ki	ck), (2)	M-10:	39 Moi	ntrell J	ones
19 yd pass from Brandon E	lacker	by (Mat	t Hawl	kins kicl	k), M-0	)7:22
Chris Barclay 1 yd run (Ma	att Hav	vkins ki	ck faile	ed), M-0	05:04 I	Mon-
trell Jones 41 yd punt retui	m (Ma	tt Hawk	ins kic	k); (4) T	-02:53	Alex
Hennessey 22 yd run (Vind	e Phill	ips pass	s), T-01	:55 Jar	nes M	urray
10 yd run (Geoff Riddle pa	iss faile	ed). Atte	endanc	e - 10,1	119	

1999						
Class 1A						
Beechwood	6	13	13	13	-	45
Hancock County	7	8	0	7	-	22
(1) HC-08:37 Travis Atwell 1	yd ru	n (Joel I	Bivins k	cick), Bl	EECH-(	)6:25
Ben List 1 yd run (Adam Ro	bb ki	ck bloc	kd); (2)	BEECH	I-10:39	9 Ben
List 1 yd run (TM rush fumb	led) H	IC-05:1	7 Jasor	n Morris	s 32 yd	pass
from Travis Atwell (Dustin J	ackso	on pass)	, BEEC	H-03:3	5 Joe I	Ham-
pel 20 yd pass from Mike N	ie (Ac	lam Ro	bb kick	); (3) Bl	EECH-(	)9:11
Nick Sketch 11 yd run (Adar	n Rob	b kick	failed),	BEECH	- 05:58	3 Ben
List 25 vd run (Adam Robb	) kick	); (4) H	IC-11:2	1 Read	aie Wil	liams

5 yd pass from Travis Atwell (Joel Bivins kick), BEECH-05:36 Ben

List 1 yd run (Adam Robb kick) BEECH-02:12 Max Mann 1 yd run (Adam Robb kick failed). Attendance - 7,445

Class 2A						
Boyle County	0	21	0	8	-	29
Glasgow	0	6	0	0	-	6
(2) DC 10.50 Lustin A.		J. C I.		/-		

(2) BC-10:50 Justin Anderson 0 yd fumble recovery (Taylor Begley kick), BC-07:14 Rafe Holderman 66 yd missed FG return (Taylor Begley kick), GLAS-02:48 Jason Huffman 1 yd run (Tim Pierce kick failed), BC- 01:06 Matt Quinn 1 yd run (Taylor Begley kick); (4) BC-02:19 Boomer Johnson 22 yd pass from Jeff Duggins (Bobby Leffew pass). Attendance - 8,264

Class 3A						
Highlands	21	0	20	7	-	48
Owensboro	7	3	0	0	-	10
(1) HIGH-11:47 I	Brett Hamblen	91 yd	kickoff	return	(Brer	nan
Lense Lista Lucu	00.21 0.0	data data data data data data data data	4	. /n	1	

Jones kick), HIGH-06:31 Gino Guiduali 1 vd run (Brennan Jones kick), OWEN-01:03 Getty Cavitt 2 yd run (Logan Johnson kick), HIGH-00:00 Brent Grover 41 yd pass from Gino Guidugli (Brennan Jones kick); (2) OWEN-07:37 Logan Johnson 37 yd field goal; (3) HIGH-10:32 Jess Meloche 9 yd fumble recovery (TM rush failed), HIGH-05:52 Gino Guidugli 2 yd run (Brennan Jones kick), HIGH-04:50 Adam Johnston 33 yd interception return (Brennan Jones kick); (4) HIGH-05:37 Jess Meloche 1 yd run (Brennan Jones kick). Attendance - 4.850

Class 4A						
Bryan Station	0	6	15	7	[3]	- 31
St. Xavier	0	14	0	14	[6]	- 34
(2) STX-08:43 Benny Butler	15	yd run	(Justin	Bicke	tt kick	:), BS-
07:47 Eric Shelton 77 yd run	(Ry	an Pearl	kick bl	ocked	), STX-	·00:08
Ryan Payne 1 yd run (Justin E	lick	ett kick)	; (3) BS	-06:58	J.T. H	askins
3 yd run (Eric Shelton rush),	BS-(	02:46 Er	ic Shel	ton 3 y	/d run	(Ryan
Pearl kick); (4) STX-09:04 Eric	c Sa	ling 1 y	d run (J	ustin E	Bickett	kick),
BS-05:16 Rob. Haskins 49 ye	d pa	ass from	i J.T. Ha	askins	(Ryan	Pearl
kick), STX-01:14 Nick Legel	2 y	d run (J	ustin B	ickett	kick);	OT-BS
- Ryan Pearl 24 yd field goal	l, Ö	T-STX -	Ryan P	ayne 1	yd ru	ın. At-
tendance - 11,640						

#### 1998

Class 1A									
Mayfield	0	0	6	0	-	6			
Middlesboro	7	13	0	7	-	27			
(1) MID-3:36 David Kelley	5-yar	d run	(Dustin	Wynn	kick);	(2)			
MID-10:37 Wynn 33-yard FG, MID-7:22 Scott Powell 60-yard run									
(Wynn kick), MID-1:16 Wyni	n 32-y	ard FC	G; (3) MA	Y-0:15	Bo N	eely			
14-vard run (Rvan Ivev kick	k): (4)	MID-	1:51 Pov	vell 54	-vard	run			

Class 24

(Wynn kick). Attendance - 6,170

Class ZA						
Caldwell County	0	7	6	25	-	38
Danville	7	7	0	14	-	28
(1) D-6:59 Jeremy Britt 1	-yard rur	n (Will	Lucas	kick);	(2) D-1	1:43
Brian Rowland 86-yard r	un (Luca	s kick)	, C-2:4	6 Craig	g Wyat	t 52-
yard pass from Stewart	Childress	6 (Kell	y Davi	s kick);	(3) C-	5:08
Craig Wyatt 36-yard pa	ass from	Child	lress (	kick bl	ocked)	; (4)
D-11:52 Britt 29-yard run	ı (Lucas k	ick), C	2-10:43	Childr	ess 72-	yard
run (pass failed), D-9:07 I	Britt 57-y	ard ru	n (Luca	s kick),	C-6:36	5 Jer-
old Fuqua 31-yard run (k	ick failed	), C-4:	11 Fuq	ua 23-	/ard fu	mble
recovery (kick failed), C-	0:55 Fuq	ua 9-1	, ard ru	n (Dav	is kick)	. At-
tendance - 6,742		-				

Class 3A								
Waggener	0	0	0	7	-	7		
Highlands	7	21	14	14	-	56		
(1) H-5:20 Jared Lorenzen 17-yard run (Brennan Jones kick); (2)								
H-8:07 Lorenzen 1-yard run (Jones kick), H-4:26 Brian Ulbricht								
8-yard run (Jones kick), H-1:33 Lorenzen 1-yard run (Jones kick);								
(3) H-11:46 Noah Gibso								
H-0:34 Ulbricht 3-yard ru	un (Jon	es kick	); (4) I	1-7:41	Gibsor	ı 32-		
yard run (Jones kick), H-	6:37 Br	enden	Zenni '	4-yard	run (J	ones		
kick), W-4:57 DjVan Mea	ns 11-y	ard ru	n (Aaro	on Pent	ecost l	kick).		
Attendance - 7,564								

Class 4A						
Male	7	10	7	7	-	31
Tates Creek	0	7	0	0	-	7
(1) M-2:12 Jason Harris	24-vard	pass	from	Gerry	Ahrens	(Jeff



Jecker kick); (2) M-8:49 Garner Byars 42-yard pass from Ahrens (Jecker kick), TC-5:56 Jamarr Alexander 48-yard pass from Ben Reust (Aaron Camenisch kick), M-1:48 Jecker 33-yard FG; (3) M-8:35 Montrell Jones 46-yard interception return (Jecker kick); (4) M-3:30 D'Juan Ditto 12-yard pass from Ahrens (Matt Hawkins

kick). Attendance - 8,231								
<b>1997</b> Class 1A								
Beechwood	0	0	20	6	-	26		
Harrodsburg	0	0	0	0	-	0		
Scoring								
(3) B-Adam Wulfeck 11-ya								
3-yard run (Josh Bishop Ca failed) 1:29; (4) B-Wulfeck - 4,879								
Class 2A								
Bourbon County	13	6	0	20	-	39		
Owensboro Cath.	0	7	7	14	-	29		
(1) B-Carter Conley 1-yard	-				):05: E			
Perysian 3-yard run (run fai								
run (Shawn Payne kick) 4:								
0:19; (3) OC-Billy Boarmar	1 1-ya	rd run	(Payne	kick)	/:28; (	4) B-		
Conley 15-yard run (pass fa	ailed);	OC-Ja	son O'E	Bryan 42	2-yard	pass		
from Dickens (Matt Wilkin	s pass	from	Dicker	is) 7:37	; B-Je	remy		
Wigglesworth 86-yard retu								
3:43; B-Tim Perysian 36-ya								
24-yard pass from Dickens	(pass t	failed)	0:59. A	ttendar	וce - 7	,355		
Class 3A*								
Covington Catholic	7	7	7	0		21		
Hopkinsville	0	0	7	6	-	13		
(1) CC-Jeremy Madden 28	-	-		-	- 			
CC-Madden 1-yard run (Go								
36-yard run (Goetz kick)								
(Mitch Cotthoff kick) 1:18;								
failed) 8:59. Attendance - 5		101151	ampto	ii ii yu	la lan	INICK		
*-Please note that due to P		sanct	ions im	nosed (	n Hor	nkins-		
ville that the runner-up fini								
is Covington Catholic 1, Ho								
<u>j</u>	/							
Class 4A								
Trinity	0	0	0	0	-	0		
St. Xavier	0	0	3	0	-	3		
(3) STX-Ben Bosscher 26-ya	ard FG	2:22. /	Attenda	ance - 2	2,760			
1000								
<b>1996</b> Class 1A								

Class 1A								
Harrodsburg	0	6	0	8	[0]	- 14		
Beechwood	7	0	7	0	[7]	- 21		
(1) B-John Wishcer 1-yard run (Adam Wulfeck kick) 3:08; (2)								
H-Charlie Holiday 3-yard	run (k	kick fail	ed) 5:	53; (3	) B-W	ischer		
2-yards run (Wulfeck kick)	4:01;	(4) H-I	amar	Stigal	l 8-yai	rd run		
(K. Dunn run) 6:49; (OT) B-Wulfeck 8-yard run (Wulfeck kick). At-								
tendance - 3,950								

Class 2A								
Ft. Knox	14	0	7	0	-	21		
Breathitt County	0	12	0	13	-	25		
(1) F-Derek Homer 1-yard run (Chris Steiner kick) 8:58, F-Yarnell								
Collins 8-yard run (Steiner kick) 1:49; (2) B-Tim Barnett 25 pass								
from K. Moore (pass fail	ed) 3:3	3, B-Ph	illip W	atts 43	pass	from		
Moore (pass failed) 2:11	; (3) F-	Homer	4-yard	run (S	teiner	kick)		
5:58; (4) B-Watts 35 pass	from N	loore (p	oass fa	iled) 9:'	18, B-\	Natts		
20 pass from Moore (J.K. Little kick) 0:15. Attendance - 5,335								

Class 3A							
Hopkinsville	7	7	0	0	-	14	
Highlands	0	7	14	0	-	21	
(1) HP-Travis Hampton 6	-yard rι	un (Ru	iss Guff	ey kick	3:28	3; (2)	
HP-Hampton 20-yard run (Guffey kick) 6:25, HI-Randy Stegman							
69 pass from P.J. Sauer	(Damon	Chuke	e kick)	0:45; (3	3) HI-J	ustin	
Frisk 5-yard run (Chuke kick) 8:49, HI-Frisk 5-yard run (Chuke kick)							
0:10. Attendance - 8,235							

Class 4A						
Nelson County	7	7	0	14	[7]	- 35
Paul Dunbar	3	14	3	8	[6]	- 34
(1) PD-Kevin Art 41-yard F	G 2:55	; NC-Co	dy Bro	wn 89	-yard l	kickoff
return (Kaleen Matthews	kick) 2	:42; (2)	PD-Do	ugie A	llen 3	7-yard
pass from Ben Meighan	(Art k	cick) 11	:53; N	IC-Ant	hony	Boggs
70-yard run (Matthews ki	ick) 11:	:02; PD-	Allen	22-yar	d pass	s from
Meighan (Art kick) 7:30;	(3) PD-	Art 28-y	ard F	G 6:16	; (4) N	IC-Jar-
rod Benningfield10-yard	pass fr	om Gab	e Stor	ne (Ma	tthews	s kick)
6:01; NC-Stone 27-yard in	itercept	tion retu	rn (Ma	atthew	s kick)	3:46;
PD-Allen 15-yard pass fr	om Me	eighan (	Rod J	ohnsor	n run)	1:08;
(OT) NC-Benningfield 1-y	ard rur	n (Math	iews k	ick): P	D-Alle	en 10-
vard pass from Meighan (						
,						

#### 1995

Class 1A Beechwood 6 8 0 13 27 Mayfield 6 8 6 8 28 (1) M-Mike Bright 3-yard run (kick failed) 7:08; B-Brian Bishop 53yard pass from from John Wischer (kick failed) 5:22; (2) B-Wischer 1-vard run (Lubrecht run) 9:10: M-Jeff Concentine 40-vard pass from Mike Kemp (Mike Bright run) 0:11; (3) M-Terrell Starks 14yard run (kick failed) 5:29; (4) Brian Bishop 35-yard pass from Wischer (Blake Berger kick) 3:29; M-Mike Bright 2-yard run (Concentine pass from Schloesser) 2:29; B-Dustin Jones 11-yard pass from Wischer (pass failed) 1:19. Attendance - 5,850

#### Class 2A Breathitt Co. 0 6 14 8 [77] - 42 Franklin-Simpson 7 7 0 14 [70] - 35 (1) FS-Phil Smith 5-yard run (Michael Eubanks kick) 5:32; (2) FS-Nick Thurmond 1-yard run (Eubanks kick) 7:47; B-Phillip Watts 14yard pass from Waylon Chapman (kick failed) 5:23; (3) B-James Harris 13-yard run (run failed) 9:20; B-Kenneth Combs 1-yard run (Waylon Chapman kick) 4:59; (4) FS-Chad Spencer 11-yard interception return (Eubanks kick) 10:39; FS-Phil Smith 9-yard run (Eubanks kick) 3:02; B-Darrin Saylers 38-yard pass from Chapman (J. Chapman run) 1:59; (OT) FS-Phil Smith 3-yard run (Eubanks kick); B-Jonathan Chapman 2-yard run (Nate Poe kick); B-Phillip Watts 6-yard pass from Waylon Chapman (Poe kick). Attendance - 5,850

Class 3A								
Highlands	0	6	6	0	-	12		
Bowling Green	0	7	7	14	-	28		
(2) B-Derrick Kennedy 2	0-yard	pass fr	om Sy	lvester	Gray	(Will		
Wade kick) 7:35; H-Justin Frisk 15-yard pass from P.J. Sauer (kick								
failed) 0:04; (3) B-Brian	Harpool	10-ya	rd run	(Wade	kick)	8:32;		
H-Randy Stegman 5-yard pass from Sauer (pass failed) 1:12; (4)								
B-Delvin Colton 18-vard run (Wade kick) 1:58: B-Harpool 2-vard								

run (Wade kick) 1:16. Attendance - 6,375

Class 4A									
Henry Clay	0	0	0	0	-	0			
St. Xavier	12	7	0	7	-	26			
(1) STX-Tendai Charasika	1-yar	d run	(kick	failed);	9:22;	STX-			
Charasika 3-yard run (run failed) 1:27; (2) STX-Casey Henderick 41-yard fumble return (Andrew Wheeler kick) 5:11; (4) STX-Jay Arnold 5-yard pass from Kirk Esaray (Wheeler kick) 1:12. Atten- dance - 9,135									
1994									
Class 1A									
Murray	7	0	7	2	-	16			
Beechwood	6	6	6	0	-	18			
		<pre>/ -</pre>				-			

(1) M-Chris Cheany 2-yard run (Greg Miller kick) 4:39; B-Brett Brockhoeft 65-yard pass from Greg Hergott (kick failed) 2:03; (2) B-Jeff Lubrecht 10-yard run (run failed) 8:41; (3) M-Allen Thompson 13-yard run (Miller kick) 5:38; B-Brockhoeft 52-yard run (run failed) 4:17; (4) M-Hergott takes snap and runs into endzone for safety 0:00. Attendance - 5,000

Class 2A							
Bullitt East	0	0	0	7	-	7	
Danville	7	6	12	14	-	39	
(1) D-Derrick Huston	19-yard	run (Jo	onatha	n Vade	rpool	kick)	
10:58; (2) D-Jose Pop	e 27-ya	rd pass	from	Mike	Floro	(kick	
failed)0:53; (3) D-Ben Kinley 11-yard run (run failed) 5:11; D-Jon-							
athan Vanderpool 14-yard pass from Floro (pass failed) 0:38; (4)							
D-Corey Harris 4-yard run (Vanderpool kick) 10:03; D-Floro 1-yard							

run (Vanderpool kick) 8:19; BE-Eric McCauley 33-yard pass from Brandon Egan (Newton Farious kick) 5:48. Attendance: 6,550

#### Class 3A

Bowling Green	7	6	8	0	-	21		
Covington Catholic	0	9	8	7	-	24		
(1) BG-Brian Harpool 22	-yard pa	ass fror	n Ryar	Wiese	emann	(Wi-		
esemann kick) 4:34; (2)	BG-Wies	semanr	1-yar	d run (	kick fi	aled)		
9:58; CC-John Dailey 1	-yard pa	ass froi	n Kev	n Coq	swell	(kick		
failed); 3:23; CC-Terry Fa	failed); 3:23; CC-Terry Farro 40-yard FG 0:02; (3) BG-Wiesemann							
3-yard run (Wiesemann p	ass to B	ailev) 5	5:30: C	C-Coas	well 3	-vard		
run (John Dailey run) 0:00								
kick) 4:15. Attendance - 6								
,	.,							

Class 4A							
Trinity	14	0	0	7	-	21	
Boone County	0	7	0	0	-	7	
(1) T-Shawn Johnson 89-yard kickoff return (Bironas kick) 11:47;							
T-Chris Cash 1-yard run	(Bironas	kick)	1:56; (2	2) BC-S	haun	Alex-	
ander 1-yard run (Aaron Byrd kick) 2:53; (4) Johnson 56-yard run							
(Bironas kick) 3:58. Attendance - 11,425							

#### 1993

Class 1A						
Beechwood	7	0	6	0	-	13
Bardstown	0	6	6	0	-	12
(1) BW-Jeff Lubrecht 7-yar	rd run	(Shane	Bish	op kick	) 3:01	1; (2)
BT-Toine Culbert-William Re	edd 21	-yard p	ass p	lay from	ı Jeff	Floyd
(kick failed) 0:07; (3) BW-Br	ett Bro	ockhoef	t 2-ya	rd run (	kick fa	ailed)
5:48; BT-Reggie Boggs 6-y	ard ru	n (run f	ailed	) 0:05. A	Attend	lance
- 3,860						

#### Class 2A

Class ZA						
Prestonsburg	0	0	6	6	-	12
Mayfield	0	0	0	13	-	13
Scoring						

(3) P-Seth Hyden 7-yard run (kick failed) 6:09; (4) P-Thomas Ratliff 13-yard run (run failed) 8:32; M-Ceaphus Tyler 3-yard run (Carson Gream kick) 7:42; M-Montez Benjamin 4-yard run (run failed) 4:38. Attendance - 3,975

#### Class 3A

61000 07 1								
Covington Catholic	14	14	0	0	-	28		
Lincoln County	7	0	0	6	-	13		
(1) CC-Mitchell Jobe 5	6-yard r	un (Rob	Farre	ll kick)	8:31	; LC-		
Jeremy Simpson 33-yard	l run (Da	ive Fran	cis kic	k) 5:08;	CC-D	ustin		
Hicks 10-yard fumble return (Farrell kick) 0:09; (2) CC-Jobe 5-yard								
run (Farrell kick) 8:28; CC-Jobe 56-yard run (Farrell kick) 2:53; (4)								
LC-Julian Gander 6-yard run (2-pt conversion failed) 1:05. Atten-								
dance - 4,150								

#### Class 4A

Class 4A								
Male	0	0	14	15	-	29		
Shelby County	0	0	7	0	-	7		
(3) M-Ibn Green 23-yard pass from Chris Redman (Robert Walker								
1.1-1.) 10-2C: M.C		f	D	A.	N/- II	1.1.1.1		

kick) 10:36; M-Green 20-yard pass from Redman (Walker kick) 4:33; SC-Montas Allen 25-yard blocked punt return (Brad Hooligan kick) 0:07; (4) M-Dameon Wardlow 96-yard fumble return (Twyon Grady from Jason Schmitt) 4:33; M-Alvin Lloyd 47-yard run (Walker kick) 2:24. Attendance - 3,820

#### 1992 C

Class TA						
Bardstown	0	14	0	0	-	14
Beechwood	7	7	0	7	-	21
(1) BW-Greg Hergott 15-y	ard ru	n (Wulf	eck kic	k) 8:05	; (2) E	BT-T.J.
Allen 4-yard run (pass fai	led) 9:	06; BW	-Brand	on Berg	ger 29	-yard
run (Wulfeck kick) 6:42; I	BT-Will	am Reo	ld 3-ya	rd run	(Redd	run)
2:48; (4) BW-Brad Wulfec	k 10-y	ard run	(Wulfe	eck kicl	k) 3:52	2. At-
tendance - 5,590						

Class 2A						
Mayfield	0	7	0	0	-	7
Danville	7	0	0	27	-	34
(1) M-Chris Barnes 8-yard	run (Gr	eam ki	ck) 1:0	3; (2) D	-Colin	Rog-
ers 6-yard run (Vanderpoo	ol kick)	6:10;	(4)D-C	olin Ro	gers 3	-yard
						· •

run (Vanderpool kick) 10:08;D-Ben Kinley 23-yard run (Vanderpool kick) 5:58; D-Joel Gray 44-yard run (run failed) 2:46; D-Ben Kinley 63-yard interception return (Vanderpool kick) 1:29. Attendance - 4,840



### 2016 Russell Athletic/KHSAA Commonwealth Gridiron Bowl Houchens/L.T. Smith Stadium • Bowling Green • Dec. 2-4

# ŠTATE CHAMPIONSHIP GAME LINESCORES

Class 3A Paducah Tilghman 0 0 0 6 - 6 Highlands 7 0 0 8 - 15 (1) HI-Corey Scarlato 1-yard run (Huddleston kick) 2:33; (2) HI- Matt Huddleston 44-yard FG blocked 8:22; (3) HI-Huddleston 28-	1-yard run (VanHook kick) 0:04; (3) PB-Hutt 24-yard run (Hill kick) 6:59; (4) PB-Hutt 21-yard run (Hill kick) 9:23; LC-Chris Henderick- son 75-yard fumble return (pass failed) 5:32; PB-Charlie Johnson 1-yard run (Hill kick) 0:10. Attendance - 7,250
yard FG no good 10:18; (4) HI -Adam Crawford 1-yard run (Duffy	Class 4A
pass to Grimm) 5:53; PT-George Hamilton 6-yard pass from B.J.	Warren Central 0 0 0 14 - 14
Haskins (2-pt. Conversion failed) 1:43. Attendance - 4,475	Trinity 6 0 0 21 - 27
	(1) T-Ricky Boeckmann 1-yard run (kick failed) 2:12; (4) T-Craig
Class 4A	DeSensi 1-yard run (run failed) 7:02; WC-Damon Hood 7-yard
St. Xavier 0 0 0 3 - 3	run (Hood kick) 4:58; T-Leon Smith 99-yard kickoff return (Rickie
Boone County $0  0  0  -  0$	Boeckman kick) 4:43; WC-Hilton Isable 85-yard pass to Sean Ste-
(2) BC-Dave Merlo 34-yard FG failed 3:22; (4) BC-Aaron Byrd 40-yard FG failed 11:56; STX-Will Fishback 30-yard FG 8:21. At-	venson (Hood kick) 3:50; T-DeSensi 13-yard run (DeSensi pass to
tendance - 6,685	Smith) 3:02. Attendance - 8,376
lendance - 0,005	1989
1991	Class 1A
Class 1A	Pikeville 0 14 6 0 - 20
Pikeville 0 0 0 6 - 6	Trigg Co. 0 7 0 0 - 7
Beechwood 6 14 14 0 - 34	(2) P-Jason Howard 4-yard run (Bailey kick) 10:47; TC-Greg
(1) BW-Joe Johnson 1-yard run (kick failed) 8:32; (2) BW-Brandon	Bridges 1-yard run (Stinson kick) 4:13; P-Steve Bailey 1-yard run
Berger 74-yard run (pass failed) 10:49; BW-Craig Wilmhoff 1-yard	(Bailey kick) 2:26; (3) P-Bailey 9-yard run (kick failed) 1:00. At-
run (Berger run) 5:40; (3) BW-Brandon Berger 68-yard run (Wilm-	tendance - 5,400
hoff pass to Berger) 10:36; BW-Berger 64-yard run (kick failed)	
5:09; (4) P-Darrell Ratliff 6-yard run (run failed) 9:44. Attendance	Class 2A
- 3,725	Mayfield 0 0 3 0 - 3
	Danville 0 0 7 0 - 7
Class 2A	(3) M-Matt Enlow 42-yard FG 5:51; D-Donnie Redd 47-yard run
Mayfield 0 0 7 7 - 14 Danville 7 3 7 0 - 17	(Rightmyer kick) 4:20. Attendance - 4,150
(1) D-Marty Bradshaw 5-yard run (Jon Vanderpool kick) 2:21; (2)	Class 3A
D-Jon Vanderpool 22-yard FG 11:14; (3) M-Chris Barnes 1-yard	Highlands 0 0 0 7 - 7
run (Gream Carson kick) 3:48; D-Paul Morse 29-yard run (Van-	Paducah Tilghman 3 0 0 - 3
derpool kick) 1:07; (4) M-Ojay Lancaster 10-yard pass from Ben	Scoring
Brown (Gream kick) 3:46. Attendance - 2,765	(1) PT-Curt Cromwell 41-yard FG 3:28; (4) HI-Shane Daugherty
	6-yard pass from Chris Gallichio (Silz kick) 5:53. Attendance -
Class 3A	3,150
Bell County 7 14 0 14 - 35	
Meade County 7 0 6 0 - 13 BC Robbins 2 yord run (Smith kick): MC Aboll 2 yord run (Coblo	Class 4A
BC-Robbins 2-yard run (Smith kick); MC-Abell 2-yard run (Gable kick); BC-Jones run (pass failed); BC-Robbins 1-yard run (Robbins	Trinity         0         14         7         7         28           Warren Central         7         7         0         0         -         14
run); MC-Valentine 1-yard run (kick failed); BC-Robbins 1-yard	Warren Central 7 7 0 0 - 14 (1) WC-Reid Tracey 37-yard pass from J.J. Jewell (Towe kick) 7:27;
run (Jones run); BC-Smith 1-yard run (kick failed). Attendance -	(2) WC-Jewell 1-yard run (Towe kick) 11:58; T-Leon Smith 50-yard
6,125	pass from Craig DeSensi (Boeckmann kick) 10:03; T-Troy Johnson
	1-yard run (Boeckmann kick) 3:03; (3) T- Smith 11-yard pass from
Class 4A	DeSensi (Boeckmann kick) 2:56; (4) T-Jamie Roberts 2-yard run
George R. Clark 6 0 8 14 - 28	(Boeckmann kick) 4:16. Attendance - 3,470
St. Xavier 0 14 7 0 - 21	
(1) GRC-Tim Hampton 74-yard run (kick failed) 3:51; (2) STX-Carl	1988
Daley 5-yard run (Mike Conklin kick) 10:52; STX-Lee Wagner 2-yard run (Conklin kick) 7:13; (3) GRC-Eric Clay 9-yard run (Je-	Class 1A Harrodsburg 7 3 0 0 - 10
rome Embry pass to Hampton) 5:57; STX-Jerry Hobbs 1-yard run	Pikeville 0 0 14 14 - 28
(Conklin kick) 1:40; (4) GRC-Hampton 8-yard run (Hampton yard	(1)H-Ford 4-yard run (Meilstrup kick) 2:14; (2) H-Meilstrup 26-
run (Hampton kick) 8:58; GRC-Hampton 46-yard run (Hampton	yard FG 1:58; (3) P-McCoy 27-yard fumble return (McCoy kick)
kick) 7:42. Attendance - 11,575	11:49; P-Deramus 10-yard run (McCoy kick) 5:15; (4) P-Hackney
	2-yard run (McCoy kick) 11:41; P-Hackney 2-yard run (McCoy
1990	kick) 3:26. Attendance - 4,200
Class 1A	
Russellville 0 7 12 2 - 21 Bellevue 7 0 0 0 - 7	Class 2A
Bellevue 7 0 0 0 - 7 (1) B-David Kiefer 96-yard kickoff return (Stevenson kick) 11:44;	Fort Knox         14         7         14         10         -         45           Somerset         0         7         7         7         21
(2) R-Andre Morris 2-yard run (David kick) 0:10; (3) R-Onessa	Somerset 0 7 7 7 - 21 (1) FK-Thompson 50-yard run (Bradley kick) 5:59; FK-Pollard
Duncan 1-yard run (kick failed) 7:32; R-Larry Johnson 4-yard run	47-yard run (Bradley kick) 2:23; (2) FK-Polard 48-yard pass from
(run failed) 6:31; (4) R-Todd Lay tackled in endzone for safety	Thompson (Bradley kick) 9:27; S-Harris 5-yard pass from Cain
5:42. Attendance - 3,750	(Lynch kick) 2:26; (3) FK-Alderman 93-yard kickoff return (Brad-
	ley kick) 11:46; S-E. Jones 1-yard run (Lynch kick) 8:45; FK-Little
Class 2A	1-yard run (Bradley kick) 2:24; (4) FK-Polard 18-yard pass from
Fort Knox 0 7 7 7 - 21	Thompson (Bradley kick) 10:30; FK-Bradley 23-yard FG 4:50; S-
Corbin 0 7 0 0 - 7	Jones 14-yard run (Lynch kick) 2:33. Attendance - 3,300
(2) C-Brent Canady 31-yard run (Brad Rucker kick) 10:15; FK- Chazz Lewis 1-yard run (Jimmy Jacobson kick) 4:01; (3) FK-Lewis	Class 2A
13-yard run (Jacobson kick) 4:02; (4) FK-Daniel Davis 3-yard run	Class 3A Paducah Tilghman 0 17 0 7 [0] - 24
(Jacobson kick) 0:13. Attendance - 6,100	Covington Catholic 0 3 0 21 [6] - 30
	(2) CC-Butler 30-yard FG 11:47; PT-K. Johnson 84-yard kickoff
Class 3A	return (Cromwell kick) 11:35; PT-Wells 7-yard pass from Donald
Lincoln County 0 7 0 6 - 13	(Cromwell kick) 5:28; PT-Cromwell 25-yard FG 0:00; (4)CC-Ruh
Paul Blazer 7 7 7 14 - 45	11-yard run (Butler kick) 10:46; CC-Murphy 10-yard pass from
(1) PB-Chris Hutt 67-yard run (Clayton Hill kick) 7:37; (2) PB-	Hladon (Butler kick) 8:09; CC-Ruh 4-yard run (Butler kick) 3:27;
Charlie Johnson 2-yard run (Hill kick) 10:06; LC-Chris VanHook	PT-Johnson 34-yard pass from Wyatt (Cromwell kick) 2:39; (OT)

CC-Spivey 4-yard pass from Hladen (kick failed). Attendance -7,300

#### Class 4A

20 7 ۶

3 (

DuPont Manual	0	0	0	0	-	0
Trinity	7	7	14	0	-	28
(1) T-Brohm 10-yard pass	to Ho	lsclaw	(Boeck	mann	kick)	2:09;
(2) T-Brohm 18-yard run (	Boeck	mann	kick) 0:	51; (3	) T-Joh	nson
47-yard run (Boeckmann kick) 9:16; T-Brohm 36-yard pass to						
Dziedzic (Boeckmann kick) 4:39. Attendance - 8,300						

#### 1987

Class 1A						
Pikeville	14	7	7	0	-	28
Russellville	0	0	0	6	-	6
(1) P-Wright 29-yard pass	from Bla	air (Pat	McCoy	/ kick) 8	3:16; P	-Paul
Deramus 2-yard run (Mo	Coy kic	k) 3:39	; (2) P	-Hackn	ey 13	-yard
run (McCoy kick) 10:58;	(3) P-Ha	ackney	6-yard	run (N	1cCoy	kick)
8:00; (4) R-Washington 78	3-yard fu	umble r	eturn (	pass fa	iled) 1	0:06.
Attendance - 3,200						

Class 2A						
Danville	3	0	14	0	[7]	- 24
Mayfield	7	0	0	10	[6]	- 23
(1) D-Baughman 36-yard F	G 8:03	; M-W	heeler	10-yai	rd pass	s from
Schlosser (Alexandersen	kick)	2:19;	(3) D-	Stewa	rt reco	overes
fumble in endzone (Baugh	man ki	ck) 8:2	7; D-M	cDanie	el 1-ya	rd run
(Baughman kick) 3:35: (1)	M_Alos	andor	con 30.	ward F	G 11./	10· M-

(Baughman kick) 3:35; (4) M-Alexandersen 30-yard FG 11:40; N Yarber 9-yard run (Alexandersen kick) 3:38; OT-D-Walker 3-yard run (Baughman kick); M-Lovelace 3-yard run (kick blocked). Attendance - 7,200

#### Class 3A

Covington Catholic	2	0	0	14	-	16
Paducah Tilghman	0	6	0	0	-	6
(1) CC-Wyatt tackled in	end zor	ne for	safety	4:02;	(2) PT	-Kurt
Johnson 48-yard pass fror	n Randy	Wyatt	(kick fa	ailed) (	):14; (3	) CC-
Legay 10-yard pass from	Bieger (	Fieger	kick) 9	:20; (4	4) CC-V	Voolf
35-yard interception retur	rn (Fiege	r kick).	. Attend	lance	- 6,800	

#### Class 4A

Boone County	0	0	0	14	-	14
Shelby County	10	0	7	0	-	17
(1) SC-Hankins 22-yard FG	8:54;	SC-War	field 2	-yard ru	ın (Ha	nkins
kick) 2:26; (3)SC-R. Hicks	21-ya	rd run	(Hank	ins kick	() 0:41	; (4)
BC-Smith 21-yard pas fror	n Dinr	n (Bernie	er kick	() 10:31	; BC-9	Smith
6-vard run (Bernier kick) 2	11. At	tendand	e - 6.8	300		

#### 1986

Class 1A						
Cumberland	6	6	0	0	-	12
Heath	7	0	7	13	-	27
P-Kevin Rhinehart 1-yard	l run (kie	ck faile	d); H-J	amie Jo	ones 7	-yard
run (Heath Cartwright ki	ick); C-E	dward	Clark	66-yarc	l pass	from
Freddie Maggard (run fa	ailed); H	-Jamie	Jones	1-yard	run (	Cart-
wright kick); H-Reggie Marshall 2-yard run (Cartwright kick); H-						
Jones 23-yard run (kick failed). Attendance - n/a						

#### Class 24

14	0	0	0	[6]	- 20
0	14	0	0	[7]	- 21
le reco	very (Ga	abbard	kick);	NCC-J	acobs
rd (Ga	bbard k	ick); N	I-John	son 49	9-yard
n kick)	; M-Joh	inson 5	51-yar	d pass	from
Brown	1-yard	run (St	inson	kick);	NCC-
Gabbaro	d (pass	failed)	. Atter	ndance	- n/a
	0 le recov ard (Ga n kick) Brown	0 14 le recovery (Ga ard (Gabbard k n kick); M-Joh Brown 1-yard	0 14 0 le recovery (Gabbard Ird (Gabbard kick); M n kick); M-Johnson 5 Brown 1-yard run (St	0 14 0 0 le recovery (Gabbard kick); ard (Gabbard kick); M-John n kick); M-Johnson 51-yar Brown 1-yard run (Stinson	

Class 3A						
Belfry	0	0	0	0	-	0
Owensboro	7	0	7	0	-	14
O-Maurice White 86-yard	run (Ma	ark Free	er kick)	; 0-Wł	nite 79	-yard
run (Freer kick). Attendand	te - n/a					

Class 4A						
Boone County	0	7	0	7	-	14
St. Xavier	0	13	6	8	-	27
STX-Mueller 9-yard run (Bl	uemei	ier kick)	; BC-M	Iullins 1	18-yar	d run
(Jim Art kick); STX-Houk 5	1-yard	d run (k	ick fail	ed); ST	X-Cal	dwell
3-vard run (pass failed); E	C-She	ehan 35	-vard i	bass fro	om M	ullins



# STATE CHAMPIONSHIP GAME LINESCORES

(Art kick); STX-Houk 71-yard run (Houk kick). Attendance - n/a	Andy Woodall 7-yard run (Green kick); C-Richard Washington 29- yard pass from Lewis (kick failed); R-Gordon 1-yard run (Green	interception return (kick failed); H-Fangman 19-yard pass from Abner (kick failed); E-Ransdell 1-yard run (Haire run); E-Grant 55-
1985	kick); R-Brian Fruitts 38-yard run (Green kick). Attendance: n/a	yard pass from Ransdell (run failed). Attendance - n/a
Class 1A Paintsville 6 0 0 - 6 Crittenden Co. 0 7 7 0 - 14 (1) Joey Couch 2-yard runn (pass failed) 6:33; (2) CC-Denis Hodg- es 35-yard punt return (Buddy McDaniel kick); (3) CC-Donnie Phil- lips 5-yard run (McDaniel kick). Attendance - n/a	Class 2A Fort Knox 0 7 12 0 - 19 Somerset 7 7 0 0 - 14 S-James Fletcher 1-yard run (Mark Mounce kick); FK-Darren Bilberry 1-yard run (Dave Edmond kick); S-Fletcher 53-yard run	Class 4A Henry Clay 7 0 7 6 - 20 DeSales 0 7 0 0 - 7 HC-Tim Owsley 5-yard run (Dick Burke kick); D-Peter Wentworth 1-yard run (Paul McDonogh kick); HC-Jim Anderson 5-yard run
Class 2A Newport Cent. Cath. 0 0 0 8 - 8	(Mounce kick); FK-Tim Shaw 11-yard pass from Singer (kick failed); FK-Bilberry 66-yard run (kick failed). Attendance - 4,500	(Burke kick); HC-Burke 2-yard run (kick failed). Attendance - 3,300
Mayfield 6 3 7 2 - 18 M-Ricky Rush 16-yard run (kick failed); M-Kevin Stinson 41-yard FG; M-Steve Carman 6-yard run (Stinson kick); NCC-Bran Haigis 1-yard run (Jack Klein pass from Gary Gabbard fumbled lateral out of end zone. Attendance - n/a	Class 3A Conner 0 6 6 0 - 12 Franklin-Simpson 0 7 0 0 - 7 C-Artie Crawford 58-yard pass from Melvin Miles (kick failed); Franklin-Simpson Gerald Anderson 1-yard run (Anderson kick) C- Crawford 3-yard run (pass failed). Attendance - 4,000	Class 1A         Bellevue         0         0         0         -         0           Russellville         7         9         0         -         16           R-Kevin Fruits 4-yard pass from Keb Barrett (Tim Smith kick). R-Bernard Bellamy 28-yard run (pass failed); R-Smith 32-yard FG.         R-Smith 32-yard FG.           Attendance - 3,500         -         3,500         -         -
Class 3A Belfry 0 7 0 7 - 14 Paducah Tilghman 0 13 0 16 - 29 B-Jimmy Stepp 10-yard pass from Dwayne Francisco (Mark Cook kick); PT-Neal Clark 23-yard pass from Neale Chubler (Tim Bacon kick); PT-Trey McGinty 10-yard pass from Chubler (kick blocked); PT-Bacon 21-yard FG; B-Bruce Johnson 1-yard run (Cook kick); PT-Willie Shumpert 36-yard run (Bacon kick); PT-Demon Morris	Class 4A Henry Clay 7 0 7 6 - 20 DeSales 0 7 0 0 - 7 HC-Tim Owsley 5-yard run (Dick Burke kick); D-Peter Wentworth 1-yard run (Paul McDonough kick); HC-Jim Anderson 5-yard run (Burke kick); HC-Burke 2-yard run (kick failed). Attendance - 3,300	Class 2A Corbin 0 8 0 8 - 16 Fort Campbell 7 0 0 0 - 7 (1)FC-Kevin Extine 37-yard run (Darrell Stewart kick) 4:52; (2) C- Ritchie Grigsby 1-yard run (Greg Taylor run); C-Grigsby 17-yard run (Taylor run) 9:41. Attendance - n/a
60-yard interception return. Attendance - n/a Class 4A Lafayette 0 7 0 0 - 7 Trinity 7 14 7 0 - 8 T-Marty Diehl 1-yard run (Brian Weihe kick); T-Eddie Stratton 9-yard pass from Brian Stahlman (Weine kick); T-Diehl 53-yard	1982           Class 1A           Cumberland         0         0         6         -         6           Paris         7         7         14         7         -         35           P-James Clark 11-yard run (Kevin Ayers kick); P-Clark 1-yard run (Ayers kick); P-Terry Rice 49-yard run (Ayers kick); P-Tommy Skeen 50-yard run (Ayers kick); P-Clark 4-yard run (Ayers kick); Greg	Class 3A Conner 0 0 0 0 - 0 Franklin-Simpson 7 3 0 6 - 16 (1) FS-Young 35-yard run (Rafferty kick) 5:35; (2) FS-Dan Rafferty 33-yard FG 11:11; (4) FS-Rafferty 38-yard interception return (kick failed) 0:19. Attendance - 3,000
punt return (Weine kick): L-Vic Johnson 41-yard pass from Mark Lunsford (T.G. Shuck kick); T-Stratton 23-yard pass from Stahlman (Weine kick). Attendance - 6,000	Boggs 42-yard pass from Mark Blanton (kick failed). Attendance - n/a Class 2A	Class 4A Trinity 14 0 10 7 - 31 Paducah Tilghman 0 0 0 8 - 8 (1)T-Portale 3-yard run (Otis kick)3:43; T-Thistleton 6-yard pass
1984           Class 1A           Paris         0         14         6         6         -         26           Beechwood         0         21         7         7         -         35           P-Tom Reed 6-yard run (Frank Whitney kick); B-Scott Tackett         1-yard run (Mike Ward kick); P-Scott Whitaker 22-yard run (Whit-	Glasgow 0 0 0 6 - 6 Corbin 0 3 8 7 - 18 C-Harold Rudy 21-yard FG; C-Timmy Greer 5-yard run (Greg Dun- cum run); C-Steve Rawlings 1-yard run (Reedy kick); G-Todd Chil- dress 3-yard run (pass failed). Attendance - 1,700	from Portale (Otis kick); (3)T-Havill 39-yard pass from Portale (Otis kick) 8:14; T-Otis 25-yard FG 2:23; (4) T-Blocker 17-yard pass from Portale (Otis kick) 9:52; PT-Parker 18-yard run (Marshall run) 0:38. Attendance - 7,500 1979
ney kick); B-Rod Miller 48-yard pass from Chris Bowling (Ward kick); B-Tackett 1-yard run (Ward kick); P-Tommy Sheen 24-yard run (kick failed); B-Scott Tackett 46-yard run (Ward kick); P-Whita- ker 3-yard run (run failed); B-Tackett 22-yard run (Ward kick). At- tendance - 5,618	Class 3A         6         0         0         -         6           Highlands         6         0         0         -         6           Franklin-Simpson         0         0         0         -         0           H-Mike Thompson 30-yard pass from Jeff Krener (kick failed). Attendance - 4,000         -         -         -         -	Class 1A Bellevue 0 7 0 0 - 7 Madison 0 0 0 0 - 0 B-Jon Sutkamp 1-yard run (Eddie Rough kick). Attendance - 3,000
Class 2A Fort Knox 0 0 0 7 - 7 Newport Cent. Cath. 0 6 0 6 - 12 (2) NCC-Frank Jacobs 31-yard pass from Pat Richardson (kick failed); (4) FTK-Pat Williams 1-yard run (David Edmond kick); NCC-Rob Messmer 20-yard pass from Richardson (pass failed). Attendance - 5,618	Class 4A Christian County 7 3 0 0 - 10 Southern 0 3 0 0 - 3 CC-Red Smith 31-yard run (Gary Craft kick); S-Tony Singleton 31- yard FG; CC-Craft 35-yard FG. Attendance - 6,000 <b>1981</b>	Class 2A Pikeville 0 0 0 0 - 0 Fort Campbell 6 6 0 14 - 26 FC-Darrell Stewart 1-yard run (kick failed); FC-Bobbie Webb 15- yard run (kick failed); FC-Kevin Extine 1-yard run (kick failed); FC-Billie Church 24-yard interception return (Regional Rov run). Attendance - n/a
Class 3A Hopkinsville 0 0 0 6 - 6 Danville 10 7 0 7 - 24 D-Eric Alcorn 87-yard run (Robert Dye kick); D-Dye 36-yard FG; D-Jimmy Baughman 19-yard run (Dye kick); D-Jeff Lancaster 17- yard run (Dye kick); H-John Smithson 13-yard pass from Rodney Thomas (run failed). Attendance - 2,559	Class 1A Paris 19 0 0 0 - 19 Bellevue 0 0 7 0 - 7 (P) Robert Maggard 23-yard run (kick failed); P-James Clark 14- yard run (pass failed); P-Doug Crumble 5-yard interception return (Louie Emmons kick); B-Mike Sutkamp 3-yard run (Sutkamp kick). Attendance - 4,000	Class 3A Belfry 0 0 0 0 - 0 Franklin-Simpson 14 6 7 6 - 33 FS-Kevin Krantz 3-yard run (Dan Rafferty kick); FS-Joe Phillips 1-yard run (Rafferty kick); FS-Phillips 3-yard run (kick failed); FS-Kerry Baird 12-yard fumble recovery return (Rafferty kick); FS- Krantz 10-yard run (run failed). Attendance - n/a
Class 4A Christian County 0 7 7 0 - 14 Ballard 0 3 7 0 - 10 CC-Chuck Alston 1-yard run (Hayung Kohler kick); B-Brent Arnold 32-yard FG; B-Paul McDowell 1-yard run (Arnold kick); CC-Mack Major 1-yard run (Kohler kick). Attendance - 3,556	Class 2A Somerset 0 6 0 0 - 6 Bardstown 0 13 7 0 - 20 (2) S-Elswick 1-yard run (pass failed) 8:05; B-Kenneth Johnson 15-yard run (David Potter kick) 4:13; B-Johnson 5-yard run (kick failed) 2:26; B-Wickliffe 27-yard run, lateral from Lancaster on interception (Potter kick). Attendance - 3,500	Class 4A Butler 0 7 14 0 - 21 Henry Clay 7 0 0 0 - 7 HC-Tom Beauchamp 18-yard run (Sam Warren kick); B-Morris Manley 1-yard run (Manley kick); B-Dennis Kannapel 47-yard pass from Manley (Manley kick); B-Charles Alcon 27-yard run (Manley kick). Attendance - 10,000
1983 Class 1A Cumberland 7 0 0 6 - 13 Russellville 7 7 7 21 - 42 C-Gary Amus 11-yard pass from Johnny Lewis (Alex Knoll kick); R-Rodney Gordon 1-yard run (Sonny Green kick) R-Gordon 2-yard run (Green kick); R-Jonathan Cage 51-yard run (Green kick); R-	Class 3A Elizabethtown 3 7 8 6 - 24 Highlands 14 14 12 0 - 40 H-Fangman 21-yard pass from Abner (kick failed); E-Ransdell 28- yard FG; H-Dunn 23-yard pass from Abner (Abner run); E-Ransdell 5-yard run (Ransdell kick); H-Bankemper 56-yard run (Gillum kick); H-Abner 2-yard run (Gillum kick); H-Spritzky 40-yard pass	<b>1978</b> Class 1A Fort Campbell 0 6 9 0 - 15 Paintsville 0 7 0 6 - 13 FC-Bill Cochran 2-yard return of blocked punt (run failed); P-David LeMaster 14-yard run (Darrell Pugh kick); FC-Steve Skelton 46- yard FG; FC-Don Felder 22-yard FG; P-Roger Daniel 60-yard pass



from LeMaster (run failed). Attendance - n/a

ITOITI LEIVIASTEI (TUIT TAITEU). P	ALLEHU	ance - i	l/d			
Class 2A Somerset Mayfield M-Marcus Moss 45-yard rur able 69-yard run (kick faile Hawkins run); M-Jeff Boyd 6 - n/a	d); M-	Jeff Ja	ckson 4	1-yard	run (O	Greg
Class 3A Russell Woodford County R-Bill Jenkins 6-yard run (Mil run (Keen kick); WC-Mark M. kick); R-Keen 24-yard FG. Att	atthev	vs 1-yai	rd run (			
Class 4A Tates Creek St. Xavier STX-Mark Paslick 2-yard ru 1-yard run (Monty Ott kick) kick); STX-Terry Cushing 4-y. 81-yard pickup of fumble rer run (Ott kick); TC-Monroe 2 lace 24-yard run (Sass kick); kick). Attendance - 9,000	); STX- ard ru covery -yard	Tom H n (Sass (Sass H run (Ot	aner 6 kick); kick); T kick); T	4-yard STX-Do C-Moni ; STX-K	run ( ug Re roe 1- Cevin V	Sass edue yard Wal-
<b>1977</b> Class 1A Frankfort Bellevue B-Jack Hurtt 94-yard FG re McGurn 1-yard run (Hender (Henderson kick). Attendance	erson	kick);				
Class 2A Mayfield Corbin C-John Francioni blocked pur kick); M-Jeff Puckett 35-yar M-Jeff Jackson 78-yard run C-Don Chase 15-yard pass t tendance - 6,000	rd bloo (Davio	cked pu I Wyatt	unt ret t pass f	urn (kie from Je	ck fai eff Wy	led); att);
Class 3A Shelby County Highlands H-Rick Moore 25-yard run (k	0 0 iick fai	0 6 led). At	0 0 ttendar	0 0 ice - n/a	- - a	0 6
Class 4A Greenup County Trinity T-Mike McCarty 2-yard run (I 63-yard pass from Steve Adł bell 29-yard pass from John 12-yard run (Martin kick); T-I tendance - 6,000	kins (B Quillin	ruce M (Marti	antz ki n kick)	ck); T-J ; T-Greg	im Ca g McG	mp- iuire
<b>1976</b> Class 1A Fort Campbell Bellevue ScoringC-Rick Gibbs 21-yar 43-yard run (Mike Moats ru Attendance - n/a						
Class 2A Mayfield Corbin C-Kenny Gilbert 29-yard pas tendance - n/a	0 0 s from	0 0 I Tom H	0 6 Iarvath	0 0 (kick f	- ailed)	0 6 . At-
Class 3A Lloyd Memorial Shelby County LM-Dave Smith 1-yard run 6-yard run (Pumphrey kick kick); LM-Pumphrey 22-yard	); LM·	Smith	2-yard	run (	- - M-Loci Pump	24 0 kard hrey

ear	Class 1A	Class 2A	Class 3A	Class 4A	Class 5A	Class 6A
984	5,618	5,618	2,559	3,536		
985	Not Availa	able				
986	Not Availa	able				
987	3,200	7,200	6,800	6,800		
988	4,200	3,300	7,300	8,300		
989	5,400	4,150	3,150	3,470		
990	3,750	6,100	7,250	8,376		
991	3,725	2,765	6,125	11,575		
992	5,590	4,840	4,475	6,685		
993	3,860	3,975	4,150	3,820		
994	5,000	6,550	6,875	11,425		
995	5,850	5,850	6,375	9,135		
996	3,850	5,335	8,235	8,145		
997	4,879	7,355	5,435	22,760		
998	6,170	6,742	7,564	8,231		
999	7,445	8,264	4,850	11,640		
000	7,714	6,728	5,457	10,119		
001	5,172	6,150	9,140	20,485		
002	4,137	5,340	8,722	20,511		
003	5,145	5,055	10,057	26,430		
004	5,917	7,522	6,936	11,024		
005	4,709	7,726	5,875	21,424		
006	4,396	6,814	7,379	10.623		
007	3,792	5,679	7,619	7,603	6,231	15,696
800	3,316	4,635	3,917	6,103	5,206	11,556
009	3,582	4,157	6,106	6,837	6,695	9,962
010	5,761	7,964	5,792	13,167	5,959	9,116
011	5,386	7,077	5,360	7,023	8,623	6,691
012	6,038	8,756	7,116	8,312	9,104	7,412
013	3,151	3,504	3,811	2,997	6,009	4,716
014	6,333	6,188	6,139	7,521	7,338	8,418
015	5,726	6,253	7,198	8,461	7,755	8,629

Class 4A						
Trinity	14	14	0	0	-	28
Henderson County	14	10	0	0	-	24
T-Mike McCarty 2-yard rur	n; T-M	cCarty	6-yard ı	run; T-	Greg S	cales
32-yard fumble recovery re	eturn; `	T-Jim C	ampbel	7-yar	d pass	from
John Quillin; T-McCarty c	onver	sion ru	n; T-Mo	Carty	conve	ersion
run; HC-Clarence Fisher 7	0-yard	d pass	from Te	erry Pi	ckenp	augh;
HC-Fisher 94-yard kickoff	return	; HC-N	1ike Hig	gins 6	3-yarc	l run;
HC-Alan Hazelwood two-	point	convei	rsion pa	ass fro	om Pe	cken-
paugh; HC-Mark Duckwor	th PAT	; HC-D	uckworf	th 34-y	ard F	G. At-
tendance - 8,500.						

#### 1975

Class 1A						
Luldow	0	7	0	0	-	7
Heath	0	0	0	6	-	6
L-Jim Lokesak 4-yard run	(Lokesa	k kick);	H-Arde	ell Nano	:e 1	7-yard
pass from Terry Fletcher (k	cick faile	d). Att	endance	e - n/a		
Class 2A						
Scott County	0	0	0	22	-	22
Middlesboro	7	0	0	13	-	20
M-Jay Welch 1-yard run	(Welch	kick);	M-Billy	Hamb	lin	3-yard

#### M-Jay Welch 1-yard run (Welch kick); M-Billy Hamblin 3-yard run (Welch kick); SC-Carl Collins 42-yard pass from Tim Mitchell (Tom White kick); SC-Charles Jackson 51-yard lateral from Collins (Collins pass from Jackson); SC-Johnson 58-yard run (White kick); M-Joey Bowling 12-yard pass from Welch (pass failed). Attendance - n/a

Class 3A						
Highlands	0	7	0	14	-	21
Franklin-Simpson	0	0	0	0	-	0
H-Rick Pendery recovere	d blocked	l punt i	in end	zone (F	Ron Ma	alone
kick); H-Pendery 8-yard	pass fro	m Tom	Robe	rts (Ma	alone	kick);
H-Malone 48-yard pass	intercept	ion ret	urn (M	alone k	kick). A	tten-
dance - n/a						

Class 4A						
Paul Blazer	0	0	0	0	-	0
St. Xavier	0	7	7	6	-	20
STX-David King 22-yar	d pass fro	om Rio	k Buel	hner (F	Phil He	ettich
kick); STX-Jim Karbo 58-yard run (Hettich kick); STX-R. Buehner						
5-yard run (kick failed). Attendance - 11,500						

# THIS IS THE BIRTHPLACE OF TEAM

